Twenty-First Annual Report

of the

FLORIDA STATE RACING COMMISSION

to the

HONORABLE FULLER WARREN GOVERNOR OF FLORIDA


FOR THE FISCAL YEAR ENDING JUNE 30, 1952




D. C. JONES, Chairman G. WARREN SANCHEZ, Secretary CHARLES S. ISLER, JR., Member LAWRENCE ROGERS, Member CARL HANTON, Member

F351.76s W131


FLORIDA STATE LIERAPY













CHARLES S. ISLER, JR. Member Florida State Racing Commission



LAWRENCE ROGERS Member FLORIDA STATE RACING COMMISSION



Member FLORIDA STATE RACING COMMISSION

Twenty-First Annual Report

of the

FLORIDA STATE RACING COMMISSION


to the

HONORABLE FULLER WARREN GOVERNOR OF FLORIDA

FOR THE FISCAL YEAR ENDING JUNE 30, 1952



D. C. JONES, Chairman G. WARREN SANCHEZ, Secretary CHARLES S. ISLER, JR., Member LAWRENCE ROGERS, Member CARL HANTON, Member



Twenty - First Annual Report

to the

GOVERNOR OF FLORIDA

from

THE FLORIDA STATE RACING COMMISSION

JULY 1, 1951, THROUGH JUNE 30, 1952

July 1, 1952

His Excellency Fuller Warren Governor of Florida Tallahassee, Florida

Sir:

Pursuant to and in compliance with the requirement contained in Section 550.02, subsection 2, Florida Statutes, 1941, as amended, the Florida State Racing Commission submits this, its Twenty-first Annual Report for the period commencing July 1, 1951 to and including June 30, 1952.

Membership of the Commission from July 1, 1951, to June 30, 1952, consisted of the following named persons and the Congressional District from which they served:

| Carl Hanton, Fort Myers | First | District | |
|------------------------------------|--------|----------|--|
| G. Warren Sanchez, Live Oak | Second | District | |
| Charles S. Isler, Jr., Panama City | Third | District | |
| D. C. Jones, Naples | Fourth | District | |
| Lawrence Rogers, Kissimmee. | Fifth | District | |

During the above stated period of time D. C. Jones and G. Warren Sanchez served as Chairman and Secretary of the Commission, respectively, and Manuel M. Garcia, of Tampa, as Attorney for the Commission.

MEETINGS

During the period covered by this Annual Report formal meetings were held by the Commission on the following dates and at the following places:

| August 8, 1951 | Panama City |
|-------------------|-------------|
| August 9, 1951 | Tallahassee |
| October 13, 1951 | Miami |
| November 17, 1951 | Miami |
| December 21 1051 | Miami |
| January 11, 1952 | Miami |
| February 8, 1952 | Miami |
| April 18, 1952 | Miami |
| June 6, 1952 | Miami |

RACING DATES

Racing dates were granted the various operators of Dog Tracks, Jai Alai Fronton and Horse Tracks for the seasons beginning October 15, 1951, and ending September 17, 1952, as follows:

WINTER DATES

DOG TRACKS (in order of opening dates)

Orange Park Kennel Club, Inc., Orange Park 75 days—October 15, 1951 to November 17, 1951; Reopen April 12, 1952 to June 3, 1952

Biscayne Kennel Club, Inc., Miami

91 days-November 14, 1951 to January 5, 1952 (Closed December 25th); Reopen April 10, 1952 to June 2, 1952

Associated Outdoor Club, Inc., Tampa 91 days—November 15, 1951 to February 29, 1952 (Closed December 24th)

Broward County Kennel Club, Inc., Hollywood 91 days—December 25, 1951 to April 8, 1952

Jacksonville Kennel Club, Inc., Jacksonville 91 days—December 25, 1951 to April 8, 1952

West Flagler Kennel Club, Inc., Miami 91 days—December 26, 1951 to April 9, 1952

Sanford-Orlando Kennel Club, Inc., Longwood 91 days—December 26, 1951 to April 10, 1952 (Closed January 1st)

St. Petersburg Kennel Club, Inc., St. Petersburg 91 days—December 28, 1951 to April 12, 1952

Miami Beach Kennel Club, Inc., Miami Beach 91 days—January 1, 1952 to April 15, 1952

Palm Beach Kennel Club, Inc., West Palm Beach 91 days—January 2, 1952 to April 16, 1952

Sarasota Kennel Club, Inc., Sarasota 80 days—March 1, 1952 to June 2, 1952

JAI-ALAI FRONTON

Fronton Exhibition Company, Miami 101 days—December 15, 1951 to April 11, 1952

HORSE TRACKS

Gables Racing Association, Inc., Coral Gables 41 days-November 30, 1951 to January 16, 1952

Hialeah Race Course, Inc., Hialeah 40 days—January 17, 1952 to March 3, 1952

Sunshine Park Racing Association, Inc., Oldsmar 49 days—January 19, 1952 to March 15, 1952

Gulfstream Park Racing Association, Inc., Hollywood 41 days—March 4, 1952 to April 19, 1952

SUMMER DATES

DOG TRACKS

Pensacola Kennel Club, Inc., Pensacola 92 days—June 14, 1952 to September 27, 1952

Volusia County Kennel Club, Inc., Daytona Beach 91 days—June 4, 1952 to September 17, 1952

FLORIDA A NATIONAL RACING CENTER

Our State is today regarded as one of the nation's foremost racing centers. Since the advent of authorized pari-mutuel wagering on horse and dog races in this State in 1931, racing has grown and spread from a small speculative, four-month seasonal tourist attraction to a solidly established and profitable year-round industry, without losing its traditional color and thrilling attraction.

Racing in this State is no longer an incidental seasonal form of entertainment, but has become an integral part of our economy and today parimutuel wagering on races is authorized and conducted during practically the entire year. During the 1951-52 season your Commission had under its supervision the operations of 4 running horse tracks, 13 greyhound tracks and 1 jai-alai fronton. These 18 operators expended a total of 1,423 racing and playing days, exclusive, however, of the 17 additional days that the various operators expended in behalf and for the benefit of the State Scholarship Fund. These activities took place during the period from July 1, 1951 to June 30, 1952.

Besides being the State's fifth largest producer of public revenue, and a leading source of entertainment to the thousands of visitors it attracts, racing stimulates additional employment to many of our citizens and income and profits to local business in sales and service rendered to racing enthusiasts and many other persons who are directly and indirectly connected with this sport while residing in this State.

During the period covered by this report there was employed by the various operators 5,266 persons, of which 85% were citizens of Florida and who were paid a like percentage of a total payroll of \$5,793,876.20. In addition to the personnel directly employed by the operators, your Commission had under its jurisdiction 4,781 other persons who were connected with other activities of the sport, such as players, ball boys, owners, trainers, jockeys, grooms, etc. In all, your Commission had under its jurisdiction and supervision 10,047 persons who were issued occupational licenses.

It would be difficult to calculate the many other citizens that receive benefits through and employment in other business channels that are stimulated by racing activities.

During the 1951-52 season wagering in this State reached an all-time high of nearly a quarter of a billion dollars, from which the State and operators benefited and profited and of which amount approximately 85% was distributed to the general betting public as dividends or awards on winning pari-mutuel tickets.

A more detailed account appears from the data and statements hereafter included in this report relating to receipts and disbursements, attendance, pari-mutuel wagering, and taxes, together with other information relative to the officers and operations of each licensed operator.

ATTENDANCE AND WAGERING

Of the 1,423 racing and playing days granted to and expended by the 18 licensed operators during the 1951-52 season, 4 horse tracks operated 168 days, 13 dog tracks 1,155 days and the jai-alai fronton 100 days. The combined activities attracted a total paid attendance of 5,279,674 patrons, of which 1,551,669 attended horse races, 3,392,618 patronized dog tracks and 335,387 saw jai-alai games. There was an all-time high total wagering of \$248,728,380.00, of which there was wagered at the horse tracks \$140,133,513.00, at the dog tracks \$103,476,595.00, and at the fronton \$5,118,272.00.

A comparison with the preceding 1950-51 season, which resulted in a total paid attendance of 4,643,293 patrons, who wagered a total of \$204,385,597.00 during 1,378 racing and playing days, affirmatively discloses a substantial increase during the 1951-52 season in both wagering and attendance. The record reflects that an additional 636,381 persons attended racing activities during the 1951-52 season, or an increase of 13.7% in paid attendance over the previous season, and these additional patrons increased the wagering over the previous season in the amount of \$44,342,783.00, or a 21.7% increase in total wagering. It is significant to note that while there was a total general increase in both attendance and wagering, each individual operator also experienced a substantial increase in both attendance and wagering. Over the previous season wagering increased at horse tracks \$26,774,845.00, or 23.6%, and at dog tracks and jai-alai fronton \$17,567,938.00, or 19.3%, and attendance increased at horse tracks 212,184, or 15.8%, and at dog tracks and jai-alai fronton 424,197, or 12.8%.

The substantial increases in attendance and particularly in wagering demonstrate that racing is in a sound and healthy condition. These increases in wagering and attendance are directly accountable and attributed to your consistent and determined efforts in suppressing and stopping all forms of illegal gambling in this State and by the enactment into law during your administration of the "Anti-Bookie Bill" in the 1951 Legislature. These two forces have compelled many persons to personally frequent and attend race tracks in order to make their wagers, which, by necessity, brought about the increase in attendance and wagering.

REVENUE TO STATE

Income to the State from racing is primarily derived from the State's commission on the volume of pari-mutuel wagering, while income from admission depends on attendance at race tracks rather than volume of wagering. The State levies a tax of 5% on the volume of wagering on dog races and jai-alai games, and 8% on horse races, and collects a uniform admission tax of 10c per person or 15% of the established admission price, whichever is greater, as well as collecting other miscellaneous kindred taxes.

The total revenue derived by the State for the period covered by this report amounted to \$18,090,497.77, which amount represents a dollar increase of \$3,093,011.67, or 20.6% over the previous season. The various operators received as their total share from pari-mutuel wagering the sum of \$23,693,494.95, of which the horse tracks realized \$10,232,458.87 and the dog tracks and jai-alai fronton \$13,461,036.08. There was distributed to the betting public out of the total amount of \$248,728,380.00 wagered, the sum of \$207,697,550.35 as dividends on winning pari-mutuel tickets.

The 67 counties of this State each received, as their proportionate share, the sum of \$112,000.00, which amount represents an increase of \$19,500, or 21% more than received by each county during the previous season, and is greatly in excess of the \$33,000.00 guaranteed to each county by law.

The Old Age Assistance Fund also experienced an increase. Its share of income amounted to \$9,991,390.73, which amount is 21% or \$1,727,-060.96 more than was paid into the Old Age Assistance Fund during the previous season. Of the aggregate amount of over \$18,000,000.00 collected by your Commission during the current season from all racing activities, only 1.78% was expended by your Commission in connection with its year-round activities in controlling, directing and supervising the operations and activities of the various licensed operators. It is evident that revenue derived from racing compares most favorably with any other source of State revenue, particularly as the expense of collecting, supervising and policing is concerned.

COMMISSION LABORATORY

During the racing season covered by this report, the Commission's toxicology laboratory in Miami analyzed 5,500 samples of saliva and urine taken from horses and dogs competing at race tracks, as well as several other miscellaneous samples of liniments, muzzle scrapings, salt, vomitus, tonics, food, syringes, needles, etc., for the purpose of determining whether or not the animals competing at the race tracks may have been improperly stimulated or depressed prior to a race. The aforesaid samples are collected at the various licensed tracks by the Commission's agents under the supervision of the Commission's veterinarians and thereafter are submitted to Dr. Elsie S. Bellows, Ph.D., Chief Chemist of your Commission, for analysis, and the findings are reported to your Commission for appropriate action. Of the 5,550 samples analyzed by your Commission's toxicology laboratory, only two were found to be positive for stimulants. Each case was investigated and the person in charge of the animal given the opportunity to be heard before the Commission. After such procedure, the Commission, in each case, barred the guilty offender from all race tracks for life.

It is evident from the small number of samples found to contain stimulants, and the certainty of punishment to offenders, that this improper and unlawful method of affecting the results of races is practically nil in this State. This is due to the very careful supervision and policing of your Commission by its officials and employees charged with that responsibility.

In addition, your Commission's laboratory has analyzed 120 submitted samples of saliva and urine from horses competing at the race track in Havana, Cuba, for which your Commission charges and receives \$10.00 per specimen.

Dr. Elsie S. Bellows, your Commission's Chief Chemist, is a recognized authority and expert in this field of chemistry. On numerous occasions she has been called upon for assistance and advice by the State and Federal Narcotic agents, as well as the Federal Bureau of Investigation. Dr. Bellows was the first racing chemist in America to make a derivation of identification pattern for the new synthetic narcotic "dromoran," as well as assisting the State Director of Narcotics in giving proper definitions to heretofore unrecognized narcotics.

SCHOLARSHIP FUND

Chapter 25258, Laws 1945, known as the "Scholarship Fund," which, during your administration, was adopted by the Legislature at your instance and request, has proven to serve a most worthwhile cause. This law, which authorizes any race track in this State to operate an additional day of racing for the purpose of creating and providing State Scholarships from the profits derived therefrom, the race tracks consenting thereto and operating the additional day during the current season paid into the fund the generous total sum of \$239,147.74. These moneys are administered and supervised by the State Board of Control and have been made available to worthy students attending State institutions of higher learning. During the three seasons that this law has been in effect, the various licensed operators operating the additional day have made available to the State Board of Control for this worthy cause, the total sum of \$652,238.49.

LAW ENFORCEMENT

Your Commission has been vigilant in preventing and suppressing any activity within its jurisdiction that might be detrimental or not conducive to the best interests of racing. Each track is required to submit to your Commission a daily report showing the name and address of each person ejected from the track and the reason for such ejection. Under this procedure your Commission is kept abreast of illegal activities, if any, and advised of the efforts of each race track in properly policing their operations, which affords the Commission the opportunity to take prompt and appropriate action, if necessary.

All persons employed by race tracks, including State employees, are prohibited from making any wager, directly or indirectly, on the results of any race at such race track. This requirement avoids any opportunity for suspicion of irregularity by the general public.

To further preserve the integrity of the sport, your Commission will not permit any person who has purchased a Federal Gambling License to enter or remain within the enclosure of any race track in this State.

Pursuant to Chapter 26832, Acts of 1951, your Commission has inaugurated a system of identification of every person licensed by your Commission for employment by race tracks. Each person licensed by your Commission, as well as the officers and directors of each race track, are compelled to submit to your Commission, before being issued an occupational license, their photograph and fingerprints. The prints and photographs are submitted to the F.B.I. for a report as to such person's criminal background, if any. This service is rendered to the Commission by the F.B.I. without charge. Your Commission has installed new equipment to handle the processing and filing of such persons' photographs and fingerprints and it is expected that at least 10,000 persons will be processed, as hereinbefore stated, during the first year. Under this system certain undesirable persons will be eliminated from employment at race tracks or from participating in racing activities in this State and thus further prevent any contamination of this worthwhile sport and substantial revenue producer.

Your Commission, in dealing with offenders charged with committing acts detrimental to racing and not conducive to its best interests, have, in each instance, given hearings, when requested, and in each case punished according to the seriousness and aggravation of the offense, including suspensions and revocations of occupational licenses or barring persons for life from frequenting race tracks in this State.

By legal reciprocity your Commission's orders and rulings are honored by all other racing authorities in the United States, and we, in turn, respect our sister States' actions. Under this reciprocal agreement, a State racing authority's denial of privileges to a person in its State operates to deny such privilege to such person in any other State until the denial has been lifted or set aside by the original State racing authority.

PUBLIC RELATIONS

Your Commission has made every effort to develop warm and friendly relations with all persons connected, directly or indirectly, with racing, including the press, civic organizations, law enforcement agencies and the general public. We feel that the success of racing, reflected by this report, is due, in part, to the cooperative spirit demonstrated by your Commission and the persons with whom it worked.

The business of your Commission has been administered publicly and openly and no person has ever been denied the opportunity to express or voice their views or opinions on any matter or question before your Commission at any of its meetings and the records of your Commission have always been open and available, as provided by law. Although your Commission has strictly and rigidly supervised racing activities and the persons connected therewith in order to protect the interests of the public and the State, we have, nevertheless, been just and fair in all our actions.

Because we have demonstrated a sense of fairness and justice and a spirit of cooperation and friendly relations, your Commission was able to intercede in a dispute between a horse track and horse owners and trainers and thus prevented an apparent strike which would have stopped racing at said horse track and the State would have suffered a considerable loss of revenue, as experienced by a former administration when a strike resulted in closing down racing at a horse track over an identical dispute.

LITIGATION

In the case of Broward County Kennel Club, Inc., v. State Racing Commission, 55 So. (2d) 810, the authority of the Racing Commission to grant a permit to operate a jai-alai fronton in Broward County was upheld.

There is now pending in the Supreme Court of Florida the question of your Commission's authority to pass upon the qualifications of stockholders and employees of race tracks. Your Commission took action to compel certain persons to sever their financial interests in race tracks in this State and to prohibit them from being employed by said race tracks, which action of the Commission was held to be without authority by the lower court, from which order of the lower court your Commission has taken an appeal to the Supreme Court.

CONCLUSION

Your Commission, during its short time of service, has diligently strived to keep racing upon a high plane so that it will always merit the confidence of the public, and we pledge to you and the people of Florida our continued loyalty and best efforts.


As heretofore, and in detail hereafter, shown, no other form of taxation in this State results in such substantial revenue to the State, with so little imposition on its citizens, as racing. Besides being a substantial revenue producer, it has played a great part in bringing to our State many visitors, including those who make a livelihood from the sport, in addition to stimulating other businesses by the influx of people it draws. Many persons who would not have come to this State, except for the attraction of racing, have made Florida their permanent residence. For these reasons, racing should be fostered and encouraged in every way legitimately practicable.

We would like to take this opportunity of expressing our sincere and genuine appreciation to those persons employed by your Commission to carry out its mandates and functions. It is largely due to their loyalty and diligence that this State has experienced a banner year. Particularly are we grateful to Mr. Robert Kelly, our able and conscientious supervisor of racing for over a decade; Mrs. Inez Martin, our office secretary, who has been so patient and who has served this and other Commissions capably and efficiently for several years; Mr. Irving Harrington, our office auditor, with the Commission since 1943 and who has handled all receipts and disbursements in a very capable and efficient manner; Mrs. Myrtis Turner, license clerk and stenographer, who has been with the Commission since 1937 with an interim of three and one-half years with the Federal government during the war; Mrs. Jessie Flegal, payroll clerk and stenographer, who has been with the Commission for the past three years and Mrs. Martha Martin, stenographer, with the Commission for the past season. We also wish to commend Dr. Elsie Bellows, Ph.D., Chief Chemist in charge of the Commission laboratory, Dr. E. D. Clawson, Chief Veterinarian, and Charles Nelson and F. G. Wilson, Stewards at the horse tracks, who have each merited the confidence and exhibited the ability and qualifications required by their respective positions.

We sincerely trust that in the future the same spirit of cooperation and high standards of racing will continue as they have during the period covered by this report. We wish to express to you, as Governor, our deep appreciation for the confidence and trust reposed in us in the administration of racing in our State.

Respectfully,

D. C. JONES, Chairman G. WARREN SANCHEZ, Secretary CARL HANTON, Member CHARLES S. ISLER, JR., Member LAWRENCE ROGERS, Member



STATEMENT

RECEIPTS AND DISBURSEMENTS

JULY 1, 1951 TO JUNE 30, 1952, INCLUSIVE

RECEIPTS

| Admission Tax: | |
|--|------------|
| Dog Tracks\$ | 342,570.86 |
| Jai-Alai Fronton | 33,538.70 |
| Horse Tracks | 317,103.43 |
| and the second | |

TOTAL _____

693,212.99

Commission on Pari-Mutuel Sales:


| Dog Tracks 3%\$3,039,547.65 | and contain |
|--|---------------------------|
| Dog Tracks Flat Rate instead of 3% 26,700.00 | |
| | |
| Dog Tracks Flat Rate instead of 2% 17,800.00 | |
| Dog Tracks Breakage 350,994.98 | |
| Jai-Alai Fronton 3% 153,548.16 | |
| Jai-Alai Fronton 2% 102,365.44 | |
| Jai-Alai Breakage 15,246.59 | |
| Horse Tracks 3% 3,973,338.03 | |
| Horse Tracks Flat Rate instead of 3% 144,000.00 | |
| Horse Tracks 5% | |
| Horse Tracks Flat Rate instead of 5% 48,000.00 | |
| Horse Tracks Breakage 817,198.70 | Course and and the second |
| TOTAL | \$17,337,334.70 |
| TOTAL Admission Tax and Commission | \$18,030,547.69 |
| Occupational Licenses\$ 49,545.00 | ent such as |
| Greyhound Registrations 5,400.00 | |
| Assumed Name Registrations 2,300.00 | |
| Color Registrations 1,256.00 | |
| Miscellaneous Receipts 1,449.08 | |
| TOTAL | \$ 59,950.08 |
| TOTAL Receipts for Current Season | \$18,090,497.77 |
| Balance on Hand July 1, 1951, as follows: | at respect |
| State Racing Commission Account Remittances in transit as of June 30, | \$ 38,848.90 |
| Remittances in transit as of June 30, 1951 | 39,219.49 |
| TOTAL Available and to be Accounted for | \$18,168,566.16 |


DISBURSEMENTS

JULY 1, 1951 TO JUNE 30, 1952

| Commissioners | 12 000 00 | | |
|---|-----------------------|----|--|
| Commission Attorney | 13,800.00 3,000.00 | | |
| Environte | | \$ | 16,800.00 |
| General Office | | | |
| Special Auditor | 750.00 | | |
| Laboratory | 17,317.00 | | |
| | | \$ | 49,870.75 |
| Track Supervision: | | | |
| Dog Racing Associations | 149,118.50 | | |
| Jai-Alai Fronton | 8,961.00 | | |
| Horse Racing Associations | 58,796.03 | | |
| - | | \$ | 216,875.53 |
| TOTAL SALARIES | | - | 283,546.28 |
| | | * | 203,7 10.20 |
| Traveling Expenses: | | | |
| Commissioners | | | |
| Commission Attorney | | | |
| Special Auditor | 276.46 | | |
| Employees | 2,895.63 | | |
| | | \$ | 13,126.89 |
| Miscellaneous Disbursements: | | | |
| Association Dues | 400.00 | | |
| Bond Premiums | 384.14 | | |
| Books and Subscriptions | 48.00 | | |
| Freight, Express and Drayage | 545.24 | | |
| Incidental Expense | 186.13 | | |
| Insurance | 1,039.50 | | |
| Judge's Fees, Occupational Licenses | 2,463.75 | | |
| Laboratory Supplies | 3,342.76 | | |
| Laboratory Supplies Laboratory Equipment | 1,800.50 | | |
| Legal Hearing, Court Reporting, Etc. | 547.50 | | |
| Office Furniture and Equipment | 480.57 | | |
| Postage | 1,404.99 | | |
| Rental-Miami Office | 3,478.00 | | |
| Rental-Laboratory | 1,100.00 | | |
| Rental of Equipment | 73.00 | | |
| Repairs to Furniture and Equipment | 172.75 | | |
| Repairs to Laboratory Equipment | 426.90 | | |
| Stationery, Printing and Office | | | |
| Supplies | 2,613.27 | | |
| Telephone | 5,680.92 | | |
| Telegraph | 313.85 | | |
| | | | and the second sec |

| TOTAL Disbursed by Commission | \$ 323,174.94 |
|---|-----------------|
| Disbursed to Counties To State General Fund, Chapter 20890, Acts of 1941 To General Revenue, Acts of 1949 | 190,781.10 |
| GRAND TOTAL DISBURSEMENTS | \$18,009,346.77 |
| Balance on Hand, State Racing Commission Account (June 30, 1952) | . 98,779.73 |
| Remittance in Transit from Dog Tracks (June 30, 1952) | 60,439.66 |
| TOTAL ACCOUNTED FOR | \$18,168,566.16 |





ASSOCIATED OUT-DOOR CLUBS, INC.

Tampa, Florida

Officers

WM. H. JOHNSTON, President and General Manager 1090 Arbor Lane Jacksonville, Florida

CARL M. IBOLD, Vice-President 14 Ladoga Avenue Davis Island, Tampa, Florida HARRY J. HATER, Treasurer c/o Aluminum Industries, Inc. Cincinnati, Ohio R. J. HART, Secretary 617 University Drive Coral Gables, Florida

Directors

L. D. AULT HARRY J. HATER WM. H. JOHNSTON R. J. HART WALTER IBOLD E. A. ROULEAU CARL M. IBOLD

ASSOCIATED OUTDOOR CLUBS, INC.

90 Racing Days-November 15, 1951 to February 29, 1952, Incl.-99 Performances

| Pari-Mutuel Handle | 73,161.31 | Total Attendance Average Performance Attendance | |
|---|--|--|--|
| STATE REVENUE | 3/20 | TRACK REVENUE FRO | OM P-M HANDLE |
| 3% of P-M Handle 2% of P-M Handle 50% of Breaks | 144,859.40 23,120.69 | 12% of P-M Handle | |
| Admission Tax | 20,156.90 | | \$ 892,276.71 |
| fores C. Kenners, Plan | \$ 405,426.09 | What provide the | and a second sec |
| Occupational Licenses Assumed Names | 1,536.00 30.00 | Distributed to Public (82.36%) - Percentage of Daily Double to To | otal Pool 9.82% |
| Total State Revenue | \$ 406,992.09 | Percentage of Quiniela to Total I Percentage of Breaks to Total Poo | |
| Pool Classification | Amount Wagered | \$5.00 Wagers Number Amount | \$2.00 Wagers Number Amount |
| Daily Double | 4,490,714.00 929,479.00 589,064.00 | 64,255 \$ 321,275.00 27,390 136,950.00 17,987 89,935.00 | 355,780\$ 711,560.002,245,3574,490,714.00304,102608,204.00226,057452,114.00216,109432,218.00 |
| | \$ 7,242,970.00 | 109,632 \$ 548,160.00 | 3,347,405 \$6,694,810.00 |

The Attendance of 1,486 and Pari-Mutuel Handle of \$57,186.00 for Scholarship Fund Day, Jan. 29, 1952, not included in above.

19

BISCAYNE KENNEL CLUB, INC. First National Bank Building Miami, Florida

Officers

T. R. KNIGHT, President and Treasurer El Comodoro Hotel Miami, Florida

JOHN C. KNIGHT, Vice-President 2467 S. W. Fifth Street Miami, Florida JAS. C. KNIGHT, Secretary El Comodoro Hotel Miami, Florida

Directors

T. R. KNIGHT

JOHN C. KNIGHT J. H. ADAMS THOS. C. GRAY

BISCAYNE KENNEL CLUB, INC.

45 Racing Days-November 14, 1951 to January 5, 1952, Incl.-45 Performances

| Pari-Mutuel Handle Average Performance Average Wager per Capita STATE REVENUE | 161,928.00 | Total Attendance | |
|--|------------------------------|--|--|
| 3% of P-M Handle | 145,736.04 | 12% of P-M Handle 50% of Breaks | |
| Occupational Licenses Assumed Names Total State Revenue | | Distributed to Public (82.22%) Percentage of Daily Double to Percentage of Quiniela to Tota Percentage of Breaks to Total 1 | I Pool 58.74% |
| Pool Classification | Amount Wagered | \$5.00 Wagers Number Amount | \$2.00 Wagers Number Amount |
| Daily Double Quiniela Straight Place Show | 4,280,274.00 1,384,708.00 | 133,172\$ 665,860.0047,100235,500.0037,828189,140.00 | 157,913\$ 315,826.002,140,1374,280,274.00359,424718,848.00222,893445,786.00217,784435,568.00 |
| FOTAL | \$ 7,286,802.00 | 218,100 \$1,090,500.00 | 3,098,151 \$6,196,302.00 |

21

BISCAYNE KENNEL CLUB, INC.


45 Racing Days-April 10, 1952 to June 2, 1952, Incl.-45 Performances

1011

N

| Pari-Mutuel Handle Average Performance | 175,287.02 | Total Attendance | |
|---|-------------------|---|--|
| Average Wager per Capita STATE REVENUE | 32.47 | TRACK REVENUE | FROM P-M HANDLE |
| 3% of P-M Handle | 236,637.48 | | |
| 50% of Breaks Admission Tax | | | \$ 972,302.78 |
| A started Marcara | \$ 444,441.02 | |)\$ 6,495,464.30 |
| Occupational Licenses | | Percentage of Daily Double to | |
| | \$ 444,513.02 | Percentage of Quiniela to Tota Percentage of Breaks to Total | |
| Pool Classification | Amount Wagered | \$5.00 Wagers Number Amount | \$2.00 Wagers Number Amount |
| Daily Double | | Territ Restrict | 180,876 \$ 361,752.00 2,572,285 5,144,570.00 |
| Straight | 1,168,886.00 | 102,476 \$ 512,380.00 | 328,253 656,506.00 |
| Place | 622,499.00 | 34,761 173,805.00 | 224,347 448,694.00 |
| Show | . 590,209.00 | 25,899 129,495.00 | 230,357 460,714.00 |
| TOTAL | \$ 7,887,916.00 | 163,136 \$ 815,680.00 | 3,536,118 \$7,072,236.00 |

The Attendance of 4,691 and Pari-Mutuel Handle of \$154,533.00 for Scholarship Fund Day, May 21, 1952, not included in above.



BROWARD COUNTY KENNEL CLUB, INC.

Hollywood; Florida

Officers

WILLIAM J. SYMS, SR., President 1407 Harrison Street Hollywood, Florida

WM. J. SYMS, JR., Vice-President 1407 Harrison Street Hollywood, Florida

E. O. MCCURRY

J. E. GALLAGHER, Treasurer 1401 Madison Street Hollywood, Fla. E. O. McCURRY, Secretary 1857 Jefferson Street Hollywood, Florida

Directors

William J. Syms, Sr. J. E. Gallagher C. H. Landefeld, Jr.

WILLIAM J. SYMS, JR.

BROWARD COUNTY KENNEL CLUB, INC.

90 Racing Days-December 25, 1951 to April 8, 1952, Incl.-90 Performances

| Pari-Mutuel Handle . Average Performance Average Wager per (| | | 37,330.00 32,637.03 28.29 | | ance ormance Attendance | | | 421,912 4,688 |
|--|-------------------|-----------------|-------------------------------------|-----------------|---|-----------------|------|------------------|
| | STATE REVENUE | | | T | RACK REVENUE FR | OM P-M HAN | DLI | E |
| 3% of P-M Handle 2% of P-M Handle 50% of Breaks | | \$ 3 | 58,119.90 38,746.60 41,619.90 | | Handle | | | 41,619.50 |
| Admission Tax | | | 42,191.20 | | | | \$ 1 | 1,474,099.10 |
| | | \$ 6 | 80,677.60 | | | in (and in | | |
| Occupational Licenses Assumed Names | | | 1,826.75 40.00 | Percentage of | Public (82.30%). Daily Double to T | otal Pool | | 5.27% |
| Total State Revenue | | \$ 6 | 82,544.35 | | Quiniela to Total Breaks to Total Po | | | 61.71% 0.70% |
| Pool Classification | Amount Wagered | \$5.0 Number | 00 Wagers Amount | \$2.0 Number | 00 Wagers Amount | \$1.0 Number | 0 | Wagers Amount |
| Daily Double\$ | 629,596.00 | | ola | 314,798 | \$ 629,596.00 | | | |
| Quiniela | 7,366,276.00 | | | 3,683,138 | 7,366,276.00 | | | |
| Straight | 2,032,770.00 | 186,614 | \$ 933,070.00 | 405,246 | 810,492.00 | 289,208 | \$ | 289,208.00 |
| | 1,035,063.00 | 70,421 | 352,105.00 | 196,875 | 393,750.00 | 289,208 | | 289,208.00 |
| Place | ~,057,005.00 | | 000 505 00 | 190,941 | 381,882.00 | 289,208 | | 289,208.00 |
| | 873,625.00 | 40,507 | 202,535.00 | 170,741 | 301,002.00 | 209,200 | | |

25

JACKSONVILLE KENNEL CLUB, INC.

Jacksonville; Florida

Officers

WM. H. JOHNSTON, President 1090 Arbor Lane Jacksonville, Florida

JAMES J. PATTON, Vice-President 1836 Naldo Street Jacksonville, Florida R. J. HART, SR., Secretary and Treasurer 617 University Drive Coral Gables, Florida

Directors

WM. H. JOHNSTON

J. R. JOHNSTON JAMES PATTON

4

R. J. HART, SR. John A. Rush

JACKSONVILLE KENNEL CLUB, INC.

90 Racing Days-December 25, 1951 to April 8, 1952, Incl.-92 Performances

| Pari-Mutuel Handle Average Performance Average Wager per Capita | 47,222.39 | Total Attendance Average Performance Attendar | nce 1,307 |
|---|--|---|--|
| STATE REVENUE 3% of P-M Handle | 86,889.20 | TRACK REVENUE I 12% of P-M Handle | |
| Occupational Licenses | | Distributed to Public (82.389 Percentage of Daily Double to Percentage of Quiniela to Tota Percentage of Breaks to Total I | l Pool |
| Pool Classification | Amount Wagered | \$5.00 Wagers Number Amount | \$2.00 Wagers Number Amount |
| Daily Double Quiniela Straight Place Show | 2,589,646.00 613,951.00 334,050.00 265,835.00 | 41,821 \$ 209,105.00 15,874 79,370.00 7,693 38,465.00 | 270,489 \$ 540,978.00 1,294,823 2,589,646.00 202,423 404,846.00 127,340 254,680.00 113,685 227,370.00 |
| TOTAL | \$ 4,344,460.00 | 65,388 \$ 326,940.00 | 2,008,760 \$4,017,520.00 |

27

The Attendance of 792 and Pari-Mutuel Handle of \$32,460.00 for Scholarship Fund Day, Feb. 26, 1952, not included in above.

MIAMI BEACH KENNEL CLUB, INC.

Miami Beach, Florida

Officers

WM. H. JOHNSTON, President 1090 Arbor Lane Jacksonville, Florida

JAMES PATTON, Vice-President P. O. Box 1895 Jacksonville, Florida

J. R. JOHNSTON

J. R. JOHNSTON, Secretary-Treasurer Columbia Drive Tulsa, Oklahoma

Directors

Wm. H. Johnston James Patton Carl T. Hoffman

WILLIAM E. GARDNER

MIAMI BEACH KENNEL CLUB, INC.

90 Racing Days-January 1, 1952 to April 15, 1952, Incl.-90 Performances

| Pari-Mutuel Handle Average Performance Average Wager per Capita | 132,975.77 | Total Attendance Average Performance Attende | | |
|---|-------------------|---|--|--|
| STATE REVENUE | | TRACK REVENUE | FROM P-M HANDLE | |
| 3% of P-M Handle | 239,356.38 | 12% of P-M Handle 50% of Breaks | \$ 1,436,138.28 34,481.05 | |
| 50% of Breaks | | | \$ 1,470,619.33 | |
| The second second second second | \$ 672,621.97 | | 6)\$ 9,864,327.30 | |
| Occupational Licenses | 1,794.00 | Percentage of Daily Double t | | |
| Total State Revenue | \$ 674,415.97 | .\$ 674,415.97 Percentage of Quiniela to Total Pool Percentage of Breaks to Total Pool | | |
| Pool Classification | Amount Wagered | \$5.00 Wagers Number Amount | \$2.00 Wagers Number Amount | |
| Daily Double | | 141 | 271,837 \$ 543,674.00 | |
| Quiniela | | 175,811 \$ 879,055.00 | 3,971,204 7,942,408.00 468,504 937,008.00 | |
| Place | | 65,913 329,565.00 | 294,999 589,998.00 | |
| Show | 746,111.00 | 42,443 212,215.00 | 266,948 533,896.00 | |
| TOTAL | \$11,967,819.00 | 284,167 \$1,420,835.00 | 5,273,492 \$10,546,984.00 | |

29

The Attendance of 2,971 and Pari-Mutuel Handle of \$95,467.00 for Scholarship Fund Day, April 8, 1952, not included in above.

ORANGE PARK KENNEL CLUB, INC.

Orange Park, Florida

Officers

WM. H. JOHNSTON, President 1090 Arbor Lane Jacksonville, Florida

> JOHN R. JOHNSTON, Secretary 2830 South Columbia Place Tulsa, Oklahoma

JOHN A. RUSH, Vice-President 2503 River Road Jacksonville, Florida

JAMES J. PATTON, Treasurer 1836 Naldo Street Jacksonville, Florida

R. J. HART, SR., Assistant Secretary 617 University Drive Coral Gables, Florida

Directors

J. R. JOHNSTON JAMES J. PATTON WM. H. JOHNSTON JOHN A. RUSH

WM. JOE SEARS, JR. R. J. HART, SR.

ORANGE PARK KENNEL CLUB, INC.

29 Racing Days-October 15, 1951 to November 17, 1951, Incl.-29 Performances

| Pari-Mutuel Handle Average Performance Average Wager per Capita | 39,667.34 | Total Attendance Average Performance Attendance | |
|---|--|--|--|
| STATE REVENUE 3% of P-M Handle 2% of P-M Handle | \$ 34,510.59 23,007.06 | TRACK REVENUE FR 12% of P-M Handle | \$ 138,042.36 |
| 50% of BreaksAdmission Tax | | July of Dicass | \$ 141,579.17 |
| Occupational Licenses Assumed Names Total State Revenue | \$ 64,310.13 720.00 10.00 \$ 65,040.13 | Distributed to Public (82.39%) Percentage of Daily Double to T Percentage of Quiniela to Total Percentage of Breaks to Total Po | 'otal Pool 11.43% Pool 58.73% |
| Pool Classification | Amount Wagered | \$5.00 Wagers Number Amount | \$2.00 Wagers Number Amount |
| Daily Double Quiniela Straight Place Show | 131,526.00 675,600.00 167,182.00 93,654.00 82,391.00 | 9,244 \$ 46,220.00 3,302 16,510.00 1,491 7,455.00 | 65,763\$ 131,526.00337,800675,600.0060,481120,962.0038,57277,144.0037,46874,936.00 |
| TOTAL | \$ 1,150,353.00 | 14,037 \$ 70,185.00 | 540,084 \$1,080,168.00 |

31


The Attendance of 849 and Pari-Mutuel Handle of \$36,442.00 for Scholarship Fund Day, Nov. 7, 1951, not included in above.

ORANGE PARK KENNEL CLUB, INC.

45 Racing Days-April 12, 1952 to June 3, 1952, Incl.-46 Performances

| Pari-Mutuel Handle Average Performance Average Wager per Capita STATE REVENUE | | Total Attendance Average Performance Attendance TRACK REVENUE FROM | 919 |
|--|----------------------------|--|---|
| 3% of P-M Handle | 33,521.80 4,864.24 | 12% of P-M Handle | \$ 201,130.80 4,863.96 \$ 205,994.76 |
| Occupational Licenses | | Distributed to Public (82.42%) Percentage of Daily Double to To Percentage of Quiniela to Total Po Percentage of Breaks to Total Pool | tal Pool 12.34% ool 62.53% |
| Pool Classification | Amount Wagered | \$5.00 Wagers Number Amount | \$2.00 Wagers Number Amount |
| Daily Double Quiniela Straight Place | 1,048,058.00 204,569.00 | 9,823 \$ 49,115.00 4,162 20,810.00 1,585 7,925.00 | 103,396\$ 206,792.00524,0291,048,058.0077,727155,454.0048,00596,010.0045,96391,926.00 |
| TOTAL | \$ 1,676,090.00 | 15,570 \$ 77,850.00 | 799,120 \$1,598,240.00 |

OF FRITE MARK CELERIC CITY DAT



PALM BEACH KENNEL CLUB, INC.

West Palm Beach, Florida

Officers

BERLIN GRIFFIN, President and Treasurer 357 Sea Breeze Palm Beach, Florida

J. STOCKTON BRYAN, JR., Vice-President 326 Palmetto West Palm Beach, Florida W. J. SINOT, Secretary 712 Palmetto West Palm Beach, Florida

Directors

Erwin D. Latimer W. J. Sinot BERLIN GRIFFIN ARTHUR PIERSON, JR.

| | E | EXHIBIT "C" | |
|---------|-------|-------------|------------|
| FLORIDA | STATE | RACING | COMMISSION |
| C | OMPAR | ATIVE | DATA |

PREVIOUS YEAR 1959-1960 SEASON

| | | | uu | MIARAIIVE DAI | | | | | | | | | | 0.2.1300 | SEASU | 11 | | | | 1 |
|-------------------|--|---|-----------------------|--|-----------------------|---------------------------|-----------------------|----------------------|--|--------|---|---------------------------------------|---------------|---------------------------------|------------------------|--|--|-------------------|---|--|
| Fronton Breaks | Total Track Bevenue From P/M Handle | Distributed to Public From P/M Handle | No. Racing Days | SOURCES OF BACING BEVENUE | No. Racing Days | Paid Attendance | Pari-Mutuel Handle | Tax on Attendance | Net Commission & Sliding Scale on P/M Handle 3/17 | A f | t Commission Sliding Scale P/M Handle 2/17 | 2/17 of Net Comm. on P/M Handle | Breaks 25% | Breaks 75& | TOTAL State Revenue | Track Allowance Up to \$170 Per Bace | Net Track Comm. & Sliding Scale 10/17 | Fronton Breaks | Total Track Revenue From P/M Handle | Distributed to Public From P/M Handle |
| | | | G | REYHOUND RACING ASSOCIATIONS | | | | | | | | | | | | | | | 1 | |
| | \$ 984,002.70 | \$ 7,489,734.66 | 77 | SUMMER SEASON Daytona Beach Kennel Club, Inc | 80 | 264,837 | \$ 11,683,873.00 | \$ 77 740 37 | \$ 309,206.19 | | 206,137.46 | \$ 206,137.46 | \$ 16,686.81 | \$ 50,062.47 | \$ 815,479.71 | \$ 234,090.00 | \$ 1,030,687.30 | | \$ 1,264,777.30 | \$ 9,630,865.3 |
| 1.5 | 541,147.80 | 3,803,839.81 | 91 | | | and the loss of states of | 4,712,702.00 | 12,579.26 | 104,961.06 | | 69,974.04 | 69,974.04 | 7,008.02 | 21,025.70 | 285,522.12 | 206,380.00 | 349,870.20 | | 556,250.20 | 3,883,508.9 |
| | 338,956.08 | 2,073,773.34 | 79 | | | 57,460 | 2,408,024.00 | 5,796.87 | 32,666.85 | | 21,777.90 | 16,517.90 | 3,856.11 | 11,569.68 | 92,185.31 | 71,592.61 | 266,808.82 | | 338,401.43 | 1,983.234.1 |
| 10-0 | 336,971.81 | 1,978,258.38 | | Washington County Kennel Club, Inc | | 75,258 | 2,536,322.00 | 7,525.80 | 31,089.21 | | 20,726.14 | 14,826.14 | 4,109.86 | 12,331.47 | 90,608.62 | 64,898.69 | 299,634.56 | | 364,533.25 | 2,088,705.93 |
| | | \$ 15,345,606.19 | 338 | TOTAL SUMMER SEASON | 386 | 518,310 | \$ 21,340,921.00 | \$ 53,151.25 | \$ 477,923.31 | \$ | 318,615.54 | \$ 307,455.54 | \$ 31,660.80 | \$ 94,989.32 | \$ 1,283,795.76 | \$ 576,961.30 | \$ 1,947,000.88 | | \$ 2,523,962.18 | \$ 17,586,314.31 |
| | | | | WINTER SEASON | | | | | | | | | | | | 10.00 | | | | a manada |
| 1 | \$ 1,083,257.60 | \$ 8,309,809.31 | 90 | Associated Outdoor Clubs, Inc | 90 | 206,473 | \$ 9,763,258.00 | | \$ 260,107.74 | | | \$ 173,405.16 | | \$ 36,714.32 | \$ 676,897.47 | A CONTRACTOR OF A CONTRACT | \$ 867,025.80 | | \$ 1,052,835.80 | \$ 8,054,552.27 |
| 100 | 2,036,798.20 | 16,251,345.27 | 90 | Biscayne Kennel Club, Inc | . 90 | 504,817 | 21,974,611.00 | 52,977.48 | 631,278.33 | 4 | 420,852.22 | 420,852.22 | 35,592.50 | 106,778.97 | 1,668,331.72 | 158,440.00 | 2,104,261.10 | | 2,262,701.10 | 18,096,555.66 |
| | 341,026.36 | 1,970,489.70 | 90 | Bonita-Ft. Myers Corporation | 90 | 67,749 | 2,007,008.00 | 6,868.93 | 19,225.17 | | 12,816.78 | 7,456.78 | 3,342.77 | 10,029.94 | 59,740.37 | 60,581.37 | 241,111.26 | | 301,692.63 | 1,652,443.93 |
| 1.1 | 891,090.20 | 7,106,973.50 | 40 | Broward County Kennel Club, Inc | 90 | 413,825 | 15,920,071.00 | 44,846.22 | 449,642.13 | 2 | 299,761.42 | 299,761.42 | 23,588.58 | 70,767.09 | 1,188,366.86 | 158,440.00 | 1,498,807,10 | | 1,657,247.10 | 13,119,303.26 |
| | 547,137.20 | 3,944,520.91 | 90 | Jacksonville Kennel Club, Inc | 90 | 103,630 | 4,830,133.00 | 10,363.00 | 115,743.99 | | 77,162.66 | 77,162.66 | 6,215.48 | 18,648.13 | 305,295.92 | 165,240.00 | 385,813.30 | | 551,053.30 | 3,984,146.78 |
| 1 | 176,508.47 | 920,150.71 | 89 | Key West Kennel Club, Inc | 85 | 38,956 | 1,191,976.00 | 3,895.60 | 8,062.08 | | 5,374.72 | 314.72 | 2,049.43 | 6,149.47 | 25,846.02 | 1,870.00 | 187,014.40 | | 188,884.40 | 981,141.18 |
| 2 | 2,433,298.80 | 19,218,470.08 | 140 | | | 170,415 | 7,034,549.00 | 18,800.52 | 198,556.47 | 1 1 | 132,370.98 | 132,370.98 | 8,542.85 | 25,629.22 | 516,271.02 | 70,720.00 | 661,854.90 | 1.12 | 732,574.90 | 5,804,503.60 |
| 10.0 | 496,043.28 | 3,513,506.23 | 91 | Orange Park Kennel Club, Inc | . 89 | 90,018 | 4,468,862.00 | 9,001.80 | 105,505.86 | | 70,337.24 | 70,337.24 | 5,637.96 | 16,915.33 | 277,735.43 | 161,840.00 | 351,686.20 | | 513,526.20 | 3,686,602.17 |
| | 911,304.90 | 6,976,200.40 | 90 | Palm Beach Kennel Club, Inc | 90 | 176,875 | 8,362,121.00 | 17,914.93 | 222,873.63 | | 148,582.42 | 148,582.42 | 12,055.24 | 36,167.07 | 586,175.71 | 158,610.00 | 742,912.10 | | 901,522.10 | 6,892,338.12 |
| | 928,360.70 | 6,849,657.79 | 90 | Sanford-Orlando Kennel Club, Inc | 90 | 168,810 | 7,924,768.00 | 17,874.31 | 196,583.04 | | 131,055.36 | 131,055.36 | 11,802.37 | 35,409.20 | 523,779.64 | 233,240.00 | 655,276.80 | | 888,516.80 | 6,530,345.87 |
| - | 882,856.70 | 6,474,614.22 | 90 | Sarasota Kennel Club, Inc | 90 | 141,559 | 6,745,394.00 | 14,584.40 | 162,878.10 | | 108,585.40 | 108,525.40 | 9,999.20 | 29,999.35 | 434,571.85 | 221,340.00 | 545,388.08 | | 766,728.08 | 5,558,678.47 |
| | 1,600,067.50 | 12,431,376.87 | 90 | St. Petersburg Kennel Club, Inc | 90 | 424,019 | 15,324,640.00 | 43,518.42 | 422,929.20 | | 281,952.80 | 281,952.80 | 21,709.88 | 65,131.56 | 1,117,194.66 | 208,590.00 | 1,409,764.00 | | 1,618,354.00 | 12,632,609.76 |
| - | 2,271,709.40 | 18,182,670.96 | 90 | West Flagler Kennel Club, Inc | 90 | 524,832 | 22,549,082.00 | 54,806.84 | 648,392.46 | 4 | 432,261.64 | 432,261.64 | 32,513.16 | 97,540.36 | 1,697,776.10 | 159,120.00 | 2,161,308.20 | | 2,320,428.20 | 18,585,684.54 |
| | \$14,599,459.31 | \$112,149,785.95 | 1170 | TOTAL WINTER SEASON | 1,114 | 3,031,978 | \$128,096,473.00 | \$316,479.99 | \$3,441,778.20 | \$ 2,2 | 294,518.80 | \$2,284,038.80 | \$185,286.97 | \$ 555,880.01 | \$ 9,077,982.77 | \$1,943,841.37 | \$11,812,223.24 | 1.1.1.2 | \$13,756,064.61 | \$105,578,905.61 |
| | | | 1.500 | TOTAL GREYHOUND TRACKS | | | | | | | | | | * (*** *** *** | | | | | ALC 200 02C 20 | F122 1/5 210 0 |
| - | \$16,800,537.70 | \$127,495,392.14 | 1508 | Summer and Winter Seasons | 1,500 | 3,550,288 | \$149,437,394.00 | \$369,631.24 | \$3,919,701.51 | \$ 2,0 | 613,134.34 | \$2,591,494.34 | \$216,947.77 | \$ 050,809.33 | \$10,361,778.55 | \$2,520,802.67 | \$13,/39,224.12 | , E | \$10,280,020.79 | \$123,165,219.92 |
| DID | NOT OPE | RATE - | | HARNESS RACING ASSOCIATIONS Ponce de Leon Trotting Assn., Inc | 26 | 15,185 | \$ 586.901.00 | \$ 2,055.04 | \$ 6.800.97 | s | 4,533.98 | \$ 2,753.98 | \$ 1,455.20 | \$ 4,366.07 | \$ 21.965.24 | \$ 10,647.78 | \$ 75,036.46 | | \$ 85.684.24 | \$ 481,306.56 |
| 50% | | - | | IAI-ALAI FRONTONS | | .,,, | • | * 4,077.01 | 3% Comm. | + | 2% Comm. | • -, | • -1000-0 | 50% | | | 12% | 50% | | |
| 427.00 | \$ 1,222,469.80 | \$ 8,291,107.66 | 100 | | 100 | 344.099 | \$ 10,209,984.00 | \$ 47 700 37 | \$ 306,299.52 | | 204,199.68 | | | \$ 18,800.30 | 571,589.82 | | \$ 1,225,198.08 | \$18,794.91 | \$ 1,243,992.99 | \$ 8,436,691.51 |
| 695.80 | 372,878.20 | 2,522,042,37 | 100 | The Fronton, Inc | 100 | 140,301 | 3,098,061.00 | 14,030.10 | 92,941.83 | | 61,961.22 | | | 6,981.81 | 175,914.96 | | 371,767.32 | 6,962.81 | 378,730.13 | 2,557,446.01 |
| 050.93 | 444,682.57 | 3,003,933.10 | 100 | | 100 | 168,354 | 3,811,493.00 | 18,398.80 | 114,344.79 | | 76,229.86 | | | 8,559.67 | 217,533.12 | | 457,379.16 | 8,557.96 | 465,937.12 | 3,146,421.56 |
| 116.27 | 1,074,274.75 | 7,251,027.38 | 100 | Monro Operating Co | 100 | 353,938 | 8,547,504.00 | 52,719.97 | 256,425.12 | | 170,950.08 | | | 17,603.72 | 497,698.89 | | 1,025,700.48 | 17,602.16 | 1,043,302.64 | 7,059,222.44 |
| 791.78 | 586,225.70 | 3,967,402.36 | 138 | Volusia Jai-Alai, Inc. (Summer) | | 133,485 | 2,847,340.00 | 13,739.58 | 85,420.20 | | 56,946.80 | | | 6,501.49 | 162,608.07 | | 341,680.80 | 6,484.85 | 348,165.65 | 2,350,305.86 |
| 781.78 | | \$ 25,035,512.87 | 538 | | | | \$ 28,514,382.00 | | | _ | 570,287.64 | | 1 | \$ 58,446.99 | \$ 1,625,344.86 | 1 | \$ 3,421,725.84 | \$58,402.69 | | |
| | | | | HORSE RACING ASSOCIATIONS | - | - | | | 3% Comm. & Flat Rate | 59 | % Comm. & Flat Rate | | | 1007 | | | 7% & Flat Rate | | | |
| | \$ 3461 802 05 | \$ 41,733,198.75 | 40 | Gulfstream Park Racing Assn., Inc | 40 | 454 101 | E 52 COE 225 00 | £127 000 70 | | | | | | 100% ¢ 233 073 50 | \$ 4,757,510.08 | | \$ 3,758,673.45 | | \$ 3 759 672 AS | \$ 45,307,061.29 |
| 10.00 | 4,760,615.72 | | 40 | Hialeah Race Course, Inc. | | | \$ 53,695,335.00 | | | | | | | 455,568.95 | 6,425,036.17 | | 5,075,249.41 | | | |
| | 1,133,441.90 | 7,781,999.45 | 50 | Sunshine Park Racing Assn., Inc | | 646,035 | | | 2,175,106.89 | | 625,178.15 | | | 65,886.20 | 336,851.25 | | 1,183,809.65 | | 5,075,249.41 1,183,809.65 | 61,172,459.60 8,059,035.15 |
| 1 | 2,277,006.06 | 27,449,072.45 | 40 | | | 126,196 | 9,558,731.00 | 20,965.05 | 187,500.00 | | 62,500.00 | | | 217,132.00 | 2,985,207.20 | | 2,355,582.74 | | 2,355,582.74 | |
| - | - and the second second | \$134,360,990.50 | | | | 277,616 | | | 1,009,535.46 | | 682,559.10 | _ | | | | | | - | | 28,386,372.70 |
| 781 78 | | \$134,300,990.50 | 170 2216 | | | | \$169,408,811.00 | | | | | £2 E04 240 22 | | | \$14,504,604.70 | \$7 521 450 AF | \$12,373,315.25 | \$59 402 60 | | \$142,924,928.70 |
| 101.70 | \$36,133,737.13 | \$200,071,077.31 | 2210 | | 2,180 | 6,209,688 | \$347,947,488.00 | \$906,902.70 | \$9,704,936.34 | \$11,2 | 242,959.96 | \$2,594,248.52 | | | 440,515,095.35 | \$4,231,430.45 | \$29,029,301.0/ | \$70,402.09 | \$52,219,154.81 | \$290,121,542.50 |
| al recei | nte see | | | | | | | | | | | | OTHER | INCOME: | - | 07 330 35 | | - | - | |
| | r other | | | | | | | | | | 7 | | Occup | ational License ed Names Reg | istrations | 87,230.25 4,020.00 | In addition | | | |
| 15 10 | other | | | | | | | | | | | | Color | Registrations_ | | 1,598.00 | Exhibits "D | | or other | |
| | - PC | | | | | | | | | | | | Miscel | laneous Income | | 2,790.06 | funds collect | cd. | | |

 Color Registrations
 1,598.00

 Miscellaneous Income
 2,790.06

 TOTAL OTHER INCOME
 95,638.31

 GRAND TOTAL RECEIPTS
 \$26,609,331.64

PENSACOLA KENNEL CLUB, INC.

Pensacola, Florida

Officers

W. W. HARBESON, President San Carlos Hotel Pensacola, Florida

HERBERT LATHAM, Second Vice-President Florida National Bank Building Pensacola, Florida AL VILLANE, First Vice-President 100 South "O" Street Pensacola, Florida

CARL T. JOHNSON, Secretary-Treasurer 325 Brent Building Pensacola, Florida

Directors

AL VILLANE HERBERT LATHAM DR. ALVIN WHITE W. W. HARBESON WILLIAM RAY CARL T. JOHNSON JOHN C. PACE J. W. DASHIELL DR. R. P. STRITZINGER

PENSACOLA KENNEL CLUB, INC.

89 Racing Days-July 2, 1951 to October 15, 1951, Incl.-89 Performances

| Pari-Mutuel Handle | 24,251.01 32.45 | Track Share of P-M Handle (After Flat Rate to State | dance |
|---|---|--|---|
| 50% of Breaks | 7,478.24 6,650.80 | 50% of Breaks | 7,477.76 \$ 329,895.56 |
| Occupational Licenses Assumed Names Total State Revenue | 58,629.04 718.00 30.00 59,377.04 | Distributed to Public (82.31 Percentage of Daily Double Percentage of Quiniela to To Percentage of Breaks to Tota | %)\$ 1,776,466.20 to Total Pool |
| | Amount Wagered | \$5.00 Wagers Number Amount | \$2.00 Wagers Number Amount |
| Daily Double\$ Quiniela1 Straight1 Place Show | 121,918.00 ,330,392.00 267,385.00 221,607.00 217,038.00 | 12,253 \$ 61,265.00 6,507 32,535.00 3,978 19,890.00 | 60,959\$ 121,918.00665,1961,330,392.00103,060206,120.0094,536189,072.0098,574197,148.00 |
| TOTAL\$ 2 | ,158,340.00 | 22,738 \$ 113,690.00 | 1,022,325 \$2,044,650.00 |

The Attendance of 614 and Pari-Mutuel Handle of \$21,608.00 for Scholarship Fund Day, Aug. 30, 1951, not included in above. The Attendance of 464 and Pari-Mutuel Handle of \$18,610.00 for Charity Day, October 2, 1951, not included in above.


PENSACOLA KENNEL CLUB, INC.

14 Racing Days-June 14, 1952 to June 30, 1952, Incl.-14 Performances

| Pari-Mutuel Handle | \$ 395,986.00 | Total Attendance | | 14,016 |
|--------------------------|-------------------|--------------------------------|--|-------------------------|
| Average Performance | 28,284.71 | Average Performance Attendar | 1,001 | |
| Average Wager per Capita | 28.25 | | FROM P-M HANDL | |
| STATE REVENUE | | 12% of P-M Handle | | 47,518.32 |
| 3% of P-M Handle | \$ 11,879.58 | 50% of Breaks | | 1,211.65 |
| 2% of P-M Handle | 7,919.72 | | \$ | 48,729.97 326,245.00 |
| 50% of Breaks | 1 | Distributed to Public (82.39% | A second se | |
| Admission Tax | | Percentage of Daily Double to | | 4.63% |
| Total State Revenue | | Percentage of Quiniela to Tota | | 58.44% |
| Total State Revenue | 22,412.03 | Percentage of Breaks to Total | Pool | 0.61% |
| Pool Classification | Amount Wagered | \$5.00 Wagers Number Amount | \$2.00 Number | Wagers Amount |
| Daily Double | 18,344.00 | | 9,172 \$ | 18,344.00 |
| Quiniela | 231,422.00 | | 115,711 | 231,422.00 |
| Straight | 60,859.00 | 3,231 \$ 16,155.00 | 22,352 | 44,704.00 |
| Place | 43,402.00 | 1,306 6,530.00 | 18,436 | 36,872.00 |
| Show | 41,959.00 | 921 4,605.00 | 18,677 | 37,354.00 |
| TOTAL\$ | 395,986.00 | 5,458 \$ 27,290.00 | 184,348 \$ | 368,696.00 |

38

5.



SANFORD-ORLANDO KENNEL CLUB, INC.

Longwood, Florida

Officers

W. C. ANDERSON, President-Treasurer 50 South Avenue Bridgeport, Connecticut ANABEL MCPADDEN, Vice-President, Assistant Secretary 50 South Avenue Bridgeport, Connecticut

LLOYD F. BOYLE 202 North Park Avenue Sanford, Florida KATHERINE NICHOLS, Second Vice-President 50 South Avenue Bridgeport, Connecticut

Directors

W. C. ANDERSON

ANABEL MCPADDEN

MARY KELLY CATHERINE ANDERSON

LLOYD F. BOYLE

SANFORD-ORLANDO KENNEL CLUB, INC.

90 Racing Days-December 26, 1951 to April 10, 1952, Incl.-90 Performances

| Pari-Mutuel Handle Average Performance Average Wager per | e | | 38,5 | 57.00 77.30 31.76 | | ormance Attendance | | | 109,331 1,215 |
|--|--------------------------|---------------------------|--------------|--------------------------------------|--|--|-------------------------------|------|--|
| 3% of P-M Handle. 2% of P-M Handle. 50% of Breaks Admission Tax | STATE REVENUE | \$ 10 | 69,4 11,6 | 58.71 39.14 91.52 933.10 | 12% of P-M | RACK REVENUE FR Handle | | \$ | 416,634.84 11,691.09 428,325.93 |
| Occupational Licenses | | | 20.00 | | Distributed to Public (82.33%) Percentage of Daily Double to Total Pool Percentage of Quiniela to Total Pool Percentage of Breaks to Total Pool | | | | ,858,341.70 10.68% 48.80% 0.67% |
| Pool Classification | Amount Wagered | \$5.0 Number | 0 0 | Vagers Amount | \$2.0 Number | 00 Wagers Amount | \$1.0 Number | 7 00 | Wagers Amount |
| Daily Double | | 1 | | - | 185,373 847,145 | \$ 370,746.00 1,694,290.00 | List | | 123,282.00 |
| Quiniela Straight Place Show | 658,936.00 416,817.00 | 39,134 17,557 8,186 | \$ | 195,670.00 87,785.00 40,930.00 | 169,992 102,875 83,478 | 339,984.00 205,750.00 166,956.00 | 123,282 123,282 123,282 | \$ | 123,282.00 123,282.00 |

SARASOTA KENNEL CLUB, INC. Sarasota, Florida

Officers

G. V. WIDEN, President 1449 West 79th Street Chicago, Illinois

C. E. NEWMAN, Vice-President Sarasota, Florida JERRY COLLINS, Secretary-Treasurer Sarasota, Florida

Directors

G. V. WIDEN

C. E. NEWMAN

JERRY COLLINS

SARASOTA KENNEL CLUB, INC.

3 de

43

79 Racing Days-March 1, 1952 to June 2, 1952, Incl.-107 Performances

| Pari-Mutuel Handle Average Performance Average Wager per Capita | 40,182.00 | Total Attendance Average Performance Attendance | ce | | |
|---|----------------------------|---|--|--|--|
| STATE REVENUE 3% of P-M Handle 2% of P-M Handle 50% of Breaks Admission Tax | | TRACK REVENUE F 12% of P-M Handle 50% of Breaks | \$ 515,937.84 | | |
| Occupational Licenses | \$ 238,345.30 404.00 | Distributed to Public (82.38% Percentage of Daily Double to | Total Pool 8.23% | | |
| Total State Revenue | \$ 238,749.30 | Percentage of Quiniela to Total Po Percentage of Breaks to Total Pool. | | | |
| Pool Classification | Amount Wagered | \$5.00 Wagers Number Amount | \$2.00 Wagers Number Amount | | |
| Daily Double Quiniela Straight Place Show | 2,772,980.00 488,162.00 | 31,030 \$ 155,150.00 17,360 86,800.00 9,636 48,180.00 | 176,860\$ 353,720.001,386,4902,772,980.00166,506333,012.00134,503269,006.00140,317280,634.00 | | |
| TOTAL | \$ 4,299,482.00 | 58,026 \$ 290,130.00 | 2,004,676 \$4,009,352.00 | | |

The Attendance of 1,184 and Pari-Mutuel Handle of \$39,293.00 for Scholarship Fund Day, March 27, 1952 not included in above.

ST. PETERSBURG KENNEL CLUB, INC. 1400 Central Avenue St. Petersburg, Florida

Officers

J. E. BROOKS, *President* 1261 Brightwater Boulevard St. Petersburg, Florida

A. V. WEAVER, Vice-President 5190 38th Avenue, North St. Petersburg, Florida O. L. WEAVER, Secretary-Treasurer 834 26th Avenue, North St. Petersburg, Florida

L. C. SHAW, Assistant Secretary-Treasurer 1135 12th Street, North St. Petersburg, Florida

Directors

T. L. WEAVER

A. V. LAUGHNER

J. E. BROOKS GLENN E. LOUGHRIDGE A. V. WEAVER Otto L. Weaver

L. C. SHAW

*

ST. PETERSBURG KENNEL CLUB, INC.

90 Racing Days-December 28, 1951 to April 12, 1952, Incl.-121 Performances

| Pari-Mutuel Handle | \$12,143,309.00 | Total Attendance | 420,486 | | | | | |
|---|--|---|---|--|--|--|--|--|
| Average Performance | 100,357.92 | Average Performance Attendance. | | | | | | |
| STATE REVENUE | | TRACK REVENUE FROM P-M HANDLE | | | | | | |
| 3% of P-M Handle | | 12% of P-M Handle 50% of Breaks | | | | | | |
| | \$ 692,887.65 | | | | | | | |
| Occupational Licenses | 2,572.50 | Distributed to Public (82.28%) Percentage of Daily Double to To | otal Pool 6.57% | | | | | |
| Total State Revenue | \$ 695,470.15 | Percentage of Quiniela to Total P Percentage of Breaks to Total Po | and the second | | | | | |
| Pool Classification | Amount Wagered | \$5.00 Wagers Number Amount | \$2.00 Wagers Number Amount | | | | | |
| Daily Double Quiniela Straight Place Show | 7,580,856.00 1,596,593.00 1,068,400.00 | 89,401\$ 447,005.0040,694203,470.0030,656153,280.00 | 399,158\$798,316.003,790,4287,580,856.00574,7941,149,588.00432,465864,930.00472,932945,864.00 | | | | | |
| TOTAL | \$12,143,309.00 | 160,751 \$ 803,755.00 | 5,669,777 \$11,339,554.00 | | | | | |

The Attendance of 2,092 and Pari-Mutuel Handle of \$76,167.00 for Scholarship Fund Day, March 6, 1952, not included in above.

VOLUSIA COUNTY KENNEL CLUB, INC. Daytona Beach, Florida

Officers

JERRY COLLINS, President and General Manager Sarasota Kennel Club Sarasota, Florida

W. L. KIRKPATRICK, Vice-President Ripley, Tennessee

H. E. TOOKE, JR., Secretary-Treasurer P. O. Box 117 Sanford, Florida

Directors

H. E. TOOKE, JR.

JERRY COLLINS W. L. KIRKPATRICK L. M. KIRKPATRICK

VOLUSIA COUNTY KENNEL CLUB, INC.

67 Racing Days-July 2, 1951 to September 17, 1951, Incl.-74 Performances

| Pari-Mutuel Handle Average Performance Average Wager per Capita STATE REVENUE | | Total Attendance Average Performance Attenda TRACK REVENUE | |
|--|---|---|--|
| 3% of P-M Handle | 110,453.46 18,858.63 | 12% of P-M Handle 50% of Breaks | |
| Admission Tax Occupational Licenses Assumed Names Total State Revenue | \$ 312,661.48 1,243.75 10.00 | Distributed to Public (82.32% Percentage of Daily Double to Percentage of Quiniela to Tota Percentage of Breaks to Total | b)\$ 4,546,101.70 b Total Pool\$ 6.74% al Pool |
| Pool Classification | Amount Wagered | \$5.00 Wagers Number Amount | \$2.00 Wagers Number Amount |
| Daily Double Quiniela Straight Place Show | 3,294,616.00 852,506.00 | 71,536 \$ 357,680.00 31,337 156,685.00 17,162 85,810.00 | 186,217\$ 372,434.001,647,3083,294,616.00247,413494,826.00176,763353,526.00203,548407,096.00 |
| TOTAL | \$ 5,522,673.00 | 120,035 \$ 600,175.00 | 2,461,249 \$4,922,498.00 |


ADDREST CONVELS REPORTS STRAF SM

VOLUSIA COUNTY KENNEL CLUB, INC.

22 Racing Days-June 4, 1952 to June 30, 1952, Incl.-25 Performances

| Pari-Mutuel Handle Average Performance Average Wager per Capita STATE REVENUE 3% of P-M Handle | | Total Attendance Average Performance Attendance TRACK REVENUE FI 12% of P-M Handle | се |
|--|---|---|--|
| 2% of P-M Handle | 5,862.59 6,312.50 98,747.19 166.25 | Distributed to Public (82.32%) Percentage of Daily Double to Percentage of Quiniela to Total Percentage of Breaks to Total P | \$ 213,635.51 \$ 1,425,371.80 Total Pool 6.30% I Pool 58.54% |
| Pool Classification | Amount Wagered | \$5.00 Wagers Number Amount | \$2.00 Wagers Number Amount |
| Daily Double Quiniela Straight Place Show | 1,013,687.00 270,228.00 | 8,017 \$ 40,085.00 21,858 109,290.00 9,892 49,460.00 6,281 31,405.00 | 54,567\$ 109,134.00486,801973,602.0080,469160,938.0056,835113,670.0071,929143,858.00 |
| TOTAL | \$ 1,731,442.00 | 46,048 \$ 230,240.00 | 750,601 \$1,501,202.00 |

The Attendance of 2,433 and Pari-Mutuel Handle of \$59,405.00 for Scholarship Fund Day, June 19, 1952, not included in above.



WEST FLAGLER AMUSEMENT COMPANY, INC. 1108 Congress Building Miami, Florida

Officers

JACOR SHER, President 450 S. W. 19th Road Miami, Florida

> I. BENJAMIN, Second Vice-President 435 West 51st Street Miami Beach, Florida

S. C. LEVENSON, First Vice-President 1330 S. Venetian Way, San Marco Island Miami, Florida

A. W. EMERY, Secretary and Treasurer 11241 N. E. 13th Avenue Miami, Florida

Directors

S. C. LEVENSON A. W. EMERY JACOB SHER LAURENCE S. LEVENSON STUART S. GORDON I. BENJAMIN GEORGE D. MERRITT

WEST FLAGLER AMUSEMENT COMPANY, INC.

90 Racing Days-December 26, 1951 to April 9, 1952, Incl.-90 Performances

| Pari-Mutuel Handle - Average Performance Average Wager per O | | | 18,332.00 19,425.91 26.65 | | ormance Attendan | | |
|--|--|---------------------------|---|---------------------------------------|--|---|---|
| | STATE REVENUE | | Towner | TE | ACK REVENUE F | ROM P-M HA | NDLE |
| 3% of P-M Handle | | \$ 40 | 268,966.64 48,425.32 | | 12% of P-M Handle | | |
| Occupational Licenses Assumed Names Total State Revenue | | \$ 77 | 71,300.52 1,919.00 30.00 73,249.52 | Percentage of Percentage of | Public (82.28%) Daily Double to Quiniela to Total Breaks to Total P | Total Pool | 4.38% 61.57% |
| Pool Classification | Amount Wagered | \$10.0 Number | 00 Wagers Amount | \$5.0 Number | 00 Wagers Amount | \$2 Number | .00 Wagers Amount |
| Daily Double\$ Quiniela Straight Place Show | 589,632.00 8,280,476.00 2,217,285.00 1,195,333.00 1,165,606.00 | 35,772 11,700 9,089 | \$ 357,720.00 117,000.00 90,890.00 | 79,410 107,523 42,761 28,760 | \$ 397,050.00 537,615.00 213,805.00 143,800.00 | 294,816 3,941,713 660,975 432,264 465,458 | \$ 589,632.00 7,883,426.00 1,321,950.00 864,528.00 930,916.00 |
| TOTAL\$ | 13,448,332.00 | 56,561 | \$ 565,610.00 | 258,454 | \$1,292,270.00 | 5,795,226 | \$11,590,452.00 |

The Attendance of 4,192 and Pari-Mutuel Handle of \$103,846.00 for Scholarship Fund Day, Dec. 27, 1951, not included in above.

FRONTON EXHIBITION COMPANY 3500 N. W. 37th Avenue Miami, Florida

in parti

Officers

RICHARD I. BERENSON, President 109 E. Rivo Alto Drive Miami Beach, Florida

BENJAMIN A. TRUSTMAN, Assistant Secretary 75 Federal Street Boston, Massachusetts JOSEPH WEINBERG, Treasurer 151 Milk Street Boston, Massachusetts

GEORGE A. WORLEY, Secretary and Chairman of the Board 1616 Brickell Avenue Miami, Florida

Directors

SAMUEL PINANSKI

RICHARD I. BERENSON REUBEN B. GRYZMISH JOSEPH WEINBERG GEORGE A. WORLEY

Ric

FRONTON EXHIBITION COMPANY (JAI-ALAI)

100 Racing Days-December 15, 1951 to April 11, 1952, Incl.-100 Performances

| Pari-Mutuel Handle | 51,182.72 | Total Attendance Average Performance Attenda | | |
|--------------------------------|-----------------------------|--|----------------------------|--------------------|
| STATE REVENUE | 1. Take | TRACK REVENUE | FROM P-M HAN | DLE |
| 3% of P-M Handle | \$ 153,548.16 102,365.44 | 12% of P-M Handle 50% of Breaks | \$ 614,192.64 15,246.07 | |
| 50% of Breaks Admission Tax | 15,246.59 | and the second second | | \$ 629,438.71 |
| Occupational Licenses | \$ 304,698.89 812.25 | Distributed to Public (82.409 Percentage of Daily Double to | o Total Pool | 7.83% |
| Total State Revenue | \$ 305,511.14 | Percentage of Quiniela to Tot Percentage of Breaks to Total | | |
| Pool Classification | Amount . Wagered | \$5.00 Wagers Number Amount | \$2.0 Number | 0 Wagers Amount |
| Daily Double | 400,560.00 | | 200,280 | \$ 400,560.00 |
| Quiniela | 3,132,978.00 | | 1,566,489 | 3,132,978.00 |
| Straight | 788,186.00 | 37,662 \$ 188,310.00 | 299,938 | 599,876.00 |
| Place | 474,277.00 | 17,547 87,735.00 | 193,271 | 386,542.00 |
| Show | 322,271.00 | 8,921 44,605.00 | 138,833 | 277,666.00 |
| TOTAL\$ | 5,118,272.00 | 64,130 \$ 320,650.00 | 2,398,811 | \$4,797,622.00 |

The Attendance of 2,965 and Pari-Mutuel Handle of \$42,950.00 for Scholarship Fund Day, Dec. 24, 1951, not included in above. The Attendance of 2,225 and Pari-Mutuel Handle of \$29,863.00 for Charity Day, December 31, 1951, not included in above.

GABLES RACING ASSOCIATION, INC.

Coral Gables, Florida

Officers

NATHAN E. HERZFELD, President 135 Madison Avenue New York, New York

JEROME V. O'GRADY, Vice-President 183 Craig Avenue Freeport, Long Island, New York ALFRED O. HOYT, Treasurer 70 Pine Street New York, New York

GERALD H. BRADY, Secretary Coral Gables, Florida

Directors

WILLIAM F. BLEAKLEY JOHN MCCLAIN NATHAN E. HERZFELD VAN C. KUSSROW FRANCIS M. BRADY

Alfred O. Hoyt Jerome V. O'Grady

1.1

A DE LA D

GABLES RACING ASSOCIATION, INC. (TROPICAL PARK)

40 Racing Days-November 30, 1951 to January 16, 1952, Incl.-40 Performances

| Pari-Mutuel Handle | \$29,237,539.00 | Total Attendance | 325,514 | |
|---|--------------------------------|---|--|--|
| Average Daily Handle | 730,938.43 | Average Daily Attendance | 8,138 | |
| Average Wager per Capita | 89.82 | TRACK REVENUE FROM P-M HANDLE | | |
| STATE REVENUE | 1 | 7% of P-M Handle\$ 2, | \$ 2,046,627.73 | |
| 3% of P-M Handle | 1,461,876.95 176,510.50 | Distributed to Public from P-M Handle (84.40%) Percentage of Daily Double to Total Pool | | |
| Occupational Licenses | 1,580.00 | Percentage of \$100.00 Wagers to Total Pool Percentage of \$ 50.00 Wagers to Total Pool Percentage of \$ 10.00 Wagers to Total Pool | 6.48% 16.10% 25.01% | |
| Total State Revenue | \$ 2,602,490.63 | Percentage of \$ 5.00 Wagers to Total Pool Percentage of \$ 2.00 Wagers to Total Pool | 21.44% 30.97% | |
| Pool Amount \$100.00 Wagers Classification Wagered Number Amount | \$50.00 Wagers Number Amoun | | Wagers Amount | |
| | 00 18,201 910,050. | 00 464,293 4,642,930.00 696,772 \$3,483,860.00 1,911,598 00 115,950 1,159,500.00 351,339 1,756,695.00 1,038,201 | 1,433,820.00 3,823,196.00 2,076,402.00 1,722,356.00 | |
| TOTAL\$29,237,539.00 18,952 \$1,895,200.0 | 00 94,118 \$4,705,900. | 0 731,352 \$7,313,520.00 1,253,429 \$6,267,145.00 4,527,887 \$ | 9,055,774.00 | |

The Attendance of 5,860 and Pari-Mutuel Handle of \$517,398.00 for Scholarship Fund Day, Dec. 11, 1951, not included in above.

GULFSTREAM PARK RACING ASSOCIATION, INC. Hallandale, Florida

Officers

JAMES DONN, President Miami, Florida

H. H. WOODSMALL, Vice-President North Miami, Florida

MILO COFFRIN, Secretary-Treasurer Coral Gables, Florida JAMES F. MACK, Vice-President Hollywood, Florida

ALBERT I. APPLETON, Vice-President Chicago, Illinois

Directors

James Donn David S. Westcott William L. Hutcheson James F. Mack EDWARD DONN Alfred A. Smith Albert I. Appleton A. Vernon Weaver

H. H. WOODSMALL ARTHUR I. APPLETON FRED C. FLIPSE MORTON GUILFORD

VROL

GULFSTREAM PARK RACING ASSOCIATION, INC.

40 Racing Days-March 4, 1952 to April 19, 1952, Incl.-40 Performances

| Pari-Mutuel Handle | | Total Attendance462,042Average Daily Attendance11,551 |
|--|--|---|
| Average Wager per Capita STATE REVENUE 3% of P-M Handle 5% of P-M Handle Breaks (0.57%) Admission Tax | \$ 1,277,100.39 2,128,500.65 | TRACK REVENUE FROM P-M HANDLE 7% of P-M Handle \$2,979,900.91 Distributed to Public from P-M Handle (84.43%) \$35,943,873.20 |
| Occupational Licenses | 110.00 47.00 | Percentage of Daily Double to Total Pool7.15%Percentage of \$100.00 Wagers to Total Pool5.98%Percentage of \$ 50.00 Wagers to Total Pool16.31%Percentage of \$ 10.00 Wagers to Total Pool27.07%Percentage of \$ 5.00 Wagers to Total Pool17.28%Percentage of \$ 2.00 Wagers to Total Pool33.36% |
| Pool Amount \$100.00 Wagers Classification Wagered Number Amount | | \$10.00 Wagers \$5.00 Wagers \$2.00 Wagers Number Amount Number Amount Number Amount |
| Daily Double.\$ 3,043,552.00 Straight 22,958,320.00 17,415 \$1,741,500 Place 9,016,841.00 3,994 399,400 Show 7,551,300.00 4,037 403,700 TOTAL \$42,570,013.00 25,446 \$2,544,600 | 00 26,561 1,328.050.00 00 23,300 1,165,000.00 | 83,497\$ 834,970.001,104,291\$ 2,208,582.00720,3227,203,220.00761,178\$3,805,890.002,878,7805,757,560.00199,2681,992,680.00389,6031,948,015.001,674,3483,348,696.00149,1091,491,090.00320,3441,601,720.001,444,8952,889,790.001,152,196\$11,521,960.001,471,125\$7,355,625.007,102,314\$14,204,628.00 |

57

The Attendance of 7,750 and Pari-Mutuel Handle of \$722,338.00 for Scholarship Fund Day, April 8, 1952, not included in above.

HIALEAH RACE COURSE, INC.

Hialeah, Florida

Officers

JOHN C. CLARK, President 205 Riverside Drive Binghamton, New York SAM H. MCCORMICK, Secretary and Treasurer 3800 Alhambra Circle Coral Gables, Florida

Directors

P. A. B. WIDENER III JAMES H. BRIGHT SCHOFIELD ANDREWS W. Alton Jones Royce G. Martin John C. Clark Sam H. McCormick B. L. WHITTEN FREDERICK C. PETERS RUSSELL A. FIRESTONE

HIALEAH RACE COURSE, INC.

40 Racing Days-January 17, 1952 to March 3, 1952, Incl.-40 Performances

| Pari-Mutuel Handle Average Daily Handle Average Wager per Capita STATE REVENUE | 1,515,926.21 89.34 | Total Attendance Average Daily Attendance TRACK REVENUE FROM P-M HAND 7% of P-M Handle | |
|---|---------------------------------------|---|----------------------------------|
| 3% of P-M Handle | | Distributed to Public from P-M Handle (84.43%) | |
| Occupational Licenses Assumed Names | \$ 5,333,428.06 8,020.50 210.00 | Percentage of \$100.00 Wagers to Total Pool Percentage of \$ 50.00 Wagers to Total Pool | 11.87% 15.96% |
| Color Registrations | | Percentage of \$ 10.00 Wagers to Total Pool Percentage of \$ 5.00 Wagers to Total Pool Percentage of \$ 2.00 Wagers to Total Pool | 27.47% 14.68% 30.02% |
| Pool Amount \$100.00 Wager Classification Wagered Number Amou | | | 2.00 Wagers mber Amount |
| Daily Double.\$ 4,324,454.00 Straight 33,805,140.00 49,245 \$4,924,50 Place 12,540,325.00 12,020 1,202,00 Show 9,967,130.00 10,706 1,070,60 | | 300,134 3,001,340.00 448,551 2,242,755.00 2,113,36 | 5 7,365,510.00 5 4,226,730.00 |
| TOTAL\$60,637,049.00 71,971 \$7,197,1 | 00.00 193,528 \$9,676,400.00 | 1,665,785 \$16,657,850.00 1,780,183 \$8,900,915.00 9,102,39 | 2 \$18,204,784.00 |

SUNSHINE PARK RACING ASSOCIATION, INC.

Oldsmar, Florida

Officers

HARRY JACOBS, President Todd's Lane and Bellvue Avenue Wilmington, Delaware W. FRANK HOBBS, Vice-President Stovall Professional Building Tampa, Florida

JOHN W. KANE, Secretary and Treasurer North American Mutual Insurance Building Wilmington, Delaware

Directors

HARRY JACOBS

W. FRANK HOBBS JOHN W. KANE JUSTIN V. O'CONOR

SUNSHINE PARK RACING ASSOCIATION, INC.

48 Racing Days-January 19, 1952 to March 15, 1952, Incl.-48 Performances

| Pari-Mutuel Handle | 7,688,912.00 160,185.67 90.07 | Total Attendance Average Daily Attendance TRACK REVENUE FROM P-M | |
|--|--|--|--|
| STATE REVENUE (3% of P-M Handle) Flat Rate \$3,000 per day\$ (5% of P-M Handle) Flat Rate \$1,000 per day Breaks (0.68%) Admission Tax | 144,000.00 48,000.00 52,169.55 10,695.50 | Track Share of P-M Handle (12.50%) (After Flat Rate to State is Deducted Distributed to Public from P-M Handle (84.32%) |)\$ 961,336.80 |
| Occupational Licenses Assumed Names Color Registrations Total State Revenue | 254,865.05 4,087.25 150.00 288.00 259,390.30 | Percentage of Daily Double to Total Poor Percentage of \$50.00 Wagers to Total Poor Percentage of \$10.00 Wagers to Total Poor Percentage of \$5.00 Wagers to Total Poor Percentage of \$2.00 Wagers to Total Poor | xxxxxxxxxxxxxxxxxxxxxxxxxxxxxxxxxxxx |
| Pool Amount \$50.00 Wage Classification Wagered Number Amou | | Wagers \$5.00 Wagers Amount Number Amount | \$2.00 Wagers Number Amount |
| Daily Double_\$ 543,270.00 Straight | 0.00 52,458 0.00 34,348 | 1,274,870.00124,929624,645.00524,580.0058,864294,320.00343,480.0040.885204,425.002,142,930.00224,678\$1,123,390.00 | 271,635 \$ 543,270.00 725,323 1,450,646.00 470,289 940,578.00 440,424 880,848.00 1,907,671 \$ 3,815,342.00 |

The Attendance of 1,152 and Pari-Mutuel Handle of \$140,983.00 for Scholarship Fund Day, March 6, 1952, not included in above.

