35^{th}

Annual Report

of the

Florida State Racing Commission

to the


HONORABLE HAYDON BURNS Governor of Florida

FOR THE FISCAL YEAR ENDING June 30, 1966



ROBERT C. LECHNER, Chairman JACK L. FIVEASH, Secretary JUDGE LOUIE BANDEL, Member JAMES L. LEE, SR., Member MARTIN SEGAL, Member

FLORIDA STATE LIBRARY



Members of the FLORIDA STATE RACING COMMISSION



ROBERT C. LECHNER, Chairman



JACK L. FIVEASH, Secretary






JUDGE LOUIE BANDEL

. 1

JAMES L. LEE, SR.



MARTIN SEGAL



35th

Annual Report

of the

Florida State Racing Commission

to the

HONORABLE HAYDON BURNS Governor of Florida

FOR THE FISCAL YEAR ENDING June 30, 1966



ROBERT C. LECHNER, Chairman JACK L. FIVEASH, Secretary JUDGE LOUIE BANDEL, Member JAMES L. LEE, SR., Member MARTIN SEGAL, Member





TABLE OF CONTENTS

.

COMMENTARY 1 thru 12
PAID ATTENDANCE, P/M HANDLE, STATE REVENUE
Season 1931-32 thru 1965-66 (Exhibit A) 13
STATEMENT OF RECEIPTS AND EXPENDITURES
(Exhibit B)14 thru 16
SUMMARY OF RACING REVENUES (Exhibit C) Insert
SCHOLARSHIP FUND DAY RECEIPTS (Exhibit D) 17
ESCHEAT PARI-MUTUEL TICKETS RECEIPTS
(Exhibit E) 18
FLORIDA HORSE RACING PROMOTION TRUST FUND
(Exhibit F) 19
RACING REVENUE COLLECTED BY GEOGRAPHIC
LOCATION (Exhibit G)
LIST OF OFFICERS AND DIRECTORS OF ASSOCIATIONS
(Exhibit H)
ASSOCIATION STATISTICAL SUMMARIES:
Dog Tracks
Jai-Alai Frontons
Horse and Harness Tracks



Thirty-fifth Annual Report

to the

GOVERNOR OF FLORIDA

from

The Florida State Racing Commission

July 1, 1965 through June 30, 1966

July 1, 1966

His Excellency Haydon Burns Governor of Florida Tallahassee, Florida

Dear Sir:

In compliance with the requirements of Chapter 550.02, subsection 2, Florida Statutes, the Florida State Racing Commission submits this, its Thirtyfifth Annual Report for the period beginning July 1, 1965 and ending with the close of business on June 30, 1966.

During the year in review, the membership of the Commission consisted of the following named persons and the Congressional Districts from which they served:

First District.	James L. Lee, Sr., Tampa
Second District	Robert C. Lechner, Jacksonville
Third District	Jack L. Fiveash, Pensacola
Fourth District.	Judge Louie Bandel, Miami
Fifth District	Martin Segal, Orlando

Judge Louie Bandel served as Chairman from July 1, 1965 until June 15, 1966. Robert C. Lechner served as Chairman from June 15, 1966 through June 30, 1966. Jack L. Fiveash served as Secretary and Judson A. Samuels of Hollywood served as Attorney for the entire fiscal year. During the period July 1, 1965 through June 30, 1966, formal meetings of the Commission were held on the following dates at the indicated locations:

July 9, 1965																				
August 12, 1965																			•	. Miami
October 7, 1965																				. Ocala
November 26, 1965																				
January 6, 1966																				.Tampa
February 18, 1966.																				. Miami
March 4, 1966																				
April 1, 1966																				
May 27, 1966																				
June 15, 1966 (Spec	cia	11	r	ne	ee	ti	n	g)							•			•		.Tampa

ADMINISTRATION

Richard A. Kumble is the Supervisor of Racing. He is the administrative officer representing the State Racing Commission.

James F. Real and Robert J. Snyder are Assistant Supervisors of Racing and are primarily concerned with administration in connection with the 27 active pari-mutuels associations located throughout the State of Florida.

George D. Johnson, Jr., heads the complex of the vast auditing department for the Commission.

Patrick H. Dougherty, Ph.D., is Director and Head Chemist in the State Racing Commission Laboratory.

Gerald E. Shingledecker is the Chief Investigator for the Commission and Tom C. Parker is Assistant Chief Investigator.

All records, statistics and correspondence which pertain to racing activities of any nature throughout the State are maintained and controlled through the Commission offices located on the fifth floor of the State Office Building, 1350 N. W. 12th Avenue, Miami, Florida.

This report includes a condensed version of all of the Commission records, although precisely covering the most vital areas of the State's racing interests. Any additional information not contained herein, will be promptly furnished upon request.

PERMIT HOLDERS

There are 29 permits to conduct pari-mutuels wagering in the varied fields of thoroughbred, harness horse, quarter horse, greyhound racing and jai-alai frontons presently in good standing with the Florida State Racing Commission.

There are two permits of the 29 which are inactive, the applicants having applied for no racing dates in the concluded season. We are hopeful that these permits can become operative in order to aid racing and the resultant economic advantage throughout the State next year.

The two permits named above include Bayard Raceways, Inc., to which the permit of Ponce de Leon Raceway in Bayard, Florida, was transferred with approval of the State Racing Commission on April 15, 1965. Ponce de Leon Raceways operated a harness horse and quarter horse meeting for three seasons and has been dormant for the last six years.

Seminole Park and Fairgrounds, Inc., is the other inactive permit holder. This corporation is presently in receivership and its affairs are managed by a court appointed trustee. Seminole Park, in Casselberry, Florida, operated a harness horse and quarter horse meeting for one season and has been dormant for two years.

The 1965 session of the Florida State Legislature passed a law which permits Seminole Park to operate for a 90-day summer season of either harness, thoroughbred or quarter horse racing.

Active permit holders who were granted permission to change their corporate name during the recent fiscal year include:

Florida Greyhound Racing, Inc., which is now known as Pensacola Greyhound Racing, Inc.

Fronton Exhibition Company, Inc., which is now known as Miami Jai-Alai, Inc.

Sunshine Park Racing Association, Inc., which is now known as Florida Downs, Inc.

The breakdown of the 27 active permit holders operating under licenses is: Greyhound-16; Jai-Alai-6; Thoroughbred Horse-4; and Harness Horse-1.

PERMIT APPLICATIONS

West Coast Sports Association, Incorporated, filed an application during June, 1965 for a Jai-Alai permit in Hillsborough County. The Racing Commission took no action on this application by August 15, 1965 and the permit therefore became void, according to law.

During the month of June, 1966 applications for new permits were received as follows:

West Coast Sports Association, Incorporated, filed an application for a Jai-Alai permit in Hillsborough County.

Gandy Operating Company, Inc., filed an application for a Summer Jai-Alai permit in Hillsborough County.

Jai-Alai Associates, Inc., filed an application for a Jai-Alai permit in Hillsborough County.

First Jai-Alai Corporation filed an application for a Jai-Alai permit in Duval County.

The Racing Commission was not scheduled to act upon the above four applications as of this writing, in accordance with the Statute governing same.

SCOPE OF RACING

Once again Florida racing showed phenomenal increases in surpassing all previous figures. State Tax Revenues increased 7.7%, attendance was up 5.1% and the total pari-mutuels wagering, which for the first time exceeded five hundred million dollars, increased 8.3% over the previous season.

Each of the sixty-seven counties in the State benefited by receiving a record \$290,000, of which \$214,000 was apportioned under the old racing laws and \$76,000 came from the additional taxes enacted by the 1955 Legislature. The steady rise of the sums received by each county over the past five years is shown below:

1966 -	\$290,000
1965 -	262,500
1964 -	234,000
1963 -	206,800
1962 —	201,800

In addition, the General Revenue Fund received in excess of sixteen million dollars from racing. Other beneficiaries of racing revenues are the State's School System and many charitable organizations. Various exhibits of this report show in detail these distributions.

Although the sum of \$39,656,751.41 was collected by the Commission during the fiscal year, only 2.36% was expended in controlling, directing and supervising the operations and activities of the 27 operating licensees. The expenditures for the past year represented a saving from the budget appropriation in the amount of \$65,629.89.

The pari-mutuels handle, attendance and State Tax Revenue percentage of increase or decrease over the previous year for each licensee was as follows:

COMPARATIVE DATA

July 1, 1965 thru June 30, 1966

HODEE AND	Days	Paid Attendance	Pari-Mutuel Handle	Revenue To State
HORSE AND HARNESS TRACKS				
Florida Downs, Inc.				
1964-1965	50	124,148	\$ 7,818,239	\$ 263,595.50
1965-1966	50	124,749	8,795,639	280,090.57
		+ 601	+ 977,400	+ 16,495.07
		+ .5%	+ 12.5%	+ 6.3%
Gulfstream Park Racing				
Association, Inc.				Section of the
1964-1965	40	461,190	53,059,239	4,650,037.14
1965-1966	40	445,858	54,358,369	4,798,201.74
		- 15,332	+ 1,299,130	+ 148,164.60
		- 3.3%	+ 2.4%	+ 3.2%
Hialeah Race Course, Inc.				
1964-1965	40	625,690	75,770,975	6,630,234.55
1965-1966	40	603,604	77,799,958	6,877,202.88
		- 22,086	+ 2,028,983	+ 246,968.33
		- 3.5%	+ 2.7%	+ 3.7%
Tropical Park, Inc.				
1964-1965	40	280,802	36,316,520	3,177,955.24
1965-1966	40	276,883	37,041,430	3,252,813.18
		- 3,919	+ 724,910	+ 74,857.94
		- 1.4%	+ 2.0%	+ 2.42
Tourist Attractions, Inc.			a contra	200
1964-1965	90	333,262	15,859,879	1,376,952.90
1965-1966	90	288,841	15,341,182	1,218,435.29
		- 44,421	- 518,697	- 158,517.61
		- 13.3%	- 3.3%	- 11.5%
Total Horse and Harness	Fracks			
1964-1965	260	1,825,092	188,824,852	16,098,775.33
1965-1966	260	1,739,935	193,336,578	16,426,743.66
		- 85,157	+ 4,511,726	+ 327,968.33
		- 4.7%	+ 2.4%	+ 2.0%
				••
GREYHOUND TRACKS				
Associated Outdoor Clubs, Inc. (Tampa)				
1964-1965	90	344,906	16,050,487	1,145,654.59
1965-1966	105	384,314	17,999,642	1,283,806.31
	+ 15	+ 39,408	+ 1,949,155	+ 138,151.72
	A seco	+ 11.4%	+ 12.1%	+ 12.12
Biscayne Kennel Club, Inc.	. (Miar		, serve	
1964-1965	90	619,504	30,067,236	2,258,608.92
1965-1966	102	621,876	31,591,480	2,374,240.82
	+ 12	+ 2,372	+ 1,524,244	+ 115,631.90
		+ .4%	+ 5.1%	+ 5.1%
Bonita-Ft. Myers Corpora	tion		0,-10	
1964-1965	90	113,165	4,047,860	231,922.65
1965-1966	99	135,977	5,182,629	310,043.92
	+ 9	+ 22,812	+ 1,134,769	+ 78,121.27
		+ 20.2%	+ 28.0%	+ 33.72
		- 20.26	- 20.0%	+ 00.1

5

	1				
		Days	Paid Attendance	Pari-Mutuel Handle	Revenue To State
Browa	rd County Kennel Cl	ub Inc			
DIOWAI	1964-1965	90	584,364	\$ 26,010,926	\$ 1,944,192.81
	1965-1966	105	524,145	25,221,079	1,866,455.72
	1000-1000	+ 15	- 60,219	- 789,847	- 77,737.09
		+ 10	- 10.3%	- 3.0%	- 4.0%
Douton	a Beach Kennel Clu	h Inc	- 10.56	- 5.0%	- 4.0,6
Dayton	1964-1965		263,034	11,988,156	827,697.00
	1965-1966	94	299,250	13,427,804	933,929.79
	1000-1000	+ 3	+ 36,216	+ 1,439,648	+ 106,232.79
		+ 0	+ 13.8%	+ 12.0%	+ 12.8%
Jackso	nville Kennel Club,	Inc.	1 20.00	1 20.070	
oucubo	1964-1965		128,568	6,758,947	442,424.16
	1965-1966	105	162,453	8,392,005	556,034.93
		+ 15	+ 33,885	+ 1,633.058	+ 113,610.77
		1 20	+ 26.4%	+ 24.2%	+ 25.7%
Jeffers	son County Kennel C	lub. Ind			1
	1964-1965	91	84.090	4,019,705	226,373.78
	1965-1966	111	113,868	5,280,102	304,852.73
		+ 20	+ 29,778	+ 1,260,397	+ 78,478.95
		V - Berl	+ 35.4%	+ 31.4%	+ 34.7%
Miami	Beach Kennel Club,	Inc.			
-	1964-1965		470,312	20,826,312	1,538,713.44
	1965-1966	48	239,062	10,930,084	806,363.74
	(Change	in Ope	rating Dates	- Fiscal 1966)	
Orange	Park Kennel Club,	Inc.			
	1964-1965	90	109,912	5,829,372	371,558.79
	1965-1966	83	110,150	5,539,819	356,046.25
		- 7	+ 238	- 289,553	- 15,512.54
			+2%	- 5.0%	- 4.2%
Palm H	Beach Kennel Club,				
	1964-1965	90	370,100	14,331,377	1,022,770.83
	1965-1966	105	425,731	16,536,167	1,179,886.84
		+ 15	+ 55,631	+ 2,204,790	+ 157,116.01
			+ 15.0%	+ 15.4%	+ 15.4%
Pensac	cola Greyhound Raci				
	1964-1965	90	194,490	7,671,970	497,959.02
	1965-1966	104	224,434	9,256,452	603,099.42
		+ 14	+ 29,944	+ 1,584,482	+ 105,140.40
04 Det	walking Kanad Oliv	h	+ 15.4%	+ 20.7%	+ 21.1%
St. Pet	ersburg Kennel Clu		007 000	00 000 500	1 095 841 04
	1964-1965	90	607,293	22,286,562	1,635,741.64
	1965-1966	105	661,777	26,945,225	1,970,694.65
		+ 15	+ 54,484	+ 4,658,663	+ 334,953.01
Confor	d Orlanda Kannal C	lub Inc	+ 9.0%	+ 20.9%	+ 20.5%
Samore	d-Orlando Kennel C			10 590 995	719,388.35
	1964-1965	90	229,043	10,589,285	
	1965-1966	$\frac{105}{+15}$	$\frac{260,581}{+31,538}$	$ \begin{array}{r} 13,982,211 \\ + 3,392,926 \end{array} $	<u>947,406.04</u> + 228,017.69
		+ 13	+ 31,538 + 13.8%	+ 3,392,926 + 32.0%	+ 228,017.69 + 31.7%
Sarago	ta Kennel Club, Inc.		+ 10.0%	+ 02.0%	+ 31.16
541 450		. 85	268,442	12,317,065	849,959.51
	1964-1965				010.000.01
	1964-1965				
	1965-1966	90	286,324	13,340,960	923,951.72

÷

6

	Days	Paid Attendance	Pari-Mutuel Handle	Revenue To State
Washington County Kennel	Club, 1	Inc.	and the second second	
1964-1965	91	79,049	\$ 2,573,059	\$ 100,678.18
1965-1966	95	95,709	3,126,626	149,068.56
	+ 4	+ 16,660	+ 553,567	+ 48,390.38
	+ x	+ 21.1%		
		+ 41.16	+ 21.5%	+ 48.1%
West Flagler Associates, I			ana sa	
1964-1965	90	695,801	29,537,684	2,228,642.25
1965-1966	156	1,046,059	47,917,702	3,600,108.35
	in Obe		- , Fiscal 1966)	Contraction of the second
Total Greyhound Tracks	or s	B Parte		
1964-1965	1490	5 169 079	224 006 002	10 040 005 00
	1438	5,162,073	224,906,003	16,042,285.92
1965-1966	1612	5,591,710	254,669,987	18,165,989.79
	+174	+ 429,637	+ 29,763,984	+ 2,123,703.87
-		+ 8.3%	+ 13.2%	+ 13.2%
JAI-ALAI FRONTONS		1 101000		
Florida Jai-Alai, Inc. (Orla	ando)			
1964-1965	100	161,156	5,452,538	299,307.73
1965-1966	105	165,074	5,903,479	321,155.81
	+ 5	+ 3,918	150 011	01 010 00
	+ 0			
		+ 2.4%	+ 8.3%	+ 7.3%
Fronton, Inc. (West Palm E				
1964-1965	100	161,313	4,220,282	234,799.43
1965-1966	105	169,238	4,451,960	247,319.93
	+ 5	+ 7,925	+ 231,678	+ 12,520.49
		+ 4.9%	+ 5.5%	
Cander Organities Co. Inc. (-		+ 0.06	+ 5.37
Gandy Operating Co., Inc. (
1964-1965	100	193,259	5,332,991	297,222.90
1965-1966	78	156,099	4,527,745	251,083.37
	- 22	- 37,160	- 805,246	- 46,139.53
		- 19.2%	- 15.1%	- 15.5%
Miami Jai-Alai, Inc.				
1964-1965	100	466,542	15,558,638	866,046.59
1965-1966	105			
1905-1900		527,604	18,291,452	1,026,934.54
	+ 5	+ 61,062	+ 2,732,814	+ 160,887.95
	2011 L	+ 13.1%	+ 17.6%	+ 18.6%
Monro Operating Co., Inc.	(Dania)		
1964-1965	100	377,332	11,519,380	665,682.85
1965-1966	105	399,032	11,948,896	690,989.58
	+ 5	+ 21,700	+ 429,516	+ 25,306.73
	+ 0	+ 5.8%	0 0/	+ 3.82
Volucio Toi Aloi Ing /Dent	(+ 0.06	+ 3.7%	+ 3.0%
Volusia Jai-Alai Inc. (Dayte		100 101		
1964-1965	120	190,481	6,483,348	353,715.29
1965-1966	128	220,897	7,341,839	400,820.22
	+ 8	+ 30,416	+ 858,491	+ 47,104.93
		+ 16.0%	+ 13.2%	+ 13.32
Total Jai-Alai Frontons	2			
1964-1965	620	1,550,083	48,567,177	2,716,774.79
1965-1966	626	1,637,944	52,465,371	2,938,303.44
	+ 6	+ 87,861	+ 3,898,194	+ 221,528.65
		+ 5.7%	+ 8.0%	+ 8.2%
Total All Tracks and Front	ons			
1965-1965	2318	8,537,248	462,298,032	34,857,836.04
1965-1966	2498	8,969,589	500,471,936	37,531,036.89
	+180	+ 432,341	+ 38,173,904	
	+100			+ 2,673,200.85
		+ 5.1%	+ 8.3%	+ 7.7%

This Report Does Not Include the Horse and Harness Purse Fund Breakage or Charity and Scholarship Day Amounts.

ABANDONED PARI-MUTUEL TICKETS

Pursuant to Chapter 550.164, Florida Statutes, it was declared by the Legislature that all abandoned pari-mutuels tickets over one year of age should escheat to the State for deposit in the Principal of the State School Fund and to be used for the support and maintenance of our public free schools. Eleven journal audits were conducted by your staff during the fiscal year verifying the record total of \$425,130.20 received by the Commission. Exhibit "E" of this report lists in detail the amounts remitted by the individual Associations.

The Racing Commission has been receiving these funds since 1957. The total revenues derived from this source to date are itemized below:

1957 - \$	3,992.20	1962 — \$	273,272.60
1958 -	204,449.30	1963 —	265,045.70
1959 —	240,545.15	1964 —	292,193.60
1960 -	311,045.10	1965 —	320,530.50
1961 —	403,903.95	1966 —	425,130.20

Total - \$2,740,108.30

SCHOLARSHIP FUND

Pursuant to Chapter 550.08, Florida Statutes, the Legislature authorized the various tracks and frontons to operate additional days of racing for the expressed purpose of creating and providing State scholarships for qualified applicants from the net profits derived on these extra days. These scholarships are administered by the State Board of Regents for Institutions of Higher Learning. A total of \$462,441.03 was deposited to this fund during the past fiscal year. Exhibit "D" of this report lists the amounts raised by the participating licensees for this worthy project.

Since their inception seventeen years ago, these extra days have raised in excess of five and a half million dollars for our State supported schools:

1950 -	165,830.00	1956 -	299,070.54	1962 - \$	408,652.45
1951 -	247,260.75	1957 -	349,514.06	1963 -	393,641.10
1952 -	239,147.74	1958 -	366,481.60	1964 -	399,898.11
1953 -	232,907.36	1959 -	293,901.79	1965 -	474,937.22
1954 -	280,506.70	1960 -	364,819.43	1966 -	462,441.03
1955 -	279,227.97	1961 -	316,021.21		
1			4	Total - \$5	5,574,259.06

CHARITY DAYS

Since 1953, Florida Statutes have permitted the race tracks and frontons to operate additional days of racing, wherein the profits would go to recognized charities and institutions of higher learning not already participating in a scholarship day. These funds are in addition to the other racing revenues detailed in this report by various Exhibits.

The 1965 Legislature enacted several new laws and amended others which increased the number of these performances. Our 34th Annual Report detailed these changes in the Statutes. Twenty-six permitees participated during the year and conducted fifty-six extra performances in which a record total of \$1,374,485.40 was raised for approved charitable organizations and schools. The Commission supervised the distribution of this sum to the following beneficiaries:

8

University of Miami \$255	5,556.55
	1,299.36
Nova University	448.55
	3,680.05
	,019.87
	,000.00
Florida Presbyterian College 17	,977.64
Barry College 12	2,494.47
	2,433.00
	,359.73
Miscellaneous other schools and colleges 11	,539.33
United Funds	,389.60
Miscellaneous other local charities 455	5,287.25

The amounts raised for all charitable organizations since these extra performances were first authorized are:

1953 - \$	134,216.40	1958 - \$	376,874.59	1963 - \$	512,177.25
1954 -	181,607.07	1959 -	444,614.06	1964	617,425.39
1955 -	269,525.13	1960 -	524,332.10	1965 -	708,474.16
1956 -	283,994.60	1961 -	520,089.94	1966 -	1,374,485.40
1957 -	334,210.00	1962 -	494,893.18	-	
				Total - \$	6,776,919.27

LITIGATION

During the fiscal year ending June 30, 1966, the Florida State Racing Commission was a party to four court proceedings, one of which was pending at the beginning of the year.

1. In the 1965 Report mention was made of the litigation wherein a party sought to have the Commission reinstate his license to own and race horses in the State of Florida, the same having been revoked by the prior State Racing Commission. During the pendency of the voluminous Circuit Court proceedings and before final determination, the Petitioner sought to have the Supreme Court of Florida entertain an Alternative Writ of Mandamus. This action was resisted by the Commission and after oral argument, briefs and pleadings the Supreme Court did by Opinion, dated the 13th day of July, 1965, deny the Petition for Writ of Mandamus without prejudice to pursuing the matter in the Circuit Court.

The cause was then resumed in the Circuit Court of Dade County, resulting in the entry of an Order wherein the Court determined that the revocation of the Petitioner's license by the prior Florida State Racing Commission had been effected without due process and, therefore, ordered the Commission to issue Petitioner a license to own and race horses in the State of Florida. The Commission, after reviewing all of the evidence, decided to forego an appeal and compliance was made with the Order of the Circuit Court.

2. On June 23, 1965, St. Petersburg Kennel Club made application, which was later amended, to the Florida State Racing Commission, for approval of its racing season, commencing on January 5, 1966 and concluding on May 12, 1966. This application included a request for approval to operate matinees bi-weekly on Wednesdays and Saturdays beginning with the matinee on Wednesday, January 5, 1966, plus special matinees on Monday, May 9, and Thursday, May 12, 1966. The Commission granted the Petitioner's request for its racing season commencing on January 5, 1966 and terminating on May 12, 1966; however, it did not grant the total request for matinees, giving permission instead for thirty-seven matinees to be held, the first to commence on March 11, 1966.

St. Petersburg Kennel Club did on the first day of October, 1965, petition the Supreme Court of the State of Florida for a Writ of Certiorari, seeking to review the order of the Florida State Racing Commission denying the matinees desired, the petition being accompanied by a brief in support thereof. The Florida State Racing Commission filed pleadings and briefs in opposition thereto. During the pendency of the matter St. Petersburg Kennel Club moved for dismissal of its Petition for a Writ of Certiorari without prejudice, which motion was consented to by the respondent, Florida State Racing Commission. The Supreme Court did, therefore, by Order, dated January 11, 1966, dismiss the Petition for Writ of Certiorari without prejudice.

3. Fronton Exhibition Company (Miami Jai-Alai) made application to the Florida State Racing Commission for permission to conduct nightly jai-alai programs for the 1965-66 season commencing on December 25, 1965 to April 30, 1966, inclusive, and in addition, forty matinee programs during said period.

The Commission granted the requested night programs but denied permission for all of the requested matinees.

The Fronton Exhibition Company (Miami Jai-Alai) did on the 27th day of October, 1965, file a Petition for Alternative Writ of Mandamus and Brief in support thereof in the Supreme Court of Florida, seeking to have the Court command the respondent Commission forthwith to convene and grant the requested matinees or to show cause why they should not do so.

The Commission filed appropriate pleadings and Brief in Opposition to the Petition for Alternative Writ of Mandamus and after oral argument the Supreme Court of the State of Florida did by Order, dated December 8, 1965, deny the Petition of the Fronton Exhibition Company (Miami Jai-Alai) for Alternative Writ of Mandamus.

4. At the outset of the 1965-66 racing season, the Florida State Racing Commission did, in accordance with the pertinent statutes and Rules of Horse Racing require individual blacksmiths to be fingerprinted and photographed before receiving an occupational license to work on race horses in the race tracks of this State.

The blacksmiths, by and through their purported union, and its president individually and in behalf of members of the same class (blacksmiths) brought a complaint for a declaratory decree in the Circuit Court of Dade County, seeking to adjudicate the right of the individual Plaintiff and other blacksmiths to pursue their trade on the race tracks of Florida without compliance with the pertinent rule, i.e., being fingerprinted before receiving an occupational license.

The Commission, in resisting the Complaint, brought a Motion to Dismiss the Complaint and Motion for Summary Final Decree, together with its answer. The Commission's Motion for Summary Final Decree came on for hearing before the Circuit Court of Dade County at which time the Court dismissed the Complaint at the request of the Plaintiffs.

INVESTIGATION DEPARTMENT

This Department's liaison activities with Foreign, Federal, State and local law enforcement and investigative agencies, racing industry security organizations and track security personnel has produced the most active year in the history of this department.

The number of licensees engaged in the pari-mutuels industry who were fingerprinted totalled 8,606 during the past fiscal year. This figure represents a 250% increase over 1964-65.

The fingerprint program produced 4,702 Federal Bureau of Investigation records from which our investigations revealed 84 felony and narcotic convictions, an increase of 71% over 1964-65. These individuals are prohibited from being licensed due to such convictions. Increased activity in this field has reduced the number of incidents relating to corrupt, fraudulent and other illegal practices within the industry.

A master of the fingerprints of record contained in our files has been published and is being distributed to all pari-mutuels security organizations in the state, all state racing commissions, and all related national pari-mutuels industry associations. This lateral dissemination is beneficial to all recipients.

There were 282 patrons ejected as undesirables by track and fronton security personnel in cooperation with this department. Ejection lists are periodically distributed to all frontons and tracks under our jurisdiction and to related national pari-mutuels industry associations. The 15%, reduction in track ejections during 1965-66 resulted from our increased investigative activities.

The investigative caseload totalled 773 during the year, an increase of 34% over 1964-65. Investigations conducted included eight involving drug attempts on racing animals, 71 on license applicants and 46 involving patrons. Eight licensees and 21 patrons were arrested by law enforcement agencies for crimes ranging from touting to attempting to dope racing animals. These arrests resulted in 14 convictions, three acquittals, three nolle prossed and nine cases pending trial at this writing.

The investigative department carried out a continuing check system involving payroll audits, gate inspections and security sweeps to eliminate the possibility of employment by unlicensed individuals. This activity has contributed to the increased sale of licenses during the past year. Inspection of on and off track facilities were tripled during the year to assure compliance with security and safety rules and regulations. It is our continuous goal to further protect the general public, the pari-mutuels industry and all persons participating in same.

LABORATORY

One of the greatest functions of the Racing Commission, which renders invaluable aid to guarantee protection for the general public and those involved in the racing industry, is the operating of the Commission Laboratory.

The function of the Laboratory is to keep racing clean by detecting the presence of drugs, stimulants and depressants in the saliva and/or urine samples of selected animals. These drugs, which affect the racing and physical condition of greyhounds and horses currently competing, are forbidden, and airtight security is our constant objective.

During the past fiscal year, 16,241 specimens were received in the Laboratory and 19,335 separate analyses were performed. From this great quantity, there were only eight which could be identified as chemically positive. Greyhounds involved numbered four, while horses also provided four cases. The number of specimens processed by the Laboratory increased 13.7% over 1964-65. Total number of analyses increased 781 or 4.2%.

The Laboratory developed and expanded its research program and perfected technique through various experimental programs involving new drugs on the market, creditable reports of drugs being experimented with in the industry, plus additional drug and metabolite excretion studies.

During the past fiscal year, the compilation of reference UV spectra of drugs has been approximately doubled. The development of identification patterns for numerous potential doping drugs has continued and various substances that might interfere with proper identification of doping drugs have been investigated.

FLORIDA BREEDING

The thoroughbred horse breeding industry in the State of Florida has grown to tremendous proportions.

There are more than 140 breeding farms throughout the State at this time. Several more in planning stages will be operated by breeders from other parts of the country who are taking heed of the tremendous development and fantastic potential of the Florida-bred horse. Of the total, 75 farms lie in and around the Marion County area, recognized as the main base of operation for Florida-bred horse farms.

There were more than 1,300 foals in the 1966 crop of Florida-bred fillies and colts, and the State's broodmare population has expanded beyond the 2,500 figure.

There were many races held during the past racing season in which Florida-bred horses were preferred as entries. Of these, five were added money stakes events restricted exclusively to Florida-breds. An overall recap of the past season's 1,783 races held at thoroughbred race tracks found 328 won by Florida-breds, a new all-time high figure of 18.4%.

Florida-breds establishing and maintaining their reputation in the national racing picture included handicap stars Roman Brother, which has earned \$943,473, Cedar Key, Hail to All and Slystitch. Native Street, Gunflint and Tequillo are three of the nation's outstanding three-year old campaigners. Newest figures on the horizon, at this writing, include the two-year old stakes horses Tumble Wind, Restless Song, Northeast Trades and Forgotten Dreams.

One of the feature attractions of the winter racing season has become the Annual Sales of two-year olds in training conducted at Hialeah by the Florida Breeders Sales Company. Last year a record 231 juveniles were sold for an all-time high gross of \$3,298,200. The sales average of \$14,278 per horse offers sufficient proof that the market for available Florida-breds has a phenomenal foundation.

CONCLUSION

We, the members of the Florida State Racing Commission, express to you our appreciation for the trust and confidence which you have placed in us. We assure you that we will always protect the interest of the general public, members of the various phases of the racing industry, and the State of Florida, by seeing to it that racing is conducted in only the highest possible manner.

Respectfully,

Robert C. Lechner, Chairman Jack L. Fiveash, Secretary Judge Louie Bandel, Member James L. Lee, Sr., Member Martin Segal, Member Exhibit "A"

FLORIDA STATE RACING COMMISSION PAID ATTENDANCE, PARI-MUTUEL HANDLE, STATE REVENUE

Season 1931-32 Thru Season 1965-66

State

Season	Number o Racing Days	f Total Paid Attendance		Total Pari - Mutuel Handle	Revenue as a Per Cent of <u>Handl</u> e	Total State Revenue
1931-1932	. 462	1,157,161	\$	17,365,424.00	4.24%	\$ 737,300.70
1932-1933		1,281,017		19,146,938.00	3.99	763,877.09
1933-1934		1,591,024		27,549,567.00	3.89	1,072,364.22
1934-1935		2,024,636		36,577,493.00	3.83	1,401,176.87
1935-1936		1,854,292		38,826,132.00	3.70	1,436,957.07
1936-1937		2,330,964		50,121,647.00	3.67	1,838,338.53
1937-1938		2,401,367		54,047,114.00	3.64	1,969,740.68
1938-1939		2,373,271		55,272,416.00	3.62	2,000,758.63
1939-1940		2,517,436		64,388,377.00	3.58	2,302,834.13
1940-1941		2,695,464		68,280,202.00	3.57	2,436,374.09
1941-1942		2,195,080		63,601,585.00	6.91	4,392,861.86
1942-1943		854,256		26,658,646.00	4.00	1,066,087.70
1943-1944		2,458,933		109,561,969.00	6.23	
1944-1945		945,341			5.71	6,824,272.72
				35,171,557.00		2,007,853.08
1945-1946		4,448,084		211,571,289.00	7.35	15,554,033.94
1946-1947		4,444,543		194,710,333.00	7.54	14,680,730.51
1947-1948		4,344,479		180,647,561.00	7.50	13,542,407.27
1948-1949		4,641,038		178,171,736.00	7.42	13,222,461.84
1949-1950		4,539,742		178,842,858.00	7.33	13,101,521.89
1950-1951		4,643,293		204,385,597.00	7.34	14,997,486.10
1951-1952		5,279,674		248,728,380.00	7.27	18,090,497.77
1952-1953		5,732,369		272,696,059.00	7.24	19,734,513.61
1953-1954		5,812,577		276,681,999.00	7.24	20,026,021.78
1954-1955		5,809,467		284,044,131.00	7.22	20,521,462.81
1955-1956	. 1,879	5,915,941		310,681,432.00	7.78	24,180,833.82
1956-1957	. 1,907	6,035,932		322,948,073.00	7.73	24,969,496.52
1957-1958	. 2,012	5,626,152		315,546,506.00	7.70	24,306,949.76
1958-1959	. 2,055	5,966,709		329,141,335.00	7.64	25,157,459.81
1959-1960		6,209,688		347,947,488.00	7.65	26,609,331.64
1960-1961	. 2,216	6,328,535		344,173,946.00	7.60	26,163,297.64
1961-1962	. 2,273	6,735,583		363,082,896.00	7.55	27,420,986.32
1962-1963	. 2,276	6,919,691		374,598,480.00	7.58	28,392,064.52
1963-1964	. 2,335	7,878,991		418,056,340.00	7.54	31,503,458.39
1964-1965	. 2,318	8,537,248		462,298,032.00	7.57	34,984,262.18
1965-1966		8,969,589		500,471,936.00	7.53	37,667,499.22
Totals	. 49,989	151,499,567	\$6	,985,995,474.00	7.23%	\$505,077,574.71
To State Ge To State Ge Operating I	State Rev s eneral Fur eneral Fur Expenses.	enue: ndnd—Service Ch	arg	es		\$241,819,535.31 241,941,179.41 8,658,162.86
				in Transit as of		A CONTRACTOR
1966						342,667.56
Total						\$505,077,574.71

*These Figures do not include Board of Regents Scholarship, Escheat Ticket or Horse and Harness Racing Promotion Trust Fund Receipts.

Exhibit "B"

FLORIDA STATE RACING COMMISSION STATEMENT OF RECEIPTS AND EXPENDITURES July 1, 1965 To June 30, 1966 Inclusive

RECEIPTS

SOURCE

STATE RACING COMMISSION FUND:		
Admission Taxes:		
Dog Tracks		
Jai-Alai Frontons 228,413.74		
Horse Tracks 459,689.00		
Harness Track 55,509.16		
Total	\$ 1,338,115.59	
Commissions on Pari-Mutuel Handle:		
Dog Tracks 3/17 of Net		
Commissions\$6,996,194.52		
Dog Tracks Flat Rate		
in lieu of 3/17 6,480.00		
Jai-Alai Frontons 3% 1,573,961.13		
Horse Tracks 3% 5,075,992.71		
Horse Tracks Flat Rate		
in lieu of 3% 150,000.00		
Harness Track 3% 460,235.46		
Total	14,262,863.82	
Licenses, Registrations and Miscellaneous:		
Occupational Licenses \$ 117,895.75		
Assumed Name Registrations 15,500.00		
Color Registrations 1,983.00		
Miscellaneous Receipts 1,083.58		
Total	136,462.33	
STATE RACING COMMISSION ADDITIONAL FUND		
Commissions on Pari-Mutuel Handle:		
Dog Tracks 2/17 of Net		,
Commission		
Dog Tracks 25% of Breakage 309,051.65		
Harness Track 2% 306,823.64 Total	5 200 004 07	
Total State Racing Commission Funds Re	5,280,004.97	001 017 440 71
Total state nacing commission Funds Re	ecerpts	\$21,017,440.71

GENERAL REVENUE FUND: Commissions on Pari-Mutuel Handle				and the same in the	
Dog Tracks 2/17 of Net Commissio		5 4	,664,129.68		
Dog Tracks Flat Rate in lieu of 2/1			4,320.00		
Dog Tracks 75% of Breakage			927,180.57		
Jai-Alai Frontons 2%		1	,049,307.42		
Jai-Alai Frontons 50% of Breakage			86,621.15		
Horse Tracks 5%			,459,987.85		
Horse Tracks Flat Rate in lieu of	5%		50,000.00		
Horse Tracks 50% of Breakage	*******	1	,012,638.81		
Harness Track 2%			306,823.64		
Harness Track 50% of Breakage			89,043.39		
Total General Revenue Fund				\$16,650,052.51	
Total Racing Commission F				a second to be a second	
General Revenue Receipt	8			\$37,667,499.22	
RUST FUNDS:					
Racing Scholarship Fund-					
Board of Regents (Exhibit "D")		\$	462,441.03		
Principal State School Fund-					
Escheat Tickets (Exhibit "E") Florida Horse Racing Promotion			425,130.20		
			012 690 04		
Fund (Exhibit "F") Florida Harness Horse Racing Promo	ation Fund	-	89 042 02		
Total Trust Funds	outon runu	-	00,042.02	\$ 1 989 959 10	
Total Racing Source Receip	ts			\$39 656 751 41	
				400,000,101.41	
Balance on Hand July 1, 1965 as fol					
State Racing Commission Cash A	ccounts	\$	138,498.16		
Remittances in Transit from Tra	cks	_	434,223.85	572,722.01	
Total Available and To Be Accounted	For			\$40,229,473.42	
EVDEN	DITUD	FC			
PPLICATION EAPEN	NDITUR	ES			
DMINISTRATIVE SALARIES					
DMINISTRATIVE SALARIES: Commissioners	14.100.00				
Commissioners \$	14,100.00				
Commissioners \$ Commission Attorney	11,890.07				
Commissioners \$ Commission Attorney General Office	11,890.07 127,150.32	\$	192.015.89		
Commissioners \$ Commission Attorney \$ General Office	11,890.07	\$	192,015.89		
Commissioners \$ Commission Attorney \$ General Office Laboratory	11,890.07 127,150.32 38,875.50		192,015.89		
Commissioners \$ Commission Attorney \$ General Office Laboratory	11,890.07 127,150.32 38,875.50 49,311.00	5. ·	192,015.89		
Commissioners \$ Commission Attorney \$ General Office Laboratory RACK SUPERVISION SALARIES: Track/Fronton Chief Auditors \$ Dog Racing Associations	11,890.07 127,150.32 38,875.50 49,311.00 335,613.00		192,015.89		
Commissioners \$ Commission Attorney \$ General Office Laboratory RACK SUPERVISION SALARIES: Track/Fronton Chief Auditors \$ Dog Racing Associations Jai-Alai Frontons	11,890.07 127,150.32 38,875.50 49,311.00 335,613.00 96,471.00		192,015.89		
Commissioners \$ Commission Attorney \$ General Office Laboratory RACK SUPERVISION SALARIES: Track/Fronton Chief Auditors \$ Dog Racing Associations Jai-Alai Frontons Horse Racing Associations	11,890.07 127,150.32 38,875.50 49,311.00 335,613.00 96,471.00 93,733.00				
Commissioners \$ Commission Attorney \$ General Office Laboratory RACK SUPERVISION SALARIES: Track/Fronton Chief Auditors. \$ Dog Racing Associations Jai-Alai Frontons Horse Racing Associations Harness Track Association	11,890.07 127,150.32 38,875.50 49,311.00 335,613.00 96,471.00		192,015.89 609,651.00	8 001 000 00	
Commissioners \$ Commission Attorney \$ General Office	11,890.07 127,150.32 38,875.50 49,311.00 335,613.00 96,471.00 93,733.00			\$ 801,666.89	
Commissioners \$ Commission Attorney \$ General Office	11,890.07 127,150.32 38,875.50 49,311.00 335,613.00 96,471.00 93,733.00		609,651.00	\$ 801,666.89	
Commissioners \$ Commission Attorney \$ Commission Attorney \$ General Office \$ Laboratory \$ RACK SUPERVISION SALARIES: Track/Fronton Chief Auditors. \$ Dog Racing Associations \$ Jai-Alai Frontons \$ Horse Racing Associations \$ Horse Racing Associations \$ Harness Track Association Total Salaries \$ RAVELING EXPENSES: Commissioners	11,890.07 127,150.32 38,875.50 49,311.00 335,613.00 96,471.00 93,733.00		609,651.00 18,291.39	\$ 801,666.89	
Commissioners	11,890.07 127,150.32 38,875.50 49,311.00 335,613.00 96,471.00 93,733.00		609,651.00 18,291.39 1,657.07	\$ 801,666.89	
Commissioners \$ Commission Attorney \$ Commission Attorney \$ General Office \$ Laboratory \$ PRACK SUPERVISION SALARIES: Track/Fronton Chief Auditors. \$ Dog Racing Associations \$ Jai-Alai Frontons \$ Horse Racing Associations \$ Horse Racing Associations \$ Harness Track Association Total Salaries \$ RAVELING EXPENSES: Commissioners Commission Attorney \$ Employees and Others	11,890.07 127,150.32 38,875.50 49,311.00 335,613.00 96,471.00 93,733.00		609,651.00 18,291.39		
Commissioners	11,890.07 127,150.32 38,875.50 49,311.00 335,613.00 96,471.00 93,733.00		609,651.00 18,291.39 1,657.07	\$ 801,666.89 41,621.68	
Commissioners	11,890.07 127,150.32 38,875.50 49,311.00 335,613.00 96,471.00 93,733.00 34,523.00		609,651.00 18,291.39 1,657.07		
Commissioners	11,890.07 127,150.32 38,875.50 49,311.00 335,613.00 96,471.00 93,733.00 34,523.00		609,651.00 18,291.39 1,657.07		
Commissioners	11,890.07 127,150.32 38,875.50 49,311.00 335,613.00 96,471.00 93,733.00 34,523.00		609,651.00 18,291.39 1,657.07		
Commissioners	11,890.07 127,150.32 38,875.50 49,311.00 335,613.00 96,471.00 93,733.00 34,523.00		609,651.00 18,291.39 1,657.07		
Commissioners	11,890.07 127,150.32 38,875.50 49,311.00 335,613.00 96,471.00 93,733.00 34,523.00 34,523.00		609,651.00 18,291.39 1,657.07		
Commissioners	11,890.07 127,150.32 38,875.50 49,311.00 335,613.00 96,471.00 93,733.00 34,523.00 34,523.00		609,651.00 18,291.39 1,657.07		
Commissioners	11,890.07 127,150.32 38,875.50 49,311.00 335,613.00 96,471.00 93,733.00 34,523.00 34,523.00 50000000000000000000000000000000000		609,651.00 18,291.39 1,657.07		
Commissioners	11,890.07 127,150.32 38,875.50 49,311.00 335,613.00 96,471.00 93,733.00 34,523.00 34,523.00 50000000000000000000000000000000000		609,651.00 18,291.39 1,657.07		
Commissioners	11,890.07 127,150.32 38,875.50 49,311.00 335,613.00 96,471.00 93,733.00 34,523.00 34,523.00 500 500 500 500 500 500 500 500 500		609,651.00 18,291.39 1,657.07		
Commissioners	11,890.07 127,150.32 38,875.50 49,311.00 335,613.00 96,471.00 93,733.00 34,523.00 34,523.00 500 500 500 500 500 500 500 500 500		609,651.00 18,291.39 1,657.07		
Commissioners	11,890.07 127,150.32 38,875.50 49,311.00 335,613.00 96,471.00 93,733.00 34,523.00 34,523.00 34,523.00 50,00 1,347.35 231.00 7,728.00		609,651.00 18,291.39 1,657.07		

Т

MISCELLANEOUS ADMINISTRATIVE EXPENSES:		
Association Dues\$ 1,600.00		- 404
Credit Information		
Fees and Miscellaneous Charges 138.15		
Freight, Express and Cartage 84.62		
Information and Evidence 40.30)	
Insurance and Bond Premiums 3,493.10)	
Investigative Services 14,000.00)	
Judge's Fees-Occupational		
Licenses 4,803.25		
Other Contractual Services		
Other Materials and Supplies 523.96)	
Photographic Materials and		
Registrations 1,284.02		
Postage		
Printing and Binding	j -	
Rental-Miami Office and		
Meeting Rooms		
Rental of Equipment 498.75		
Repairs and Maint. of Equipment 1,412.00		
Stationery and Office Supplies 4,475.00		
Stenographic Services		
Telephone and Telegraph 10,921.23	69,059.35	
Transfers to Merit System Council	740.08	
Total Miscellaneous Expenses		86,326.93
CAPITAL OUTLAY:		
Laboratory Equipment	\$ 569.90	
Office Furniture and Equipment	5,071.82	
Total Capital Outlay		5,641.72
Total Expended by the Commission		
for Operations		\$ 935,257.22
DISTRIBUTION OF FUNDS AFTER COST OF OPER	RATIONS:	
Regular Distribution to Counties	. \$14,338,000.00	
Additional Distribution to Counties	. 5,092,000.00	
Regular 4% Distribution to General Revenue		
Additional 4% Distribution to General Revenue		
To General Revenue Fund		
To Board of Regents for Racing Scholarship Fund	462,441.03	
To Principal of State School Fund from		
Escheated Tickets	. 425,130.20	
To Department of Agriculture from Harness		
Track's 50% Breakage To Various Horse Tracks—Payment of	. 89,042.92	
Breakage Awards.	. 1,012,638.04	
To Various 1964-65 Trade Accounts	. 1,012,038.04	
Payable less Prepaid Postage Used		\$38,951,548.64
Grand Total Expenditures		\$39,886,805.86
Balance on Hand June 20, 1000 Caller		
Balance on Hand-June 30, 1966 as follows:		
State Racing Commission Cash		
Accounts\$ 189,693.54	1	
Remittances in Transit from		
Tracks/Frontons	\$ 543,967.86	
114CR5/F10H0H5		
Less: 1965-66 Trade	-	
Less: 1965-66 Trade Accounts and 4% Service	and the second	
Less: 1965-66 Trade	201,300.30	342,667.56
Less: 1965-66 Trade Accounts and 4% Service Charges Payable	201,300.30	
Less: 1965-66 Trade Accounts and 4% Service	201,300.30	342,667.56 \$40,229,473.42

SOURCES OF RACING REVENUE	No. Rac- ing Days	No. Per- form- ances Held	
GREYHOUND RACING ASSOCIATIONS			
Associated Outdoor Clubs, Inc	105	129	384,31
Biscayne Kennel Club, Inc	102	102	621,87
Bonita-Ft. Myers Corporation	99	116	135,97
Broward County Kennel Club, Inc	105	105	524,14
Daytona Beach Kennel Club, Inc	94	130	299,25
Jacksonville Kennel Club, Inc	105	112	162,45
Jefferson County Kennel Club, Inc	111	133	113,86
Miami Beach Kennel Club, Inc	48	48	239,06
Orange Park Kennel Club, Inc	83	88	110,15
Palm Beach Kennel Club, Inc	105	123	425,73
Pensacola Greyhound Racing, Inc	104	152	224,43
St. Petersburg Kennel Club, Inc.	105	138	661,77
Sanford-Orlando Kennel Club, Inc	105	159	260,58
Sarasota Kennel Club, Inc	90	130	286,32
Washington County Kennel Club, Inc	95	109	95,70
West Flagler Associates, Ltd	156	156	1,046,05
TOTAL GREYHOUND TRACKS	1612	1930	5,591,71
JAI-ALAI FRONTONS			
Florida Jai-Alai, Inc	105	155	165,07
Fronton, Inc	105	122	169,23
Gandy Operating Co., Inc	78	78	156,09
Miami Jai-Alai, Inc	105	105	527,60
Monro Operating Co., Inc	105	105	399,03
Volusia Jai-Alai, Inc	128	174	220,89
TOTAL JAI-ALAI FRONTONS	626	739	1,637,94
HARNESS RACING ASSOCIATIONS			
Tourist Attractions, Inc	90	90	288,84
HORSE RACING ASSOCIATIONS			
Florida Downs, Inc	50	50	124,74
Gulfstream Park Racing Ass'n., Inc	40	40	445,85
Hialeah Race Course, Inc	40	40	603,60
Tropical Park, Inc	40	40	276,88
TOTAL HORSE TRACKS	170	170	1,451,09
TOTAL ALL TRACKS AND FRONTONS		2929	8,969,58

In addition to Gr Exhibits "D" ar collected.

Exhibit "C" FISCAL YEAR 1965-1966 SUMMARY OF RACING REVENUES

								int of it.				1						
1. C. 2. N. 4.												TRUST FUND	REVENUES		TRACK/FRONTO	N REVENUE	S	
SOURCES OF RACING REVENUE	ing	No. Per- form- ances Held	Paid Attend- ance	Tax on Attendance	Pari-Mutuel Handle		Net Commission & Sliding Scale on P/M Handle 2/17	2/17 of Net Commission on P/M Handle	Breakage 25%	Breakage 75%	TOTAL State Tax Revenue	Fla. Horse Racing Promotion Trust Fund - Breakage	Promotion	Dog Track Allowance	Net Track Comm. & Sliding Scale 10/17	Fronton Breakage	Total Track Revenue From P/M Handle	Distributed to Public From P/M Handle
GREYHOUND RACING ASSOCIATIONS																		
Associated Outdoor Clubs, Inc Biscayne Kennel Club, Inc Bonita-Ft. Myers Corporation Broward County Kennel Club, Inc Daytona Beach Kennel Club, Inc Jacksonville Kennel Club, Inc Jefferson County Kennel Club, Inc Drange Park Kennel Club, Inc Palm Beach Kennel Club, Inc	102 99 105 94 105 111 48 83 105 104 105 105	102 116 105 130 112 133 48 88 123 152 138 159	384,314 \$ 621,876 135,977 524,145 299,250 162,453 113,868 239,062 110,150 425,731 224,434 661,777 260,581 296,234	66,602.46 14,188.18 59,050.15 31,017.45 16,245.30 11,667.83 27,035.02 11,015.00 44,602.84 25,400.52 69,696.25 28,038.58	<pre>\$ 17,999,642.00 31,591,480.00 5,182,629.00 25,221,079.00 13,427,804.00 8,392,005.00 5,280,102.00 10,930,084.00 5,539,819.00 16,536,167.00 9,256,452.00 26,945,225.00 13,982,211.00</pre>	$\begin{array}{c} 913,154.40\\ 116,028.87\\ 721,668.33\\ 361,014.12\\ 215,010.15\\ 114,726.96\\ 311,702.52\\ 137,304.57\\ 456,035.01\\ 228,763.56\\ 763,806.75\\ 368,496.33\\ \end{array}$	608,769.60 77,352.58 481,112.22 240,676.08 143,340.10 76,484.64 207,801.68 91,536.38 304,023.34 152,509.04 509,204.50 245,664.22	$\begin{array}{c} 608,769.60\\77,352.58\\481,052.22\\240,676.08\\143,340.10\\76,104.64\\207,801.68\\91,536.38\\304,023.34\\152,509.04\\509,204.50\\245,664.22\end{array}$	\$ 20,393.42 \$ 44,235.94 6,280.01 30,892.80 15,136.06 9,524.39 6,466.85 13,005.60 6,163.12 17,800.10 10,978.73 29,695.25 14,885.13	$132,708.82 \\18,841.70 \\92,680.00 \\45,410.00 \\28,574.89 \\19,401.81 \\39,017.24 \\18,490.80 \\53,402.21 \\32,938.53 \\89,087.40 \\44,657.56 \\$	\$ 1,283,806.31 2,374,240.82 310,043.92 1,866,455.72 933,929.79 556,034.93 304,852.73 806,363.74 356,046.25 1,179,886.84 603,099.42 1,970,694.65 947,406.04			196,010.00 223,550.00 196,350.00 236,980.00 239,360.00 91,800.00 163,710.00 226,950.00 277,270.00 252,450.00 288,830.00	$\begin{array}{r} 386,762.90\\ 2,407,400.66\\ 1,203,380.40\\ 716,700.50\\ 390,941.10\\ 1,039,008.40\\ 457,681.90\\ 1,520,116.70\\ 762,545.20\\ 2,546,022.50\\ 1,228,321.10 \end{array}$		\$ 1,897,544.20 3,239,858.00 610,312.90 2,603,750.66 1,440,360.40 924,950.50 630,301.10 1,130,808.40 621,391.90 1,747,066.70 1,039,815.20 2,798,472.50 1,517,151.10	26,043,983, 4,276,460, 20,809,922, 11,084,531, 6,927,264, 4,356,616, 9,019,946, 4,573,395, 13,653,816, 7,638,937, 22,245,754, 11,545,692,
arasota Kennel Club, Inc	95 156			29,923.12 9,570.90 110,614.19 5 594,503.69	13,340,960.00 3,126,626.00 47,917,702.00 \$254,669,987.00	358,528.80 53,173.83 1,385,091.06 \$ 7,002,674.52	239,019.20 35,449.22 923,394.04 \$ 4,668,449.68	239,019.20 31,569.22 923,394.04 \$4,664,129.68	14,364.91 4,825.97 64,403.37 \$309,051.65 \$	43,096.49 14,479.42 193,211.65 927,180.57	923,951.72 149,068.56 3,600,108.35 \$18,165,989.79			236,300.00 139,910.00 297,160.00 \$3,511,860.00	271,424.15		1,431,396.00 411,334.15 4,914,130.20 \$26,958,643.91	11,015,535 2,575,794 39,514,077 \$210,139,856
IAI-ALAI FRONTONS Florida Jai-Alai, Inc Fronton, Inc Gandy Operating Co., Inc Miami Jai-Alai, Inc Monro Operating Co., Inc Volusia Jai-Alai, Inc FOTAL JAI-ALAI FRONTONS	105 78 105 105 128	122 78 105 105 174	165,074 \$ 169,238 156,099 527,604 399,032 220,897 1,637,944 \$	16,924.63 17,119.90 82,748.18 71,501.49 22,735.21	<pre>\$ 5,903,479.00 4,451,960.00 4,527,745.00 18,291,452.00 11,948,896.00 7,341,839.00 \$ 52,465,371.00</pre>	133,558.80 135,832.35 548,743.56 358,466.88 220,255.17	89,039.20 90,554.90 365,829.04 238,977.92 146,836.78		\$	7,797.29 7,576.22 29,613.76 22,043.29 10,993.06	\$ 321,155.81 247,319.92 251,083.37 1,026,934.54 690,989.58 400,820.22 \$ 2,938,303.44				12% \$ 708,417.48 534,235.20 543,329.40 2,194,974.24 1,433,867.52 881,020.68 \$ 6,295,844.52	7,794.91 7,575.66 29,610.87 22,023.68 10,986.64	542,030.11 550,905.06 2,224,585.11	3,679,534. 3,742,876. 15,122,680. 9,872,516. 6,071,746.
HARNESS RACING ASSOCIATIONS						3% Comm.	2% Comm.	2% Comm.		50%			50%		10%			
Yourist Attractions, Inc. IORSE RACING ASSOCIATIONS	90	90	288,841 \$	55,509.16	\$ 15,341,182.00	3% Comm.	5% Comm.	\$ 306,823.64	\$		\$ 1,218,435.29		\$89,042.92		\$ 1,534,118.20 7% Comm. & Flat Rate	-	\$ 1,534,118.20	\$ 12,555,094
Florida Downs, Inc. Gulfstream Park Racing Ass'n., Inc. Hialeah Race Course, Inc. Fropical Park, Inc. TOTAL HORSE TRACKS.	40 40 40 170	170 1	445,858 603,604 276,883 1,451,094 \$	149,946.71 199,858.29 85,407.55 459,689.00	\$ 8,795,639.00 54,358,369.00 77,799,958.00 37,041,430.00 \$177,995,396.00 \$500,471,936.00	1,630,751.07 2,333,998.74 1,111,242.90 \$ 5,225,992.71	2,717,918.45 3,889,997.90 1,852,071.50 \$ 8,509,987.85	\$4,970,953.32	\$ \$309,051.65 \$	299,585.51 453,347.95 204,091.23	\$ 280,090.57 4,798,201.74 6,877,202.88 3,252,813.18 \$15,208,308.37 \$37,531,036.89	299,585.29 453,347.75 204,091.07 \$1.012.638.04		\$3,511,860.00	\$ 1,119,345.85 3,805,085.83 5,445,997.06 2,592,900.10 \$12,963,328.84	\$86,589.25	\$ 1,119,345.85 3,805,085.83 5,445,997.06 2,592,900.10 \$12,963,328.84 \$47,838,524.72	45,605,442. 65,223,268. 31,077,033. \$149,270,809.
	Li E	n additi	ion to Grand	d Total Receip "E" for other	ts see			OTHER II Occupa Assume Color F Miscell TOTAL (NCOME: tional License ed Names Reg Registrations. aneous OTHER INCOM	sistrations	\$ 117,895.75 15,500.00 1,983.00 1,083.58 \$ 136,462.33 \$37,667,499.22							

FISCAL YEAR 1965-1966 SUMMARY OF RACING REVENUES

				1			SUMMA	ARY OF R	ACING I	REVENU	ES				
												TRUST FUND			TRACK/F
	ing	No. Per- form- ances Held	Paid Attend- ance	Tax on Attendance	Pari-Mutuel Handle		Net Commission & Sliding Scale on P/M Handle 2/17	2/17 of Net Commission on P/M Handle	Breakage 25%	Breakage 75%	TOTAL State Tax Revenue	Fla. Horse Racing Promotion Trust Fund - Breakage	Fla. Harness Horse Racing Promotion Trust Fund- Breakage	Dog Track Allowance Up to \$170 Per Race	Net Tra Comm, & S Scale 10/17
GREYHOUND RACING ASSOCIATIONS															
Associated Outdoor Clubs, Inc Biscayne Kennel Club, Inc Bonita-Ft. Myers Corporation Broward County Kennel Club, Inc Daytona Beach Kennel Club, Inc Jacksonville Kennel Club, Inc Jefferson County Kennel Club, Inc Miami Beach Kennel Club, Inc Orange Park Kennel Club, Inc Palm Beach Kennel Club, Inc Pensacola Greyhound Racing, Inc St. Petersburg Kennel Club, Inc Sanford-Orlando Kennel Club, Inc	102 99 105 94 105 111 48 83 105 104 105	102 116 105 130 112 133 48 88 123 152 138	384,314 \$ 621,876 135,977 524,145 299,250 162,453 113,868 239,062 110,150 425,731 224,434 661,777 260,581	39,835.90 66,602.46 14,188.18 59,050.15 31,017.45 16,245.30 11,667.83 27,035.02 11,015.00 44,602.84 25,400.52 69,696.25 28,038.58	$\begin{array}{c} 31,591,480.00\\ 5,182,629.00\\ 25,221,079.00\\ 13,427,804.00\\ 8,392,005.00\\ 5,280,102.00\\ 10,930,084.00\\ 5,539,819.00\\ 16,536,167.00\\ 9,256,452.00\\ \end{array}$	$\begin{array}{r} 913,154.40\\ 116,028.87\\ 721,668.33\\ 361,014.12\\ 215,010.15\\ 114,726.96\\ 311,702.52\\ 137,304.57\\ 456,035.01\\ 228,763.56\\ 763,806.75\\ \end{array}$	\$ 332,112.84 608,769.60 77,352.58 481,112.22 240,676.08 143,340.10 76,484.64 207,801.68 91,536.38 304,023.34 152,509.04 509,204.50 245,664.22	\$ 332,112.84 608,769.60 77,352.58 481,052.22 240,676.08 143,340.10 76,104.64 207,801.68 91,536.38 304,023.34 152,509.04 509,204.50 245,664.22	\$ 20,393.42 \$ 44,235.94 6,280.01 30,892.80 15,136.06 9,524.39 6,466.85 13,005.60 6,163.12 17,800.10 10,978.73 29,695.25 14,885.13	61,182.05 132,708.82 18,841.70 92,680.00 45,410.00 28,574.89 19,401.81 39,017.24 18,490.80 53,402.21 32,938.53 89,087.40 44,657.56	$\begin{array}{c} 310,043.92\\ 1,866,455.72\\ 933,929.79\\ 556,034.93\\ 304,852.73\\ 806,363.74\\ 356,046.25\\ 1,179,886.84\\ 603,099.42\\ 1,970,694.65\end{array}$			\$ 236,980.00 196,010.00 223,550.00 196,350.00 236,980.00 208,250.00 239,360.00 91,800.00 163,710.00 226,950.00 277,270.00 252,450.00 288,830.00	3,043,8 386,7 2,407,4 1,203,3 716,7 390,9 1,039,0 457,6 1,520,1 762,5 2,546,0
Sarasota Kennel Club, Inc Washington County Kennel Club, Inc West Flagler Associates, Ltd TOTAL GREYHOUND TRACKS	90 95 156	130 109 156	286,324 95,709 1,046,059	29,923.12 9,570.90 110,614.19	13,340,960.00 3,126,626.00	358,528.80 53,173.83 1,385,091.06 \$ 7,002,674.52	239,019.20 35,449.22 923,394.04 \$ 4,668,449.68	243,064.22 239,019.20 31,569.22 923,394.04 \$4,664,129.68	14,364.91 4,825.97 64,403.37	43,096.49 14,479.42 193,211.65 \$ 927,180.57	923,951.72 149,068.56			236,300.00 236,300.00 139,910.00 297,160.00 \$3,511,860.00	1,195,0 271,4 - 4,616,9 \$23,446,7
JAI-ALAI FRONTONS Florida Jai-Alai, Inc	105 78 105 105 128	122 78 105 105 174	165,074 \$ 169,238 156,099 527,604 399,032 220,897	16,924.63 17,119.90 82,748.18 71,501.49 22,735.21	4,451,960.00 4,527,745.00 18,291,452.00 11,948,896.00 7,341,839.00	133,558.80 135,832.35 548,743.56 358,466.88 220,255.17	89,039.20 90,554.90 365,829.04 238,977.92 146,836.78		1	50% 8,598.53 7,797.29 7,576.22 29,613.76 22,043.29 10,993.06	247,319.92 251,083.37 1,026,934.54 690,989.58 400,820.22				12% \$ 708, 534, 543, 2,194, 1,433, 881,
TOTAL JAI-ALAI FRONTONS	626	739	1,637,944 \$	228,412.74	\$ 52,465,371.00	\$ 1,573,961.13	\$ 1,049,307.42		4	\$ 86,622.15	\$ 2,938,303.44				\$ 6,295,8
HARNESS RACING ASSOCIATIONS Tourist Attractions, Inc.	90	90	288.841 \$	55.509.16	\$ 15,341,182.00	3% Comm. \$ 460,235.46	2% Comm. \$ 306.823.64	2% Comm. \$ 306,823.64	9	50% 89.043.39	\$ 1,218,435.29		50% \$89,042.92		10% \$ 1,534,1
HORSE RACING ASSOCIATIONS Florida Downs, Inc	50 40 40 40	50 40 40 40	124,749 \$ 445,858 603,604 276,883 1 451 094 \$	24,476.45 149,946.71 199,858.29 85,407.55 459,689.00	\$ 8,795,639.00 54,358,369.00 77,799,958.00 37,041,430.00 \$177,995,396.00	3% Comm. & Flat Rate \$ 150,000.00 1,630,751.07 2,333,998.74 1,111,242.90 \$ 5,225,992,71	5% Comm. & Flat Rate \$ 50,000.00 2,717,918.45 3,889,997.90 1,852,071.50 \$ 8,509.987.85		4	50% 55,614.12 299,585.51 453,347.95 204,091.23 \$1,012,638,81	\$ 280,090.57 4,798,201.74 6,877,202.88 3,252,813.18 \$15,208,308.37	299,585.29 453,347.75 204,091.07 \$1.012.638.04		\$3,511,860.00	7% Cor & Flat \$ 1,119,3 3,805,0 5,445,9 2,592,9 \$12,963,3
	I	in addit	tion to Grand s "D" and "	i Total Recei 'E" for othe	pts see	3		OTHER I Occupa Assum Color Miscel TOTAL		es gistrations ME	\$ 117,895.75 15,500.00 1,983.00 1,083.58		* "		

Exhibit "C"

Exhibit "C" FISCAL YEAR 1965-1966 SUMMARY OF RACING REVENUES

			-															
												TRUST FUND	REVENUES		TRACK/FRONTO	N REVENUE	S	
ENUE	No. Rac- ing Days	No. Per- form- ances Held	Paid Attend- ance	Tax on Attendance	Pari-Mutuel Handle	& Sliding Scale	Net Commission & Sliding Scale on P/M Handle 2/17	2/17 of Net Commission on P/M Handle	Breakage 25%	Breakage 75%	TOTAL State Tax Revenue	Fla, Horse Racing Promotion Trust Fund – Breakage	Fla. Harness Horse Racing Promotion Trust Fund- Breakage	Dog Track Allowance Up to \$170 Per Race	Net Track Comm. & Sliding Scale 10/17	Fronton Breakage	Total Track Revenue From P/M Handle	Distributed to Public From P/M Handle
TATIONS																		
Inc	102 99 105 94 105 111 48 83 105	102 116 105 130 112 133 48 88 123	384,314 \$ 621,876 135,977 524,145 299,250 162,453 113,868 239,062 110,150 425,731 224,434	39,835.90 66,602.46 14,188.18 59,050.15 31,017.45 16,245.30 11,667.83 27,035.02 11,015.00 44,602.84 25,400.52	<pre>\$ 17,999,642.00 31,591,480.00 5,182,629.00 25,221,079.00 13,427,804.00 8,392,005.00 5,280,102.00 10,930,084.00 5,539,819.00 16,536,167.00 9,256,452.00</pre>	\$ 498,169.26 913,154.40 116,028.87 721,668.33 361,014.12 215,010.15 114,726.96 311,702.52 137,304.57 456,035.01 228,763.56	\$ 332,112.84 608,769.60 77,352.58 481,112.22 240,676.08 143,340.10 76,484.64 207,801.68 91,536.38 304,023.34 152,509.04	\$ 332,112.84 608,769.60 77,352.58 481,052.22 240,676.08 143,340.10 76,104.64 207,801.68 91,536.38 304,023.34 152,509.04	\$ 20,393.42 \$ 44,235.94 6,280.01 30,892.80 15,136.06 9,524.39 6,466.85 13,005.60 6,163.12 17,800.10 10,978.73	61,182.05 132,708.82 18,841.70 92,680.00 45,410.00 28,574.89 19,401.81 39,017.24 18,490.80 53,402.21 32,938.53	<pre>\$ 1,283,806.31 2,374,240.82 310,043.92 1,866,455.72 933,929.79 556,034.93 304,852.73 806,363.74 356,046.25 1,179,886.84 603,099.42</pre>			196,010.00 223,550.00 196,350.00 236,980.00 208,250.00 239,360.00 91,800.00 163,710.00 226,950.00 277,270.00	762,545.20		\$ 1,897,544.20 3,239,858.00 610,312.90 2,603,750.66 1,440,360.40 924,950.50 630,301.10 1,130,808.40 621,391.90 1,747,066.70 1,039,815.20	26,043,983.64 4,276,460.36 20,809,922.77 11,084,531.26 6,927,264.87 4,356,616.00 9,019,946.88 4,573,395.85 13,653,816.30 7,638,937.90
nc Inc ab, Inc KS	105 105 90 95 156	138 159 130 109 156	661,777 260,581 286,324 95,709 1,046,059 5,591,710 \$	69,696.25 28,038.58 29,923.12 9,570.90 110,614.19	26,945,225.00 13,982,211.00 13,340,960.00 3,126,626.00 47,917,702.00	763,806.75 368,496.33 358,528.80 53,173.83 1,385,091.06 \$7,002,674.52	509,204.50 245,664.22 239,019.20 35,449.22 923,394.04 \$ 4,668,449.68	509,204.50 245,664.22 239,019.20 31,569.22 923,394.04 \$4,664,129.68	29,695.25 14,885.13 14,364.91 4,825.97 64,403.37	89,087.40 44,657.56 43,096.49 14,479.42 193,211.65	1,970,694.65 947,406.04 923,951.72 149,068.56 3,600,108.35 \$18,165,989.79			252,450.00 288,830.00 236,300.00 139,910.00 297,160.00 \$3,511,860.00	271,424.15 4,616,970.20 \$23,446,783.91		2,798,472.50 1,517,151.10 1,431,396.00 411,334.15 4,914,130.20 \$26,958,643.91	22,245,754.10 11,545,692.44 11,015,535.40 2,575,794.19 39,514,077.64 \$210,139,856.99
	105 105 78 105 105 128 626	122 78 105 105 174	165,074 \$ 169,238 156,099 527,604 399,032 220,897 1,637,944 \$	16,924.63 17,119.90 82,748.18 71,501.49 22,735.21	\$ 5,903,479.00 4,451,960.00 4,527,745.00 18,291,452.00 11,948,896.00 7,341,839.00 \$ 52,465,371.00	3% Comm. \$ 177,104.37 133,558.80 135,832.35 548,743.56 358,466.88 220,255.17 \$ 1,573,961.13	89,039.20 90,554.90 365,829.04 238,977.92 146,836.78		\$	50% 8,598.53 7,797.29 7,576.22 29,613.76 22,043.29 10,993.06 86,622.15	\$ 321,155.81 247,319.92 251,083.37 1,026,934.54 690,989.58 400,820.22 \$ 2,938,303.44			*	12% \$ 708,417.48 534,235.20 543,329.40 2,194,974.24 1,433,867.52 881,020.68 \$ 6,295,844.52	7,794.91 7,575.66 29,610.87 22,023.68 10,986.64	542,030.11 550,905.06 2,224,585.11	3,679,534.6 3,742,876.4 15,122,680.5 9,872,516.7 6,071,746.6
TIONS						3% Comm.	2% Comm.	2% Comm.		50%		4	50%		10%			
 NS	90 50	90	288,841 \$		\$ 15,341,182.00 \$ 8,795,639.00	\$ 460,235.46 3% Comm. & Flat Rate	\$ 306,823.64 5% Comm. & Flat Rate	\$ 306,823.64	\$		\$ 1,218,435.29 \$ 280,090.57	50%	\$89,042.92		\$ 1,534,118.20 7% Comm. & Flat Rate \$ 1,119,345.85		\$ 1,534,118.20 \$ 1,119,345.85	
n., Inc	40 40 40 170	40 40 40 170	445,858 603,604 276,883 1.451.094 \$	149,946.71 199,858.29 85,407.55 459,689.00	54,358,369.00 77,799,958.00 37,041,430.00 \$177,995,396.00	1,630,751.07 2,333,998.74 1,111,242.90 \$ 5,225,992.71	2,717,918.45 3,889,997.90 1,852,071.50 \$ 8,509,987.85			299,585.51 453,347.95 204,091.23	4,798,201.74 6,877,202.88 3,252,813.18 \$15,208,308,37	299,585.29 453,347.75 204,091.07 \$1.012.638.04			3,805,085.83 5,445,997.06 2,592,900.10 \$12,963,328.84	000 500 00	3,805,085.83 5,445,997.06 2,592,900.10 \$12,963,328.84	45,605,442.85 65,223,268.60 31,077,033.20 \$149,270,809.75
KONTONS	. 1	In addit	tion to Grand s "D" and '	1,338,114.59 1 Total Receir "E" for other		\$14,262,863.82	\$14,534,568.59	OTHER I Occups Assum Color Miscel TOTAL	\$309,051.65 INCOME: ational License ned Names Reg Registrations. Ilaneous OTHER INCOI TOTAL REVEN	es nistrations ME	\$ 117,895.75 15,500.00		\$89,042.92	\$3,511,860.00	544,240,075.47	\$60,089.20	\$\$1,030,324.72	\$710,000,000.02

ES	*	TRACK/FRONTO	N REVENUE	S	
rness acing tion und- age	Dog Track Allowance Up to \$170 Per Race	Net Track Comm. & Sliding Scale 10/17	Fronton Breakage	Total Track Revenue From P/M Handle	Distributed to Public From P/M Handle
	\$ 236,980.00 196,010.00 223,550.00 196,350.00 236,980.00 208,250.00 239,360.00 91,800.00 163,710.00 226,950.00 277,270.00 252,450.00 288,830.00 236,300.00 139,910.00 297,160.00	\$ 1,660,564.20 3,043,848.00 386,762.90 2,407,400.66 1,203,380.40 716,700.50 390,941.10 1,039,008.40 457,681.90 1,520,116.70 762,545.20 2,546,022.50 1,228,321.10 1,195,096.00 271,424.15 4,616,970.20	Ť	\$ 1,897,544.20 3,239,858.00 610,312.90 2,603,750.66 1,440,360.40 924,950.50 630,301.10 1,130,808.40 621,391.90 1,747,066.70 1,039,815.20 2,798,472.50 1,517,151.10 1,431,396.00 411,334.15 4,914,130.20	\$ 14,858,127.39 26,043,983.64 4,276,460.36 20,809,922.77 11,084,531.26 6,927,264.87 4,356,616.00 9,019,946.88 4,573,395.85 13,653,816.30 7,638,937.90 22,245,754.10 11,545,692.44 11,015,535.40 2,575,794.19 39,514,077.64
	\$3,511,860.00	\$23,446,783.91		\$26,958,643.91	\$210,139,856.99
)		12% 708,417.48 534,235.20 543,329.40 2,194,974.24 1,433,867.52 881,020.68 \$ 6,295,844.52	50% \$ 8,597.49 7,794.91 7,575.66 29,610.87 22,023.68 10,986.64 \$86,589.25	<pre>\$ 717,014.97 542,030.11 550,905.06 2,224,585.11 1,455,891.20 892,007.32 \$ 6,382,433.77</pre>	<pre>\$ 4,882,691.55 3,679,534.60 3,742,876.47 15,122,680.53 9,872,516.71 6,071,746.67 \$ 43,373,046.53</pre>
2 00		10%		0 1 504 110 00	# 10 FEE 004 RE
2.92		\$ 1,534,118.20 7% Comm. & Flat Rate \$ 1,119,345.85 3,805,085.83 5,445,997.06 2,592,900.10		\$ 1,119,345.85 3,805,085.83 5,445,997.06 2,592,900.10	45,605,442.85 65,223,268.60 31,077,033.20
0.00	AD 511 000 00	\$12,963,328.84	200 500 DE	\$12,963,328.84	\$149,270,809.75
2.92	\$3,511,860.00	\$44,240,075.47	\$86,589.25	\$47,838,524.72	\$415,338,808.02

 $\tau_{1}=-2$

.

Exhibit "D"

FLORIDA STATE RACING COMMISSION

FROM EXTRA DAYS OF RACING FOR SCHOLARSHIP FUND-BOARD OF REGENTS.

	5 5 3 6 5 5
Associated Outdoor Clubs, Inc\$	9,814.91
Biscayne Kennel Club, Inc	16,071.32
Bonita-Fort Myers Corporation	2,761.93
Broward County Kennel Club, Inc	13,336.20
Daytona Beach Kennel Club, Inc	6,009.43
Florida Downs, Inc	6,442.91
Florida Jai-Alai, Inc	2,431.38
Fronton, Inc	2,289.65
Gandy Operating Co., Inc	5,423.25
Gulfstream Park Racing Association, Inc	89,084.94
Gulfstream Park Racing Association, Inc. (for Hialeah)	69,733.80
Jacksonville Kennel Club, Inc	3,226.82
Jefferson County Kennel Club, Inc	3,051.99
Miami Beach Kennel Club, Inc	19,929.60
Miami Jai-Alai, Inc	18,681.87
Monro Operating Company, Inc.	10,934.57
Orange Park Kennel Club, Inc	5,853.11
Palm Beach Kennel Club, Inc	13,209.09
Pensacola Greyhound Racing, Inc	3,521.45
St. Petersburg Kennel Club, Inc	25,118.12
Sanford-Orlando Kennel Club, Inc	3,501.26
Sarasota Kennel Club, Inc	11,063.00
Tourist Attractions, Inc.	10,810.30
Tropical Park, Inc.	53,450.14
Volusia Jai-Alai, Inc	3,100.00
Washington County Kennel Club, Inc.	822.17
West Flagler Associates, Ltd.	52,767.82
Total Receipts Held for Scholarship Fund	

Exhibit "E"

FLORIDA STATE RACING COMMISSION FROM ESCHEATED PARI-MUTUEL TICKETS FOR PRINCIPAL STATE SCHOOL FUND

	From 1963-64 Season	From 1964-65 Season	From 1965-66 Season	Grand Total	
Associated Outdoor Clubs, Inc	\$	\$ 14,890.50	\$		
Biscayne Kennel Club, Inc.		19,200.20			
Bonita-Ft. Myers Corporation		4,309.10			
Broward County Kennel Club, Inc.		22,256.10			
Daytona Beach Kennel Club, Inc	12,891.90				
Florida Greyhound Racing, Inc.	10,018.80	10,578.70	1,490.80		
Florida Downs, Inc.		8,035.30			
Florida Jai-Alai, Inc		5,797.40			
Fronton, Inc		4,475.80			
Gandy Operating Company, Inc.		5,340.90			
Gulfstream Park Racing Association, Inc.		31,957.90			
Hialeah Race Course, Inc		49,863.10			
Jacksonville Kennel Club, Inc.		6,211.00			
Jefferson County Kennel Club, Inc	3,626.90				
Miami Beach Kennel Club, Inc		28,324.00			
Miami Jai-Alai, Inc		16,059.90			
Monro Operating Company, Inc.		15,233.80			
Orange Park Kennel Club, Inc		5,932.40			
Palm Beach Kennel Club, Inc		14,817.70			
St. Petersburg Kennel Club, Inc		22,728.30			
Sanford-Orlando Kennel Club, Inc		8,880.00			
Sarasota Kennel Club, Inc	9,525.50				
Tourist Attractions, Inc.		19,727.70			
Tropical Park, Inc.		14,080.80			
Volusia Jai-Alai, Inc	5,962.40				
Washington County Kennel Club, Inc.		4,594.30			
West Flagler Associates, Ltd	29,538.60	18,780.40			
Total Receipts Held for School Fund	\$ 71,564.10	\$352,075.30	\$ 1,490.80	\$425,130.20	

Exhibit "F"

FLORIDA STATE RACING COMMISSION

STATEMENT OF RECEIPTS AND DISBURSEMENTS OF THE FLORIDA HORSE RACING PROMOTION TRUST FUND

July 1, 1965 to June 30, 1966

RECEIPTS

SOURCES

Florida Downs, Inc	 	 \$	55,613.93
Gulfstream Park Racing Association, Inc.	 	 	299,585.29
Hialeah Race Course, Inc	 	 	453,347.75
Tropical Park, Inc	 	 	204,091.07
Total Funds Available	 	 \$1	,012,638.04

EXPENDITURES

APPLICATION

F	Payment of Awards:	
	Florida Downs, Inc	101,263.80
	Gulfstream Park Racing Association, Inc.	303,791.41
	Hialeah Race Course, Inc	253,159.51
	Tropical Park, Inc.	354,423.32
	Total Awards Paid	,012,638.04

Exhibit "G"

FLORIDA STATE RACING COMMISSION RACING REVENUE COLLECTED BY GEOGRAPHIC LOCATION

BROWARD COUNTY Broward County Kennel Club, Inc \$1,868,426.72 Gulfstream Park Racing Assoc., Inc 4,802,485.49 Monro Operating Co., Inc 692,892.08 Tourist Attractions, Inc 1,240,109.04	\$ 8,603,913.33	22.84%
CLAY COUNTY Orange Park Kennel Club, Inc	357,034.50	.95
DADE COUNTY General Office-Misc. Receipts \$ 1,421.83 Biscayne Kennel Club, Inc. \$ 2,376,289.82 Hialeah Race Course, Inc. \$ 6,888,276.88 Miami Beach Kennel Club, Inc. \$ 807,792.24 Miami Jai-Alai, Inc. \$ 1,029,267.79 Tropical Park, Inc. \$ 3,300,842.93 West Flagler Associates, Ltd. \$ 3,605,146.10	18,009,037.59	47.81
DUVAL COUNTY Jacksonville Kennel Club, Inc	556,389.93	1.48
ESCAMBIA COUNTY Pensacola Greyhound Racing, Inc	605,562.42	1.61
HILLSBOROUGH COUNTY Associated Outdoor Clubs, Inc \$1,285,609.56 Florida Downs, Inc	1,828,969.25	4.86
JEFFERSON COUNTY Jefferson County Kennel Club, Inc	306,493.73	.81
LEE COUNTY Bonita-Ft. Myers Corporation	310,958.67	.82
PALM BEACH COUNTY The Fronton, Inc. \$ 248,125.92 Palm Beach Kennel Club, Inc. \$ 1,182,244.09	1,430,370.01	3.80
PINELLAS COUNTY St. Petersburg Kennel Club, Inc	1,972,496.40	5.24
SARASOTA COUNTY Sarasota Kennel Club, Inc.	926,424.72	2.46
SEMINOLE COUNTY Florida Jai-Alai, Inc	1,270,993.10	3,37
VOLUSIA COUNTY Daytona Beach Kennel Club, Inc \$ 936,383.29 Volusia Jai-Alai, Inc 402,003.72	1,338,387.01	3.55
WASHINGTON COUNTY Washington County Kennel Club, Inc Total Fiscal Year Receipts	150,468.56 \$37,667,499.22	.40 100.00%
Note: Above figures include license accounts		

Note: Above figures include license accruals.

Exhibit "H"

OFFICERS AND DIRECTORS OF PERMIT HOLDERS

HORSE TRACKS

FLORIDA DOWNS, INC. P. O. Box "E" Oldsmar, Florida

Officers

Dr. Leonard S. Annis, President A. Byrne Litschgi, Secretary-Treasurer

Directors

Dr. Leonard S. Annis

Morton L. Annis

A. Byrne Litschgi

GULFSTREAM PARK RACING ASSOCIATION, INC. Hallandale, Florida

Officers

James Donn, Jr., President Frank J. Pepper, Jr., Vice President Arthur I. Appleton, Vice President William P. Mooty, Vice President Harry L. Freyn, Vice President Fred C. Flipse, Secretary-Treasurer

Directors

Arthur I. Appleton David A. Canel James Donn James Donn, Jr. M. E. Cunningham Fred C. Flipse Harry L. Freyn Maurice A. Hutcheson William P. Mooty Harrison Eiteljorg Frank J. Pepper, Jr. F. O. Ratigan

HIALEAH RACE COURSE, INC. P. O. Box 158, Hialeah, Florida

Officers

Eugene Mori, Chairman of the Board Eugene E. Mori, President & Treasurer W. H. Donovan, Vice President and Secretary William C. Fisher, Assistant Secretary

Directors

Eugene Mori Eugene E. Mori W. H. Donovan Daniel F. Rice Fred W. Hooper Frank M. Folsom Harry Hood Bassett Michael G. Phipps Charles P. Lykes P. A. B. Widener, III

TROPICAL PARK, INC. P. O. Box 7007, Miami 55, Florida

Officers

Saul Silberman, President Irene P. Ingle, Vice President Elmer F. Vickers, Assistant Secretary

Directors

Saul Silberman Irene P. Ingle Stanley James Silverman

Wm. B. MacDonald, Jr. Joseph H. Tyroler

HARNESS TRACK

TOURIST ATTRACTIONS, INC. 1800 S. W. 3 Street, Pompano Beach, Florida

Officers

Frederick L. Van Lennep, President & Treasurer A. J. Musselman, Jr., Secretary Perrine Palmer, Jr., Assistant Secretary

Directors

Frederick L. Van Lennep A. J. Musselman, Jr. Perrine Palmer, Jr. Marion E. Sibley

GREYHOUND TRACKS

ASSOCIATED OUT-DOOR CLUB, INC. P. O. Box 8096, Tampa 4, Florida

Officers

Wm. H. Johnston, Sr., President and Managing Director John H. Hater, Vice President

James Patton, Treasurer

Robert E. Hater, Assistant Secretary

R. J. Hart, Secretary

Directors

Wm. H. Johnston, Sr. R. J. Hart John H. Hater Robert E. Hater Harry J. Hater, Jr. James Patton C. W. Bidwill, Jr.

BISCAYNE KENNEL CLUB, INC. 817 Dade Federal Building, Miami, Florida

Officers

James C. Knight, President Ellen K. Whiteside, Vice President & Secretary Charles N. Leigh, 2nd Vice President Elizabeth D. Grisillo, Assistant Secretary

Directors

James C. Knight Ellen K. Whiteside Louise K. Adams M. Luther Mershon Robert M. McDanald Jack Q. Cleveland Charles N. Leigh Charles E. Jordan

BONITA-FORT MYERS CORPORATION P. O. Box 198, Bonita Springs, Florida

Officers

George E. Allen, President John Waltman, Vice President Paul Wedeles, Secretary & Treasurer

Directors

John Waltman

Paul Wedeles

George E. Allen

BROWARD COUNTY KENNEL CLUB, INC. Hollywood, Florida

Officers

William J. Syms, Jr., President Thomas M. Lynch, III, Vice President James J. Dick, Jr., Treasurer Elizabeth V. Syms, Vice President E. O. McCurry, Secretary

Directors

Thomas M. Lynch, III C. H. Landefeld, Jr. E. O. McCurry William J. Syms, Jr.

DAYTONA BEACH KENNEL CLUB, INC. P. O. Box 2360, Daytona Beach, Florida

Officers

John G. Masoni, President & Treasurer Joseph C. Lombardo, Vice President M. J. Laronge, Secretary Carl J. Lombardo, 2nd Vice President F. D. Littlefield, Assistant Secretary

J. M. Jacobs, Assistant Treasurer

Directors

John G. Masoni Carl J. Lombardo Joseph C. Lombardo

Jeremy M. Jacobs Marvin J. Laronge

JACKSONVILLE KENNEL CLUB, INC. P. O. Box 1895, Jacksonville, Florida

Officers

Wm. H. Johnston, Sr., President James J. Patton, Vice President Robert J. Hart, Sr., Secretary-Treasurer D. W. Howell, Assistant Secretary-Treasurer

Directors

Robert J. Hart, Sr. Wm. H. Johnston, Jr. Wm. H. Johnston, Sr. James J. Patton John Patton, Jr. John A. Rush D. W. Howell

JEFFERSON COUNTY KENNEL CLUB, INC. P. O. Box 400, Monticello, Florida

Officers

Steve Andris, President and General Manager M. Howard Williams, Vice President Stuart Simpson, Second Vice President Andy Andris, Secretary-Treasurer

Directors

Andy Andris Steve Andris Fred E. Deeb W. C. Hawkins Stuart Simpson M. Howard Williams

MIAMI BEACH KENNEL CLUB, INC. 33 Collins Avenue, Miami Beach, Florida

Officers

Wm. H. Johnston, Sr., PresidentWm. H. Johnston, Jr., SecretaryJames J. Patton, Vice PresidentC. W. Bidwill, Jr., TreasurerCarl T. Hoffman, Assistant Secretary

Directors

C. W. Bidwill, Jr. William E. Gardner Carl T. Hoffman James J. Patton Wm. H. Johnston, Jr. Wm. H. Johnston, Sr. Frank R. Anderson

ORANGE PARK KENNEL CLUB, INC. P. O. Box 1895, Jacksonville, Florida

Officers

Wm. H. Johnston, Sr., President

James J. Patton, Vice President John A. Rush, Vice President

D. W. Howell, Secretary Wm. H. Johnston, Jr., Treasurer

Directors

D. W. Howell Wm. H. Johnston, Jr. Wm. H. Johnston, Sr. James J. Patton

John Patton, Jr. John A. Rush

PALM BEACH KENNEL CLUB, INC. P. O. Box 790, West Palm Beach, Florida

Officers

John E. Boggiano, President Joseph C. Lombardo, Vice President

John G. Masoni, Secretary- Treasurer Carl J. Lombardo, Assistant Secretary

Directors

John E. Boggiano Joseph C. Lombardo Norma Boggiano John G. Masoni

PENSACOLA GREYHOUND RACING, INC. P. O. Box 803, Pensacola, Florida

Officers

Carl T. Johnson, President James H. Look, Vice President

Directors

Carl T. Johnson James H. Look

Kenneth Fulghum, Jr. Dr. Thomas F. Carney Joshua Segal

Dr. Thomas Carney, Treasurer

Kenneth Fulghum, Jr., Secretary

SANFORD-ORLANDO KENNEL CLUB, INC. Longwood, Florida

Officers

Mr. Jack Ledoux, Secretary Mrs. Katherine M. Nichols, President Miss Mary M. Kelly, Vice President & Treasurer Miss Catherine M. Kelly, Assistant Secretary

Directors

Mrs. Katherine M. Nichols

Mr. Jerry Collins

Jack G. Collins, Vice President

SARASOTA KENNEL CLUB, INC. 5400 Bradenton Road, Sarasota, Florida

Miss Mary M. Kelly

Officers

Gus V. Widen, President

Jerry Collins, Secretary- Treasurer

Directors

Lola Collins

Gus V. Widen Elon C. Robison

Jerry Collins Jack G. Collins

ST. PETERSBURG KENNEL CLUB, INC. 10490 Gandy Boulevard, St. Petersburg, Florida

Officers

A. V. Weaver, President

A. D. Weaver, Vice President Otto L. Weaver, Secretary-Treasurer

Directors

Joyce W. Brooks Paul A. Laughner

Glenn E. Loughridge Otto L. Weaver

A. D. Weaver A. V. Weaver

WASHINGTON COUNTY KENNEL CLUB, INC. Ebro, Florida

Officers

Tom D. Trulis, President

A. L. Dunn, Vice President Stratton Demetre, Secretary

Directors

A. L. Dunn Harry Edwards M. Huggins

Tom D. Trulis E. Watford

Sidney Lefcourt

David Hecht

WEST FLAGLER ASSOCIATES, LTD. P. O. Box 35-460, Miami 35, Florida

General Partners

Isadore Hecht Florence Hecht

Limited Partners

- Sidney Lefcourt Jack B. Cooper Mrs. M. W. Bossen I. E. Hecht Marshall Feuer Rosalyn Grossman The Grossman Corporation
 - The Hecht Corporation The Florence Hecht Corporation Isabelle H. Amdur The Isabelle Corporation Barbara Hecht Corp. The David Corporation The Sylsyl Corporation The G.M.S. Corporation

Louis Grossman Samuel Gordon **Gus** Feuer Harold Kassewitz Stanley C. Myers

JAI-ALAI

FLORIDA JAI-ALAI, INC. P. O. Box 107, Fern Park, Florida

Officers

Stephen A. Calder, President & Treasurer Norman E. Stabell, Executive Vice President R. B. Wall, Jr., Secretary

Directors

Stephen A. Calder Norman E. Stabell

R. B. Wall, Jr. John A. Burton, IV

Nick P. Christos Joseph M. Murasko

THE FRONTON, INC. 1415 West 45 Street, West Palm Beach, Florida

Officers

James L. Kirkland, Secretary Arthur W. Silvester, President E. A. Kettel, Treasurer William A. Lord, Vice President Eduardo Rodriquez, Assistant Secretary

Directors

James L. Kirkland

Arthur W. Silvester

William A. Lord

GANDY OPERATING COMPANY, INC. P. O. Box 13485, Tampa, Florida

Officers

Frank J. Kraemer, President Bernard Chauncey, 1st Vice President and Treasurer Bernard I. Binder, 2nd Vice President Saul Leopold, Assistant Treasurer Robert Kraemer, Secretary Samuel Morris, Assistant Vice President Alexander S. Gordon, Assistant Secretary

Directors

Frank J. Kraemer Bernard Chauncey

Saul Leopold Bernard I. Binder Alexander S. Gordon Samuel Morris

MIAMI JAI-ALAI, INC. 3500 N. W. 37 Avenue, Miami 42, Florida

Officers

Richard I. Berenson, President Benjamin A. Trustman, Treasurer & Secretary Samuel Pinanski, Chairman of the Board & Vice President

Directors

Samuel Pinanski Reuben B. Gryzmish

R. A. McAndrews

Clare M. McAndrews

William C. Worley Benjamin A. Trustman Richard I. Berenson Louis S. Weinberg

MONRO OPERATING COMPANY, INC. P. O. Box 96, Dania, Florida,

Officers

R. A. McAndrews, President H. L. Manushaw, Treasurer Clare M. McAndrews, Vice President E. E. Brackebush, Assistant Secretary Lee M. Worley, Secretary

Directors

Lee M. Worley

H. L. Manushaw E. E. Brackebush

VOLUSIA JAI-ALAI, INC. P. O. Box 1468, Daytona Beach, Florida

Officers

Arthur W. Silvester, President Philip Blank, Secretary & Comptroller William A. Lord, Treasurer

Vance Schwartz, Chairman of the Board, Director, & Vice President

Directors

William A. Lord

Arthur W. Silvester David Buch

Philip Blank Vance Schwartz

ASSOCIATED OUTDOOR CLUBS, INC.

Dog Track - Tampa

105 Racing Days - September 2, 1965 to January 4, 1966, Incl. - 129 Performances

Pari-Mutuel Handle	ξ.											.\$17,999,642.00
Average Performance												
Average Wager per Capita	λ,				+							
(Deced on		×1	 -1	 _	1	 24	1.00	÷	-	- 1		

(Based on Taxable Admissions)

STATE REVENUE

	3/17 of Net Commission (Counties)				.1	498,169.26
	2/17 of Net Commission (Old Age Assistance).			1		332,112.84
	2/17 of Net Commission (Counties)					
	25% of Breaks (Counties)			.,		20,393.42
	75% of Breaks (Old Age Assistance)					61,182.05
	Admission Tax (Counties)					
					-	1,283,806.31
27	Occupational Licenses (Counties)	h	• •		•	1,803.25
1	Total State Revenue					1,285,609.56
						the second se

Total Paid Attendance	384,314
Average Paid Attendance per Performance	2,979
Net Commission = 17% of P - M Handle less \$170.00	
Track Allowance per Race	

TRACK REVENUE

1394 Races @ \$170.00 Allowance per Race	.\$ 236,980.00
10/17 of Net Commission	
Total Track Revenue (10.54%)	.\$ 1,897,544.20
Distributed to Public from P-M Handle (82.55%)	
Distributed to Public from Track for Minus Pool	. 11.81
Total Distributed to Public	.\$14,858,139.20
Percentage of Daily Double to Total Pool	. 9.10%
Percentage of Quiniela to Total Pool	. 75.95%
Percentage of Breaks to Total Pool	

Pool	Amount	\$10.00	Wagers	\$5.00	Wagers	\$2.00	Wagers
Classification	Wagered	Number	Amount	Number	- Amount	Number	Amount
Daily Double	\$ 1,638,168.00	_	\$ -	_	s –	819,084	\$ 1,638,168.00
Quiniela	13,670,662.00	92,632	926,320.00	-	-	6,372,171	12,744,342.00
Win	1,200,669.00	-	-	101,281	506,405.00	347,132	694,264.00
Place	796,829.00	-	-	49,507	247,535.00	274,647	549,294.00
Show	693,314.00	-	-	28,562	142,810.00	275,252	550,504.00
TOTAL	\$17,999,642.00	92,632	\$926,320.00	179,350	\$896,750.00	8,088,286	\$16,176,572.00

Closed December 24, 1965 (night).

Totals for Board of Regents Day, September 7; Charity Matinee and Evening, October 5; University of Tampa Athletic Day, November 3 and University of Tampa Academic Day, December 1, not included above.

BISCAYNE KENNEL CLUB, INC.

Dog Track - Miami

Pari-Mutuel Handle	\$31,591,480.00
Average Performance	
Average Wager per Capita	
(Based on Taxable Admissions)	

STATE REVENUE

Daily Double..... Twin Double..... Perfecta.... Quiniela.

3/17 of Net Commission (Counties)\$ 9	13,154.40
2/17 of Net Commission (Old Age Assistance) 6	08,769.60
2/17 of Net Commission (Counties)	08,769.60
25% of Breaks (Counties).	44,235.94
75% of Breaks (Old Age Assistance) 1	32,708.82
	66,602.46
\$ 2.3	74,240.82
	· · · · · · · · · · · · · · · ·
Assumed Names (Counties)	50.00
Total State Revenue	76.289.82
	2/17 of Net Commission (Old Age Assistance)

Total Paid Attendance	621,876
Average Paid Attendance per Performance	6,097
Net Commission = 17% of P - M Handle less \$170.00	
Track Allowance ber Race	

TRACK REVENUE

		TIMME TO THE	11010					
154.40	1,153 Races	@ \$170.00 Allowanc	e per Race	\$ 196,010.00				
769.60	10/17 of Net	Commission		3,043,848.00				
769.60								
235.94	Total Track	Revenue (10.26%) .		\$ 3,239,858.00				
708.82								
602.46	Distributed t	o Public from P-M	Handle (82.44%) .	\$26,043,983.64				
		o Public from Track						
240.82								
999.00	Total Distrib	outed to Public		\$26,047,874.20				
50.00				the state of the s				
	Percentage of	of Daily Double to To	otal Pool	4.82%				
289.82	Percentage of	of Twin Double to To	tal Pool	3.06%				
	Percentage of	of Perfecta to Total	Pool	7.77%				
	Percentage of	of Quiniela to Total 1	Pool	64.96%				
	Percentage of	of Breaks to Total P						
Amount	\$10.0	0 Wagers	\$2.00) Wagers				
Wagered	Number	Amount	Number	Amount				
\$ 1,521,502.00	18,651	\$ 186,510.00	667,496	\$ 1,334,992.00				
965,568.00	23,801	238,010.00	363,779	727,558.00				
2,454,010.00	52,706	527,060.00	963,475	1,926,950.00				
20,523,400.00	411,799	4,117,990.00	8,202,705	16,405,410.00				
3,153,902.00	146,647	1,466,470.00	843,716	1,687,432.00				
1,613,116.00	52,579	525,790.00	543,663	1,087,326.00				
1,359,982.00	39,849	398,490.00	480,746	961,492.00				
31,591,480.00	746,032	\$7,460,320.00	12,065,580	\$24,131,160.00				

Closed June 8, 1966.

Pool Classification

28

Totals for Board of Regents Day, January 26; Miami-Dade Junior College Day, January 27; Charity Days, December 24 and 31, not included above.

BONITA-FORT MYERS CORPORATION

Dog Track - Bonita Springs

99 Racing Days - December 27, 1965 to April 25, 1966, Incl. - 116 Performances

Pari-Mutuel Handle												\$5,182,629.00
Average Performance												
Average Wager per Capita.				•			*		÷	*	•	38.11

(Based on Taxable Admissions)

STATE REVENUE

3/17 of Net Commission (Counties)\$	116,028.87
2/17 of Net Commission (Old Age Assistance)	77,352.58
2/17 of Net Commission (Counties)	77,352.58
25% of Breaks (Counties)	6,280.01
75% of Breaks (Old Age Assistance)	18,841.70
Admission Tax (Counties)	14,188.18
\$	310,043.92
Occupational Licenses (Counties)	914.75
Total State Revenue	310,958.67
	the second se

'otal Paid Attendance	135,977
verage Paid Attendance per Performance	1,172
Net Commission = 17% of P-M Handle less \$170.00	

Track Allowance per Race

TRACK REVENUE

1,315 Races @	\$170.00 Allowance	per Race		\$ 223,550.00
	mmission			386,762.90
Total Track Re	venue (11.78%)			\$ 610,312.90
Distributed to I	Public from P-M Ha	ndle (82.52%)	\$4,276,460.36
Distributed to I	Public from Track fo	or Minus Po	ol	4.74
Total Distribute	ed to Public			\$4,276,465.10
Percentage of I	Daily Double to Tota	1 Pool		8.50%
	Quiniela to Total Poo			73.83%
	Breaks to Total Pool			0.48%

Amount	\$5.00	Wagers	\$2.00	Wagers
Wagered	Number	Amount	Number	Amount
440,772.00	-	\$ -	220,386	\$ 440,772.00
3,826,330.00	-	-	1,913,165	3,826,330.00
346,977.00	6,023	30,115.00	158,431	316,862.00
285,202.00	3,338	16,690.00	134,256	268,512.00
283,348.00	2,326	11,630.00	135,859	271,718.00
5,182,629.00	11,687	\$58,435.00	2,562,097	\$5,124,194.00
	Wagered 440,772.00 3,826,330.00 346,977.00 285,202.00	Wagered Number 440,772.00 - 3,826,330.00 - 346,977.00 6,023 285,202.00 3,338 283,348.00 2,326	Wagered Number Amount 440,772.00 - \$ - 3,826,330.00 - - 346,977.00 6,023 30,115.00 285,202.00 3,338 16,690.00 283,348.00 2,326 11,630.00	Wagered Number Amount Number 440,772.00 - \$ - 220,386 3,826,330.00 - - 1,913,165 346,977.00 6,023 30,115.00 158,431 285,202.00 3,338 16,690.00 134,256 283,348.00 2,326 11,630.00 135,859

Closed April 8, 1966.

29

Totals for Board of Regents Day, January 6; Charity Days, January 13 and April 12, not included above.

BROWARD COUNTY KENNEL CLUB, INC.

Dog Track - Hollywood

105 Racing Days - December 17, 1965 to April 21, 1966, Incl. - 105 Performances

Pari-Mutuel Handle\$2	5,221,079.00
Average Performance	240,200.75
Average Wager per Capita	48.12
(Based on Taxable Admissions)	

STATE REVENUE

30

STATE REVENUE	
3/17 of Net Commission (Counties)\$	721,668.33
2/17 of Net Commission (Old Age Assistance)	481,112.22
2/17 of Net Commission (Counties)	481,052.22
25% of Breaks (Counties)	30,892.80
75% of Breaks (Old Age Assistance)	92,680.00
Admission Tax (Counties)	59,050.15
Occupational Licenses (Counties)	1,866,455.72
Occupational Licenses (Councies)	1,911.00
Total State Revenue	1,868,426.72

 Total Paid Attendance.
 524,145

 Average Paid Attendance per Performance.
 4,992

 Net Commission = 17% of P - M Handle less \$170.00
 Track Allowance per Race

TRACK REVENUE

THACK HEVENUE		
1,155 Races @ \$170.00 Allowance per Race	\$	196,350.00
2 Races on Sliding Scale Rate		2,139.56
10/17 of Net Commission	• •	2,405,261.10
Total Track Revenue (10.32%)	\$	3 2,603,750.66
Distributed to Public from P-M Handle (82.51%).	9	20,809,922.77
Distributed to Public from Track for Minus Pool.	• •	61.43
Total Distributed to Public	9	320,809,984.20
Percentage of Daily Double to Total Pool		5.37%
Percentage of Perfecta to Total Pool		21.19%
Percentage of Quiniela to Total Pool		55.74%
Percentage of Breaks to Total Pool		0.49%

Pool	Amount	\$10.00	Wagers	\$5.00	Wagers	\$3.00	Wagers	\$2.00	Wagers	\$1.00	Wagers
Classification	Wagered	Number	Amount	Number	Amount	Number	Amount	Number	Amount	Number	Amount
Daily Double \$	1,353,516.00	12,493	\$ 124,930.00		\$		\$ -	614,293	\$ 1,228,586.00		\$ -
Perfecta	5,345,550.00		-	140,232	701,160.00	1,548,130	4,644,390.00	-	-	-	-
Quiniela	14,058,686.00	241,213	2,412,130.00	_	-	-	-	5,823,278	11,646,556.00	-	-
Win	2,259,179.00	77,039	770,390.00	-	-		· :	611,602	1,223,204.00	265,585	265,585.0
Place	1,166,023.00	28,584	285,840.00		-	-	(Ph	307,299	614,598.00	265,585	265,585.0
Show	1,038,125.00	18,295	182,950.00	-	-	-	-	294,795	589,590.00	265,585	265,585.0
TOTAL	25,221,079.00	377,624	\$3,776,240.00	140,232	\$701,160.00	1,548,130	\$4,644,390.00	7,651,267	\$15,302,534.00	796,755	\$796,755.0

Totals for Board of Regents Day, December 24; Charity Days, December 31 and January 1, not included above.

DAYTONA BEACH KENNEL CLUB, INC.

Dog Track - Daytona Beach

73 Racing Days – July 1 to September 25, 1965, Incl. – 102 Performances 21 Racing Days – June 6 to June 30, 1966, Incl. – 28 Performances 94

Pari-Mutuel Handle	427,804.00
	103,290.80
Average Wager per Capita	44.87
(Based on Taxable Admissions)	

STATE REVENUE

3/17 of Net Commission (Counties)	2.4		.\$	361,014.12
2/17 of Net Commission (Old Age Assistance).				240,676.08
2/17 of Net Commission (Counties)				240,676.08
25% of Breaks (Counties)				15,136.06
75% of Breaks (Old Age Assistance)				45,410.00
Admission Tax (Counties)				31,017.45
			\$	933,929.79
Occupational Licenses (Counties)				2,353.50
Assumed Names (Counties)				100.00
Total State Revenue			.\$	936,383.29
			_	

Total Paid Attendance.	299,250
Average Paid Attendance per Performance	2,302
Net Commission = 17% of P - M Handle less \$170.00	
Track Allowance ber Race	

TRACK REVENUE

1,394 Races @ \$170.00 Allowance per Race\$	236,980.00
	,203,380.40
Total Track Revenue (10.73%)	,440,360.40
Distributed to Public from P-M Handle (82.55%)\$11	,084,531.26
Distributed to Public from Track for Minus Pool	251.34
Total Distributed to Public	,084,782.60
Percentage of Daily Double to Total Pool	4.69%
Percentage of Perfecta to Total Pool	22.42%
Percentage of Quiniela to Total Pool.	59.68%
Percentage of Breaks to Total Pool	0.45%

Pool	Amount	\$10.00	Wagers	\$5.00	Wagers	\$3.00	Wagers	\$2.00	Wagers
Classification	Wagered	Number	Amount	Number	Amount	Number	Amount	Number	Amount
Daily Double \$	629,500.00		\$ -	-	\$ -		\$	314,750	\$ 629,500.00
Perfecta	3,010,330.00	-	-	78,155	390,775.00	873,185	2,619,555.00	-	-
Quiniela	8,013,732.00	79,107	791,070.00	-	-	-	-	3,611,331	7,222,662.00
Win	698,862.00	-	-	45,600	228,000.00	-		235,431	470,862.00
Place	504,232.00	-	-	23,358	116,790.00	-	-	193,721	387,442.00
Show	571,148.00	-	-	19,070	95,350.00	_		237,899	475,798.00
TOTAL	13,427,804.00	79,107	\$791,070.00	166,183	\$830,915.00	873,185	\$2,619,555.00	4,593,132	\$9,186,264.00
Closed June 30 1966									

Closed June 30, 1966.

Totals for Board of Regents Day, September 7 and Charity Day, September 14, not included above.

JACKSONVILLE KENNEL CLUB, INC.

Dog Track - Jacksonville

105 Racing Days - December 25, 1965 to April 30, 1966, Incl. - 112 Performances

Pari-Mutuel Handle
STATE REVENUE
3/17 of Net Commission (Counties) \$ 215,010.15
2/17 of Net Commission (Old Age Assistance) 143,340.10
2/17 of Net Commission (Counties) 143,340.10
25% of Breaks (Counties)
75% of Breaks (Old Age Assistance) 28,574.89
Admission Tax (Counties)
\$ 556,034.93
Occupational Licenses (Counties) 355.00
Total State Revenue

 Total Paid Attendance.
 162,453

 Average Paid Attendance per Performance.
 1,450

 Net Commission = 17% of P - M Handle less \$170.00
 Track Allowance per Race

TRACK REVENUE

1,225 Races @ \$170.00 Allowance per Race 10/17 of Net Commission	\$ 208,250.00 716,700.50
Total Track Revenue (11.02%)	\$ 924,950.50
Distributed to Public from P-M Handle (82.55%) Distributed to Public from Track for Minus Pool	\$6,927,264.87 21.33
Total Distributed to Public	\$6,927,286.20
Percentage of Daily Double to Total Pool	5.62%
Percentage of Big "Q" to Total Pool	
Percentage of Quiniela to Total Pool	
Percentage of Breaks to Total Pool	

Pool	Amount	\$5.00	Wagers	\$2.00 Wagers		
Classification	Wagered	Number	Amount	Number	Amount	
Daily Double\$	471,988.00	-	\$ -	235,994	\$ 471,988.00	
Big "Q"	734,318.00	-	-	367,159	734,318.00	
Quiniela	007,867.00	135,841	679,205.00	2,664,331	5,328,662.00	
Win	490,824.00	37,400	187,000.00	151,912	303,824.00	
Place	368,547.00	21,041	105,205.00	131,671	263,342.00	
Show	318,461.00	9,441	47,205.00	135,628	271,256.00	
TOTAL	392,005.00	203,723	\$1,018,615.00	3,686,695	\$7,373,390.00	

Closed February 23 and April 8, 1966.

Totals for Board of Regents Day, January 25 and Charity Day, January 11, not included above.

JEFFERSON COUNTY KENNEL CLUB, INC.

Dog Track - Monticello

68	Racing Days	-	July 1 to September 20, 1965, Incl.	-	82	Performances
15	Racing Days	-	September 23 to October 9, 1965, Incl.	-	18	Performances
28	Racing Days	-	May 27 to June 30, 1966, Incl.	-	33	Performances
111					133	

Pari-Mutuel Handle				• •		•	,								\$5,280,102.00
Average Performance															39,700.02
Average Wager per Capita															46.37
(Based on	T	ax	al	bl	e.	A	dn	ni	s	si	01	1.5)		

STATE REVENUE

3/17 of Net Commission (Counties)\$	114,726.96
2/17 of Net Commission (Old Age Assistance)	76,484.64
2/17 of Net Commission (Counties)	76,104.64
25% of Breaks (Counties)	6,466.85
75% of Breaks (Old Age Assistance)	19,401.81
Admission Tax (Counties)	11,667.83
\$	304,852.73
Occupational Licenses (Counties)	1,591.00
Assumed Names (Counties)	50.00
Total State Revenue \$	306,493.73

Total Paid Attendance	113,868
Average Paid Attendance per Performance	856
Net Commission = 17% of P - M Handle less \$170,00	
Track Allowance per Race	

TRACK REVENUE

American	00	00	33	lamann
Percentage of Breaks to Total Pool				0.49%
Percentage of Quiniela to Total Pool				
Percentage of Big "Q" to Total Pool				
Percentage of Daily Double to Total Pool				
_Total Distributed to Public	• •	•		\$4,356,664.20
Distributed to Public from Track for Minus I	200	1.	• •	48.20
Distributed to Public from P-M Handle (82.5)				
Total Track Revenue (11.94%)	• •	+))	• •	\$ 630,301.10
10/17 of Net Commission		+	• •	380,523.20
33 Races on Sliding Scale Rate				10,417.90
1,408 Races @ \$170.00 Allowance per Race .				\$ 239,360.00

Pool	Amount	\$2.00 Wagers		
Classification	Wagered	Number	Amount	
Daily Double	\$ 322,028.00	161,014	\$ 322,028.00	
Big "Q"		184,557	369,114.00	
Quiniela	3,835,168.00	1,917,584	3,835,168.00	
Win	242,650.00	121,325	242,650.00	
Place		117,818	235,636.00	
Show	275,506.00	137,753	275,506.00	
TOTAL	\$5,280,102.00	2,640,051	\$5,280,102.00	

33

Closed September 7, 1965 and June 9, 1966. Totals for Board of Regents Day, August 24; Charity Days, June 8, 1965 and June 28, 1966, not included above.

MIAMI BEACH KENNEL CLUB, INC.

Dog Track - Miami Beach

36 Racing Days – January 26 to March 12, 1966, Incl. – 36 Performances 12 Racing Days – June 17 to June 30, 1966, Incl. – $\frac{12}{48}$ Performances

Pari-Mutuel Handle	0
Average Performance	8
Average Wager per Capita	2
(Based on Taxable Admissions)	

STATE REVENUE

3

3/17 of Net Commission (Counties)\$	311,702.52
2/17 of Net Commission (Old Age Assistance)	207,801.68
2/17 of Net Commission (Counties)	207,801.68
25% of Breaks (Counties)	13,005.60
75% of Breaks (Old Age Assistance)	39,017.24
Admission Tax (Counties)	27,035.02
\$	806,363.74
Occupational Licenses (Counties)	1,428.50
Total State Revenue	807,792.24

Total Paid Attendance. 239,062 Average Paid Attendance per Performance. 4,980 Net Commission = 17% of P-M Handle less \$170.00 77000 Track Allowance per Race 77000

TRACK REVENUE

540 Races @ \$170.00 Allowance per Race 10/17 of Net Commission	
Total Track Revenue (10.35%)	\$1,130,808.40
Distributed to Public from P-M Handle (82.52%) Distributed to Public from Track for Minus Pool	
Total Distributed to Public	\$9,019,970.60
Percentage of Daily Double to Total Pool Percentage of Twin Double to Total Pool Percentage of Quiniela to Total Pool Percentage of Breaks to Total Pool	71.13%

Pool	Amount	\$10.0	0 Wagers	\$2.00	Wagers
Classification	Wagered	Number	Amount	Number	Amount
Daily Double	571,514.00	5,007	\$ 50,070.00	260,722	\$ 521,444.00
Twin Double	414,614.00	9,915	99,150.00	157,732	315,464.00
Quiniela	7,774,950.00	118,439	1,184,390.00	3,295,280	6,590,560.00
Win	1,142,166.00	49,204	492,040.00	325,063	650,126.00
Place	558,208.00	16,677	166,770.00	195,719	391,438.00
Show	468,632.00	11,092	110,920.00	178,856	357,712.00
TOTAL	10,930,084.00	210,334	\$2,103,340.00	4,413,372	\$8,826,744.00

Totals for Board of Regents Day, February 1; Miami-Dade Junior College Day, January 27; Charity Days, March 8 and 9, not included above.

ORANGE PARK KENNEL CLUB, INC.

Dog Track - Orange Park

47 Racing Days - October 2 to November 27, 1965, Incl. - 47 Performances 36 Racing Days -May 2 to June 11, 1966, Incl. - 41 Performances 88

Pari-Mutuel Handle	\$5,539,819.00
Average Performance	62,952.49
Average Wager per Capita	50.29
(Based on Taxable Admissions)	

STATE REVENUE

	3/17 of Net Commission (Counties)	\$ 137,304.57
	2/17 of Net Commission (Old Age Assistance)	91,536.38
	2/17 of Net Commission (Counties)	91,536.38
	25% of Breaks (Counties)	6,163.12
	75% of Breaks (Old Age Assistance)	18,490.80
	Admission Tax (Counties)	11,015.00
35	Occupational Licenses (Counties)	356,046.25 988.25
	Total State Revenue	\$ 357,034.50

Total Paid Attendance	110,150
Average Paid Attendance per Performance	1,252
Net Commission = 17% of P - M Handle less \$170.00	
Track Allowance per Race	

TRACK REVENUE 963 Races @ \$170.00 Allowance per Race	\$ 163,710.00
10/17 of Net Commission	457,681.90
Total Track Revenue (11.22%)	\$ 621,391.90
Distributed to Public from P-M Handle (82.55%) Distributed to Public from Track for Minus Pool	
Total Distributed to Public	\$4,573,406.80
Percentage of Daily Double to Total Pool	5.59%
Percentage of Big "Q" to Total Pool	8.37%
Percentage of Quiniela to Total Pool	71.75%
Percentage of Breaks to Total Pool	

Pool	Amount	\$5.00	Wagers	\$2.00	Wagers
Classification	Vagered	Number	Amount	Number	Amount
Daily Double \$	309,694.00	-	\$ -	154,847	\$ 309,694.00
	463,614.00	-	-	231,807	463,614.00
Quiniela	974,637.00	65,449	327,245.00	1,823,696	3,647,392.00
Win	325,460.00	20,360	101,800.00	111,830	223,660.00
Place	238,081.00	9,477	47,385.00	95,348	190,696.00
Show	228,333.00	5,297	26,485.00	100,924	201,848.00
TOTAL	539,819.00	100,583	\$502,915.00	2,518,452	\$5,036,904.00

Totals for Board of Regents Day, November 16 and Charity Day, November 2, not included above.

PALM BEACH KENNEL CLUB, INC.

Dog Track - West Palm Beach

105 Racing Days - December 29, 1965 to May 4, 1966, Incl. - 123 Performances

Pari-Mutuel Handle	
Average Performance	
Average Wager per Capita	
(Based on Taxable Admissions)	
STATE REVENUE	
3/17 of Net Commission (Counties)	
2/17 of Net Commission (Old Age Assistance) 304,023.34	
2/17 of Net Commission (Counties)	
25% of Breaks (Counties)	
75% of Breaks (Old Age Assistance) 53,402.21	
Admission Tax (Counties)	
\$ 1,179,886.84	
Occupational Licenses (Counties) 2,357.25	
Total State Revenue	

425,731 3,461
0.00
÷
226,950.00
,520,116.70
,747,066.70
8,653,816.30
6.11%
16.58%
63.97%
0.43%

Pool	Amount	\$10.00	Wagers	\$5.00	Wagers	\$3.00	Wagers	\$2.00	Wagers
Classification	Wagered	Number	Amount	Number	Amount	Number	Amount	Number	Amount
Daily Double	\$ 1,010,562.00	-	\$ -	-	\$ -	-	\$ -	505,281	\$ 1,010,562.00
Perfecta	2,741,378.00	-	-	58,027	290,135.00	817,081	2,451,243.00	_	-
Quiniela	10,578,736.00	36,822	368,220.00		-	-	-	5,105,258	10,210,516.00
Win	884,779.00	-	-	49,341	246,705.00	_	-	319,037	638,074.00
Place	636,036.00	-	-	24,434	122,170.00	-	-	256,933	513,866.00
Show	684,676.00	-	-	21,054	105,270.00	-	-	289,703	579,406.00
TOTAL	\$16,536,167.00	36,822	\$368,220.00	152,856	\$764,280.00	817,081	\$2,451,243.00	6,476,212	\$12,952,424.00

36

Closed April 8, 1966. Totals for Board of Regents Day, December 30; Charity Days, January 4 and 11, not included above.

PENSACOLA GREYHOUND RACING, INC.

Dog Track - Pensacola

67 Racing Days – July 1 to October 6, 1965, Incl. – 100 Performances* 37 Racing Days – May 6 to June 30, 1966, Incl. – $\frac{52}{152}$ Performances

Pari-Mutuel Handle	\$9,256,452.00
Average Performance	60,897.71
Average Wager per Capita	
(Based on Taxable Admissions)	

STATE REVENUE

3/17 of Net Commission (Counties)	\$	228,763.56
2/17 of Net Commission (Old Age Assistance)		152,509.04
2/17 of Net Commission (Counties)		152,509.04
		10,978.73
75% of Breaks (Old Age Assistance)		32,938.53
		25,400.52
-	\$	603,099.42
Occupational Licenses (Counties)	2	2,375.75
Assumed Names (Counties)		100.00
Total State Revenue	\$	605,575.17
	2/17 of Net Commission (Old Age Assistance). 2/17 of Net Commission (Counties). 25% of Breaks (Counties). 75% of Breaks (Old Age Assistance) Admission Tax (Counties). Occupational Licenses (Counties). Assumed Names (Counties).	3/17 of Net Commission (Counties) \$ 2/17 of Net Commission (Old Age Assistance) \$ 2/17 of Net Commission (Counties) \$ 25% of Breaks (Counties) \$ 75% of Breaks (Old Age Assistance) \$ Admission Tax (Counties) \$ Occupational Licenses (Counties) \$ Assumed Names (Counties) \$ Total State Revenue \$

Total Paid Attendance	224,434
Average Paid Attendance per Performance	1,476
Net Commission = 17% of P - M Handle less \$170.00	
Track Allowance per Race	
TRACK REVENUE	

Total Track Revenue (11.23%) \$1,030 Distributed to Public from P-M Handle (82.53%) \$7,630	7,270.00
Distributed to Public from P-M Handle (82.53%) \$7,630	2,545.20
	9,815.20
Distributed to Public from Track for Minus Pool	3,937.90
	3.90
Total Distributed to Public	3,941.80
Percentage of Daily Double to Total Pool	5.17%
Percentage of Big "Q" to Total Pool	7.03%
Percentage of Quiniela to Total Pool	72.91%
Percentage of Breaks to Total Pool	0.47%

Pool	Amount	\$10.00	Wagers	\$5.00	Wagers	\$2.00	Wagers
Classification	Wagered	Number	Amount	Number	Amount	Number	Amount
Daily Double	.\$ 478,770.00	-	\$ -	-	\$ -	239,385	\$ 478,770.00
Big "Q"	. 650,676.00	-	-	-	-	325,338	650,676.00
Quiniela	. 6,748,806.00	56,937	569,370.00	-		3,089,718	6,179,436.00
Win	. 484,750.00	-	-	30,150	150,750.00	167,000	334,000.00
Place	. 405,873.00	-	-	16,567	82,835.00	161,519	323,038.00
Show	. 487,577.00	-	-	11,311	56,555.00	215,511	431,022.00
TOTAL	.\$9,256,452.00	56,937	\$569,370.00	58,028	\$290,140.00	4,198,471	\$8,396,942.00

*Operated as Florida Greyhound Racing, Inc.

37

Closed July 1, 8, 15, 22, 29; August 5, 12, 19, 26; September 2, 7, 9, 10, 14, 16, 23, 30, 1965; May 12, 19, 26; June 2, 9, 16, 23, 30, 1966. Totals for Board of Regents Day, May 25; Charity Days, May 10 and 24, not included above.

ST. PETERSBURG KENNEL CLUB, INC.

Dog Track - St. Petersburg

105 Racing Days - January 5 to May 12, 1966, Incl. - 138 Performances

Pari-Mutuel Handle	,945,225.00
Average Performance	195,255.25
Average Wager per Capita	40.72
(Based on Taxable Admissions)	

STATE REVENUE

	3/17 of Net Commission (Counties)	,	•	.\$	763,806.75
	2/17 of Net Commission (Old Age Assistance).				509,204.50
	2/17 of Net Commission (Counties)				509,204.50
	25% of Breaks (Counties)				29,695.25
	75% of Breaks (Old Age Assistance)				89,087.40
	Admission Tax (Counties)				69,696.25
				\$	1,970,694.65
	Occupational Licenses (Counties)		•	•	1,801.75
38	Total State Revenue			.\$	1.972.496.40

 Total Paid Attendance.
 661,777

 Average Paid Attendance per Performance.
 4,795

 Net Commission = 17% of P-M Handle less \$170.00
 Track Allowance per Race

TRACK REVENUE

1,485 Races @ \$170.00 Allowance per Race		\$	252,450.00
10/17 of Net Commission	•	• •	2,546,022.50
Total Track Revenue (10.39%)	•	\$	2,798,472.50
Distributed to Public from P-M Handle (82.56%)		\$	22,245,754.10
Percentage of Daily Double to Total Pool			7.24%
Percentage of Perfecta to Total Pool			19.17%
Percentage of Quiniela to Total Pool			59.07%
Percentage of Breaks to Total Pool			0.44%

Pool	Amount	\$10.00) Wagers	\$5.00	Wagers	\$3.00	Wagers	\$2.00	Wagers
Classification	Wagered	Number	Amount	Number	Amount	Number	Amount	Number	Amount
Daily Double	\$ 1,951,420.00	-	\$ -	-	\$ -	-	\$ -	975,710	\$ 1,951,420.00
Perfecta	5,166,282.00		-	-	-	1,722,094	5,166,282.00	-	-
Quiniela	15,917,220.00	107,490	1,074,900.00	-	-	-	-	7,421,160	14,842,320.00
Win	1,622,514.00		-	106,000	530,000.00	—		546,257	1,092,514.00
Place	1,142,862.00	2000	-	51,584	257,920.00	-	-	442,471	884,942.00
Show	1,144,927.00	1	_	42,125	210,625.00	-	—	467,151	934,302.00
TOTAL	\$26,945,225.00	107,490	\$1,074,900.00	199,709	\$998,545.00	1,722,094	\$5,166,282.00	9,852,749	\$19,705,498.00

Closed April 8, 1966.

50

Totals for Board of Regents Day, January 13; Florida Presbyterian College Day, January 6; Charity Days, January 11 and 18, not included above.

SANFORD-ORLANDO KENNEL CLUB, INC.

Dog Track - Longwood

105 Racing Days - December 17, 1965 to April 21, 1966, Incl. - 159 Performances

4.1

Pari-Mutuel Handle	982,211.00
Average Performance	87,938.44
Average Wager per Capita	53.66
(Based on Taxable Admissions)	

Total Paid Attendance. 260,581 Average Paid Attendance per Performance. 1,639 Net Commission = 17% of P-M Handle less \$170.00 Track Allowance per Race

STATE REVENUE

3/17 of Net Commission (Counties) \$ 368,496.3	3
	2
2/17 of Net Commission (Counties)	2
25% of Breaks (Counties)	3
75% of Breaks (Old Age Assistance) 44,657.5	6
Admission Tax (Counties)	8
\$ 947,406.0	4
Occupational Licenses (Counties) 1,506.7	5
Assumed Names (Counties)	0
Total State Revenue	9
	2/17 of Net Commission (Old Age Assistance). 245,664.2 2/17 of Net Commission (Counties). 245,664.2 25% of Breaks (Counties). 14,885.1 75% of Breaks (Old Age Assistance). 44,657.5 Admission Tax (Counties). 28,038.5 Occupational Licenses (Counties). 1,506.7 Assumed Names (Counties). 50.0

TRACK REVENUE

1699 Races @ \$170.00 Allowance per Race 10/17 of Net Commission	
Total Track Revenue (10.85%)	.\$ 1,517,151.10
Distributed to Public from P-M Handle (82.57%) Distributed to Public from Track for Minus Pool	
Total Distributed to Public	\$11,545,785.10
Percentage of Daily Double to Total Pool	
Percentage of Perfecta to Total Pool	. 24.17%
Percentage of Quiniela to Total Pool	
Percentage of Breaks to Total Pool	

Pool	Amount	\$5.00	Wagers	\$3.00	Wagers	\$2.00	Wagers
Classification	Wagered	Number	Amount	Number	Amount	Number	Amount
Daily Double	\$ 634,238.00		\$ -		\$ -	317,119	\$ 634,238.00
Perfecta	3,379,307.00	93,565	467,825.00	970,494	2,911,482.00		-
Quiniela	8,374,682.00	-	-	-	-	4,187,341	8,374,682.00
Win	622,068.00	29,774	148,870.00	-	-	236,599	473,198.00
Place	456,845.00	16,447	82,235.00	-	-	187,305	374,610.00
Show	515,071.00	13,639	68,195.00	-		223,438	446,876.00
TOTAL	\$13,982,211.00	153,425	\$767,125.00	970,494	\$2,911,482.00	5,151,802	\$10,303,604.00

Totals for Board of Regents Day, December 21; Charity Days, January 13 and April 5, not included above.

SARASOTA KENNEL CLUB, INC.

Dog Track - Sarasota

52 Racing Days – July 1 to August 30, 1965, Incl. – 72 Performances 38 Racing Days – May 13 to June 30, 1966, Incl. – 58 Performances $\frac{-58}{130}$

Pari-Mutuel Handle	13,340,960.00
Average Performance	102,622.77
Average Wager per Capita	46.60
(Based on Taxable Admissions)	

STATE REVENUE

	3/17 of Net Commission (Counties)	.\$	358,528.80
	2/17 of Net Commission (Old Age Assistance)		239,019.20
	2/17 of Net Commission (Counties)		239,019.20
	25% of Breaks (Counties)		14,364.91
	75% of Breaks (Old Age Assistance)		43,096.49
	Admission Tax (Counties)	•	29,923.12
		\$	923,951.72
40	Occupational Licenses (Counties)		2,323.00
	Assumed Names (Counties)		150.00
	Total State Revenue	.\$	926,424.72

Total Paid Attendance	286,324
Average Paid Attendance per Performance	2,202
Net Commission = 17% of P - M Handle less \$170.00	
Track Allowance per Race	

TRACK REVENUE

1,390 Races @ \$170.00 Allowance per Race 10/17 of Net Commission	.\$ 236,300.00 . 1,195,096.00
Total Track Revenue (10.73%)	\$ 1,431,396.00
Distributed to Public from P-M Handle (82.57%).	
Distributed to Public from Track for Minus Pool	. 317.80
Total Distributed to Public	.\$11,015,853.20
Percentage of Daily Double to Total Pool	. 7.45%
Percentage of Perfecta to Total Pool	
Percentage of Quiniela to Total Pool	. 58.63%
Percentage of Breaks to Total Pool	

Pool	Amount	\$10.00	Wagers	\$5.00	Wagers	\$3.00	Wagers	\$2.00	Wagers
Classification	Wagered	Number	Amount	Number	Amount	Number	Amount	Number	Amount
Daily Double \$	994,114.00	-	\$ -	-	\$ -	-	\$ -	497,057	\$ 994,114.00
Perfecta	3,155,806.00	-		82,151	410,755.00	915,017	2,745,051.00	-	-
Quiniela	7,822,306.00	42,468	424,680.00	_	-	_	-	3,698,813	7,397,626.00
Win	560,623.00)-		30,223	151,115.00	—	-	204,754	409,508.00
Place	406,518.00	-	-	16,032	80,160.00	-	-	163,179	326,358.00
Show	401,593.00	_	-	12,931	64,655.00	-	-	168,469	336,938.00
TOTAL\$	13,340,960.00	42,468	\$424,680.00	141,337	\$706,685.00	915,017	\$2,745,051.00	4,732,272	\$9,464,544.00

Closed June 8 (night), 1966.

Totals for Board of Regents Day, May 24; New College Matinee and Evening, August 6 and June 7; Manatee Junior College Day, May 17; Charity Day, May 31, not included above.

WASHINGTON COUNTY KENNEL CLUB, INC.

Dog Track - Ebro

 $\begin{array}{r} 58 \ \text{Racing Days} - \ \text{July 1 to September 6, 1965, Incl.} - \ 70 \ \text{Performances} \\ \hline 37 \ \text{Racing Days} - \ \ \text{May 14 to June 30, 1966, Incl.} \\ \hline 95 \ \ \hline 109 \end{array}$

Pari-Mutuel Handle	\$3,126,626.00
Average Performance	
Average Wager per Capita	32.67
(Based on Taxable Admissions)	

STATE REVENUE

	3/17 of Net Commission (Counties)					\$	53,173.83
	2/17 of Net Commission (Old Age Assistance)						35,449.22
	2/17 of Net Commission (Counties)						31,569.22
	25% of Breaks (Counties)						4,825.97
	75% of Breaks (Old Age Assistance)						14,479.42
	Admission Tax (Counties)						9,570.90
41						\$	149,068.56
	Occupational Licenses (Counties)			,	,	φ	1,300.00
	Assumed Names (Counties)	*	•		•		100.00
	Total State Revenue			,		\$	150,468.56

Total Paid Attendance	95,709
Average Paid Attendance per Performance	878
Net Commission = 17% of P - M Handle less \$170.00	
Track Allowance ber Race	

TRACK REVENUE

823 Races @ \$170.00 Allowance per Race	
363 Races on Sliding Scale Rate	157,846.10
Total Track Revenue (13.16%)	\$ 411,334.15
Distributed to Public from P-M Handle (82.38%) Distributed to Public from Track for Minus Pool	
Total Distributed to Public	\$2,575,801.60
Percentage of Daily Double to Total Pool	4.93%
Percentage of Big "Q" to Total Pool	4.62%
Percentage of Quiniela to Total Pool	
Percentage of Breaks to Total Pool	0.62%

Amount	\$5.00	Wagers	\$2.00 Wagers		
Wagered	Number	Amount	Number	Amount	
\$ 154,090.00	-	\$ -	77,045	\$ 154,090.00	
144,514.00	-	-	- 72,257	144,514.00	
	-		994,553	1,989,106.00	
302,478.00	11,764	58,820.00	121,829	243,658.00	
	6,575	32,875.00	97,892	195,784.00	
307,779.00	5,535	27,675.00	140,052	280,104.00	
\$3,126,626.00	23,874	\$119,370.00	1,503,628	\$3,007,256.00	
	Wagered \$ 154,090.00 144,514.00 1,989,106.00 302,478.00 228,659.00 307,779.00	Wagered Number \$ 154,090.00 - 144,514.00 - 1,989,106.00 - 302,478.00 11,764 228,659.00 6,575 307,779.00 5,535	Wagered Number Amount \$ 154,090.00 - \$ - 144,514.00 - - 1,989,106.00 - - 302,478.00 11,764 58,820.00 228,659.00 6,575 32,875.00 307,779.00 5,535 27,675.00	Wagered Number Amount Number \$ 154,090.00 - \$ - 77,045 144,514.00 - - - 1,989,106.00 - - 994,553 302,478.00 11,764 58,820.00 121,829 228,659.00 6,575 32,875.00 97,892 307,779.00 5,535 27,675.00 140,052	

Closed June 9, 1966.

Totals for Board of Regents Day, May 24; Charity Days, May 25 and 26, not included above.

WEST FLAGLER ASSOCIATES, LTD.

Dog Track - Miami

117 Racing Days - July 1 to November 20, 1965, Incl. - 117 Performances 39 Racing Days - March 7 to April 25, 1966, Incl. - 39 Performances 156

Pari-Mutuel Handle	2.00
Average Performance	
	5.81
(Based on Taxable Admissions)	

STATE REVENUE

3/17 of Net Commission (Counties)	\$ 1,385,091.06
	923,394.04
	923,394.04
25% of Breaks (Counties)	64,403.37
75% of Breaks (Old Age Assistance)	193,211.65
Admission Tax (Counties)	110,614.19
	3,600,108.35
Occupational Licenses (Counties)	4,687.75
Total State Revenue	\$ 3,605,146.10
	3/17 of Net Commission (Counties).

Total Paid Attendance.	1,046,059
Average Paid Attendance per Performance	6,706
Net Commission = 17% of P-M Handle less \$170	.00
Track Allowance per Bace	

TRACK REVENUE

.\$ 297,160.00 4,616,970.20
\$ 4,914,130.20
.\$39,514,077.64 . 4,470.36
\$39,518,548.00
. 5.13% . 6.71% . 67.91%

Pool	Amount	\$50.00	Wagers	\$10.	00 Wagers	\$2.00) Wagers
Classification	Wagered	Number	Amount	Number	Amount	Number	Amount
Daily Double	\$ 2,458,672.00	-	\$ -	27,463	\$ 274,630.00	1,092,021	\$ 2,184,042.00
Twin Double	3,215,848.00	-	-	92,666	926,660.00	1,144,594	2,289,188.00
Quiniela	32,539,666.00	-	-	617,622	6,176,220.00	13,181,723	26,363,446.00
Win	4,982,742.00	6,159	307,950.00	182,383	1,823,830.00	1,425,481	2,850,962.00
Place	2,589,328.00	1,834	91,700.00	68,965	689,650.00	903,989	1,807,978.00
Show	2,131,446.00	2,320	116,000.00	48,163	481,630.00	766,908	1,533,816.00
TOTAL	\$47,917,702.00	10,313	\$515,650.00	1,037,262	\$10,372,620.00	18,514,716	\$37,029,432.00

Closed September 6, 7, 8, 9, 1965.

Totals for Board of Regents Days, August 24 and March 10; Miami-Dade Junior College Day, April 19; Charity Days, August 26, March 8 and 9, not included above.

FLORIDA JAI-ALAI, INC.

Jai-Alai - Fern Park

105 Playing Days - October 8, 1965 to February 16, 1966, Incl. - 155 Performances

Pari-Mutuel Handle	\$5,903,479.00
Average Performance	
Average Wager per Capita	35.76
(Rased on Taxable Admissions)	

STATE REVENUE

	3% of P-M Handle (Counties)	\$	177,104.37
	2% of P-M Handle (Old Age Assistance)		118,069.58
	50% of Breaks (Old Age Assistance)		8,598.53
	Admission Tax (Counties)		17,383.33
		\$	321,155.81
	Occupational Licenses (Counties)	_	874.50
43	Total State Revenue	\$	322,030.31
Co2			

1,065		• •	•	•		•	ce	an	m	loi	eri	er Pe	nce pe	Attendar	Paid	verage	A
	LE	D	AI	H	Л	-1	F	M	20	FF	Ξ	ENUI	REVI	ONTON	FR		
708,417.84	. \$			4										ndle	-M Ha	2% of 1	1
8,597.49	•	• •	•	•		• .:	•	• •	•	• •	•	• • •	• • • •		Breaks	0% of 1	5
717,015.33	\$		•	•		x . 1	•					15%)	e (12.	Revenue	ronton	otal F	т
,882,691.55	. \$4			()	12	.7	82	e	dl	an	н	P-M	from	Public f	ted to	istribu	D
.25	•		00	Po	B]	ıu	li	- 1	0	n	to	Fron	from	Public f	ted to	istribu	D
,882,691.80	. \$4				10.0		,						ublic	ted to P	stribu	otal D	т
4.93%							ί.	00	Р	al	ot	to T	ouble	Daily D	age of	ercent	P
58.59%									ι.	00	P	'otal	a to T	Quiniela	age of	ercent	P
28.59%									1.	00	P	[otal	a to 7	Perfect	age of	ercent	P
0.29%														Breaks			

165,074

Pool	Amount	\$5.00	Wagers	\$3.00) Wagers	\$2.00 Wagers		
Classification	Wagered	Number	Amount	Number	Amount	Number	Amount	
Daily Double	\$ 291,194.00		\$ -	-	\$ -	145,597	\$ 291,194.00	
Quiniela	3,458,754.00	-	-	-	-	1,729,377	3,458,754.00	
Perfecta	1,687,655.00	56,842	284,210.00	467,815	1,403,445.00	_	-	
Win	154,133.00	3,611	18,055.00	<u> </u>	-	68,039	136,078.00	
Place	163,195.00	2,361	11,805.00	-	-	75,695	151,390.00	
Show	148,548.00	1,932	9,660.00	-	-	69,444	138,888.00	
TOTAL	\$5,903,479.00	64,746	\$323,730.00	467,815	\$1,403,445.00	2,088,152	\$4,176,304.00	
Closed December 22 23 24 10	065. January 10	20 1066						

Closed December 22, 23, 24, 1965; January 19, 20, 1966. Totals for Board of Regents Day, January 11; Charity Days, December 21 and January 18, not included above.

THE FRONTON, INC.

Jai-Alai - West Palm Beach

105 Playing Days - December 4, 1965 to April 9, 1966, Incl. - 122 Performances

Pari-Mutuel Handle	960.00
Average Performance	491.48
Average Wager per Capita	26.31
(Based on Taxable Admissions)	

STATE REVENUE

	3% of P-M Handle (Counties)	\$ 133,558.80
	2% of P-M Handle (Old Age Assistance)	89,039.20
	50% of Breaks (Old Age Assistance)	7,797.29
	Admission Tax (Counties)	16,924.63
		\$ 247,319.92
	Occupational Licenses (Counties)	806.00
	Total State Revenue	\$ 248,125.92
14		

169,238
1,387
DLE
\$ 534,235.20
7,794.91
\$ 542,030.11
\$3,679,534.60
1.70
\$3,679,536.30
6.11%
57.52%
24.84%
0.35%

Pool	Amount	\$5.00	Wagers	\$3.00	Wagers	\$2.00	Wagers
Classification	Wagered	Number	Amount-	Number	Amount	Number	Amount
Daily Double \$	272,023.00	-	\$ -	40,695	\$ 122,085.00	74,969	\$ 149,938.00
Quiniela	2,560,950.00	-		-	—	1,280,475	2,560,950.00
Perfecta	1,105,815.00	20,256	101,280.00	334,845	1,004,535.00	-	-
Win	196,348.00	_	-		_	98,174	196,348.00
Place	170,722.00			-		85,361	170,722.00
Show	146,102.00	-				73,051	146,102.00
TOTAL\$	4,451,960.00	20,256	\$101,280.00	375,540	\$1,126,620.00	1,612,030	\$3,224,060.00

Closed December 24, 1965. Totals for Board of Regents Day, December 16; Charity Days, December 14, and 21, not included above.

GANDY OPERATING COMPANY, INC.

Jai-Alai - Tampa

78 Playing Days - December 25, 1965 to March 26, 1966, Incl. - 78 Performances

12 1 10 2 1 1 1 1 1

Percentage of Breaks to Total Pool.

156,099 2,001

4.86% 58.07% 27.73% 0.33%

	Pari-Mutuel Handle \$4,52 Average Performance	58,048.01		Total Paid Attendance Average Paid Attendance per Performance	156,099 2,001
	Average Wager per Capita	29.00			
	(Based on Taxable Admissions)			FRONTON REVENUE FROM P-M HANDL	E
			h	12% of P-M Handle	543,329.40
	STATE REVENUE			50% of Breaks	7,575.66
	3% of P-M Handle (Counties) \$ 13	35,832.35			
		90,554.90		Total Fronton Revenue (12.17%)	\$ 550,905.06
	50% of Breaks (Old Age Assistance)	7,576.22			
	Admission Tax (Counties)	17,119.90		Distributed to Public from P-M Handle (82.67%) \$	3,742,876.47
				Distributed to Public from Fronton for Minus Pool .	.23
	\$ 2	51,083.37			
	Occupational Licenses (Counties)	832.25		Total Distributed to Public	\$3,742,876.70
	Total State Revenue \$ 2	51,915.62		Percentage of Daily Double to Total Pool	4.86%
ŝ				Percentage of Quiniela to Total Pool	58.07%
				Percentage of Perfecta to Total Pool.	27.73%

Pool	Amount	\$5.00	Wagers	\$3.00	Wagers	\$2.00	Wagers	\$1.00	Wagers
Classification	Wagered	Number	Amount	Number	Amount	Number	Amount	Number	Amount
Daily Double \$	220,124.00	-	\$ -	-	\$ -	110,062	\$ 220,124.00	-	\$ -
Quiniela	2,629,216.00		-		-	1,314,608	2,629,216.00	-	-
Perfecta	1,255,528.00	1,352	6,760.00	416,256	1,248,768.00	-	-	-	-
Win	165,179.00	-	-	_	-	65,752	131,504.00	33,675	33,675.00
Place	137,419.00	-	-	-	-	51,872	103,744.00	33,675	33,675.00
Show	120,279.00	-			-	43,302	86,604.00	33,675	33,675.00
TOTAL	4,527,745.00	1,352	\$6,760.00	416,256	\$1,248,768.00	1,585,596	\$3,171,192.00	101,025	\$101,025.00

MIAMI JAI-ALAI, INC.

Jai-Alai — Miami

105 Playing Days - December 25, 1965 to April 30, 1966, Incl. - 105 Performances

Pari-Mutuel Handle	\$18,291,452.00
Average Performance	
Average Wager per Capita	
(Based on Taxable Admissions)	

STATE REVENUE

	3% of P-M Handle (Counties)						1	Ļ	.\$	548,743.56
	2% of P-M Handle (Old Age Assistance)									365,829.04
	50% of Breaks (Old Age Assistance)									29,613.76
	Admission Tax (Counties)									82,748.18
									\$	1,026,934.54
46	Occupational Licenses (Counties)	•	•	t	• •	1	•	•	•	2,333.25
	Total State Revenue								.\$	1,029,267.79

Total Paid Attendance.527,604Average Paid Attendance per Performance.5,025
FRONTON REVENUE FROM P-M HANDLE
12% of P-M Handle
50% of Breaks
Total Fronton Revenue (12.16%)
Distributed to Public from P-M Handle (82.68%)\$15,122,680.53
Distributed to Public from Fronton for Minus Pool . 2.37
Total Distributed to Public
Percentage of Daily Double to Total Pool 3.99%
Percentage of Quiniela to Total Pool
Percentage of Exacta to Total Pool
Percentage of Breaks to Total Pool 0.32%

Pool	Amount	\$50.0	0 Wagers	\$10.00	Wagers	\$5.00	Wagers	\$3.00	Wagers	\$2.00	Wagers
Classification	Wagered	Number	Amount	Number	Amount	Number	Amount	Number	Amount	Number	Amount
Daily Double\$	729,891.00	-	\$ -	-	\$ -	-	\$ -	243,297	\$ 729,891.00	-	\$ -
Quiniela	11,109,588.00	-	-	20,281	202,810.00	59,708	298,540.00	-	-	5,304,119	10,608,238.00
Exacta	4,878,408.00	-	-	- 1	-	-	-	1,626,136	4,878,408.00	-	-
Win	758,902.00	285	14,250.00	6,942	69,420.00	33,912	169,560.00	-	_	252,836	505,672.00
Place	461,005.00	92	4,600.00	2,806	28,060.00	18,777	93,885.00	-	-	167,230	334,460.00
Show	353,658.00	86	4,300.00	2,007	20,070.00	12,360	61,800.00		-	133,744	267,488.00
TOTAL\$	18,291,452.00	463	\$23,150.00	32,036	\$320,360.00	124,757	\$623,785.00	1,869,433	\$5,608,299.00	5,857,929	\$11,715,858.00

4

Totals for Board of Regents Day, March 22; Miami-Dade Junior College, April 4; Charity Days, March 17 and 29, not included above.

MONRO OPERATING COMPANY, INC.

Jai-Alai - Dania

105 Playing Days - December 9, 1965 to April 14, 1966, Incl. - 105 Performances

Pari-Mutuel Handle	48,896.00
Average Performance	13,799.01
Average Wager per Capita	29.95
(Based on Taxable Admissions)	

STATE REVENUE

	3% of P-M Handle (Counties)								.\$	358,466.88
	2% of P-M Handle (Old Age Assistance)									238,977.92
	50% of Breaks (Old Age Assistance)									22,043.29
	Admission Tax (Counties)									71,501.49
									\$	690,989.58
	Occupational Licenses (Counties)		÷	•	÷	•	•	÷		1,902.50
47	Total State Revenue	a			•	•		•	.\$	692,892.08
									-	

Total Fronton Revenue (12.18%) \$1,455,891.20 Distributed to Public from P-M Handle (82.63%) \$9,873,516.71		
50% of Breaks 22,023.68 Total Fronton Revenue (12.18%) \$1,455,891.20 Distributed to Public from P-M Handle (82.63%) \$9,873,516.71 Distributed to Public from Fronton for Minus Pool 19.09 Total Distributed to Public \$9,873,535.80 Percentage of Daily Double to Total Pool 5.75% Percentage of Quiniela to Total Pool 56.38% Percentage of Correcta to Total Pool 25.50%	Е	FRONTON HANDLE FROM P-M HANDL
50% of Breaks 22,023.68 Total Fronton Revenue (12.18%) \$1,455,891.20 Distributed to Public from P-M Handle (82.63%) \$9,873,516.71 Distributed to Public from Fronton for Minus Pool 19.09 Total Distributed to Public \$9,873,535.80 Percentage of Daily Double to Total Pool 5.75% Percentage of Quiniela to Total Pool 56.38% Percentage of Correcta to Total Pool 25.50%	\$1,433,867.52	% of P-M Handle
Distributed to Public from P-M Handle (82.63%) \$9,873,516.71 Distributed to Public from Fronton for Minus Pool 19.09 Total Distributed to Public \$9,873,535.80 Percentage of Daily Double to Total Pool 5.75% Percentage of Quiniela to Total Pool 56.38% Percentage of Correcta to Total Pool 25.50%	22,023.68	
Distributed to Public from Fronton for Minus Pool 19.09 Total Distributed to Public \$9,873,535.80 Percentage of Daily Double to Total Pool 5.75% Percentage of Quiniela to Total Pool 56.38% Percentage of Correcta to Total Pool 25.50%	\$1,455,891.20	otal Fronton Revenue (12.18%)
Total Distributed to Public \$9,873,535.80 Percentage of Daily Double to Total Pool 5.75% Percentage of Quiniela to Total Pool 56.38% Percentage of Correcta to Total Pool 25.50%	\$9,873,516.71	stributed to Public from P-M Handle (82.63%)
Percentage of Daily Double to Total Pool.5.75%Percentage of Quiniela to Total Pool.56.38%Percentage of Correcta to Total Pool.25.50%	19.09	stributed to Public from Fronton for Minus Pool .
Percentage of Quiniela to Total Pool56.38%Percentage of Correcta to Total Pool25.50%	\$9,873,535.80	ntal Distributed to Public
Percentage of Correcta to Total Pool	5.75%	ercentage of Daily Double to Total Pool
	56.38%	ercentage of Quiniela to Total Pool
Percentage of Breaks to Total Pool 0.37%	25.50%	recenters of Corrects to Total Bool
		reentage of correcta to rotal Poor

399,032

3,800

Total Paid Attendance.

Average Paid Attendance per Performance.

Pool	Amount	\$10.00	Wagers	\$5.00	Wagers	\$3.00	Wagers	\$2.00	Wagers
Classification	Wagered	Number	Amount	Number	Amount	Number	Amount	Number	Amount
Daily Double	687,618.00	-	\$ -	-	\$ -	229,206	\$ 687,618.00	-	\$ -
Quiniela	6,737,116.00	27,430	274,300.00	-	-	-	-	3,231,408	6,462,816.00
Correcta	3,047,523.00	_	_	·	-	1,015,841	3,047,523.00	-	-
Win	734,552.00	11.812	118,120.00	17,904	89,520.00	-	-	263,456	526,912.00
Place	437,372.00	4,720	47,200.00	9,642	48,210.00	-	-	170,981	341,962.00
Show	304,715.00	2,568	25,680.00	5,473	27,365.00	-		125,835	251,670.00
TOTAL	311,948,896.00	46,530	\$465,300.00	33,019	\$165,095.00	1,245,047	\$3,735,141.00	3,791,680	\$7,583,360.00

Closed December 24, 1965.

Totals for Board of Regents Day, April 6; Charity Days, April 5 and 7, not included above.

VOLUSIA JAI-ALAI, INC.

Jai-Alai - Daytona Beach

66 Playing Days - July 1 to September 15, 1965, Incl. - 91 Performances14 Playing Days - February 18 to March 5, 1966, Incl. - 19 Performances48 Playing Days - May 4 to June 30, 1966, Incl. - 64 Performances128

Pari-Mutuel Handle	\$7,341,839.00
Average Performance	42,194.48
Average Wager per Capita	33.24
(Based on Taxable Admissions)	

STATE REVENUE

1

	3% of P-M Handle (Counties)	\$	220,255.17
	2% of P-M Handle (Old Age Assistance)	2	146,836.78
	50% of Breaks (Old Age Assistance)		10,993.06
	Admission Tax (Counties)		22,735.21
48	Occupational Licenses (Counties)	\$	400,820.22 1,183.50
	Total State Revenue	\$	402,003.72

Total Paid Attendance	220,897
Average Paid Attendance per Performance	1,269
FRONTON REVENUE FROM P-M HANDLE	
12% of P-M Handle	81,020.68
	10,986.64
Total Fronton Revenue (12.15%)	92,007.32
Distributed to Public from P-M Handle (82.70%) \$6,0	71,746.67
Distributed to Public from Fronton for Minus Pool .	5.63
Total Distributed to Public	71,752.30
Percentage of Daily Double to Total Pool	4.19%
Percentage of Quiniela to Total Pool	58.21%
Percentage of Perfecta to Total Pool	28.77%
Percentage of Breaks to Total Pool	0.30%

Pool	Amount	\$5.00	Wagers	\$3.00	Wagers	\$2.00 Wa	agers
Classification	Wagered	Number	Amount	Number	Amount	Number	Amount
Daily Double	307,432.00		\$ -	-	\$ -	153,716	\$ 307,432.00
Quiniela	4,273,418.00	-	-	-	-	2,136,709	4,273,418.00
Perfecta	2,111,888.00	42,778	213,890.00	632,666	1,897,998.00	—	-
Win	218,610.00	5,558	27,790.00	-	-	95,410	190,820.00
Place	207,419.00	3,535	17,675.00	-	-	94,872	189,744.00
Show	223,072.00	2,904	14,520.00	-		104,276	208,552.00
TOTAL	37,341,839.00	54,775	\$273,875.00	632,666	\$1,897,998.00	2,584,983	\$5,169,966.00

Totals for Charity Days, June 7 and 14, not included above.

TOURIST ATTRACTIONS, INC.

Harness Track - Pompano Beach

90 Racing Days - December 15, 1965 to April 2, 1966, Incl. - 90 Performances

Pari-Mutuel Handle	00 Total Paid Attendance
Average Daily Handle 170,457.	
Average Wager per Capita	11
(Based on Taxable Admissions)	TOTAL REVENUE FROM P-M HANDLE
	10% of P-M Handle\$ 1,534,118.20
STATE REVENUE	
3% of P-M Handle (Counties)\$ 460,235.	46 Distributed to Public from P-M Handle (81.84%) \$12,555,094.75
2% of P-M Handle (Old Age Assistance) 306,823.	64 Distributed to Public from Track for Minus Pool 2,581.05
2% of P-M Handle (Counties) 306,823.	64
50% of Breaks (Old Age Assistance) 89,043.	39 Total Distributed to Public
Admission Tax (Counties) 55,509.	
· · · · · · · · · · · · · · · · · · ·	— Percentage of Daily Double to Total Pool 7.41%
\$ 1,218,435.	29 Percentage of Twin Double to Total Pool 6.27%
Occupational Licenses (Counties)	그 같은 것 같은
Assumed Names (Counties) 2,550.	귀엽 같은 것 같은
2. 이 시 것과 전 상품 방법과 2. 2만 2017년 전 2018년 11월 7일 전 2018년 2017년 11월 12일 - 11월 12	방법이 이렇게 잘 하면 것 같은 것 같

155.00

Total State	Revenue .	 	 .\$ 1,240,109.04

Pool	Amount	\$50.00) Wagers	\$10.0) Wagers	\$5.00	Wagers	\$2.00	Wagers
Classification	Wagered	Number	Amount	Number	Amount	Number	Amount	Number	Amount
Daily Double \$	1,136,188.00	_	\$ -	20,643	\$ 206,430.00	-	\$ -	464,879	\$ 929,758.00
Twin Double	961,946.00	-	-	29,572	295,720.00	-	-	333,113	666,226.00
Perfecta	1,876,936.00	-		58,589	585,890.00	-	· _	645,523	1,291,046.00
Win	6,522,422.00	25,834	1,291,700.00	163,164	1,631,640.00	242,324	1,211,620.00	1,193,731	2,387,462.00
Place	3,021,753.00	8,116	405,800.00	45,004	450,040.00	145,395	726,975.00	719,469	1,438,938.00
Show	1,821,937.00	3,497	174,850.00	24,712	247,120.00	34,977	174,885.00	612,541	1,225,082.00
TOTAL \$	15,341,182.00	37,447	\$1,872,350.00	341,684	\$3,416,840.00	422,696	\$2,113,480.00	3,969,256	\$7,938,512.00

22.27%

13.78%

51.75%

1.16%

Percentage of \$10.00 Wagers to Total Pool. Percentage of \$5.00 Wagers to Total Pool

Percentage of \$2.00 Wagers to Total Pool

Percentage of Total Breaks to Total Pool.

Closed December 24, 1965 and January 1, 1966.

Color Registrations (Counties).....

Totals for Board of Regents Day, March 30; Charity Day, March 31, not included above.

FLORIDA DOWNS, INC.

Horse Track - Oldsmar

50 Racing Days - January 6 to March 19, 1966, Incl. - 50 Performances

Pari-Mutuel Handle	\$8,795,639.00
Average Daily Handle	
Average Wager per Capita	70.51
(Based on Taxable Admissions)	

STATE REVENUE

	3% of P-M Handle (Flat Rate of \$3,000.00
	per Day) (Counties)\$ 150,000.00
	5% of P-M Handle (Flat Rate of \$1,000.00
	per Day) (Old Age Assistance)
	50% of Breaks (Old Age Assistance)
	Admission Tax (Counties)
	\$ 280,090.57
ŝ	Occupational Licenses (Counties) 10,495.50
0	Assumed Names (Counties)
	Color Registrations (Counties)
	Total State Revenue

Total Paid Attendance	
Average Daily Paid Attendance	2,495
TOTAL REVENUE FROM P-M HANDL	E
Track Share of P-M Handle after Flat Rate to	
State is Deducted (12.73%)	\$1,119,345.85
Distributed to Public from P-M Handle (83.74%)	\$7,365,065.10
Percentage of Daily Double to Total Pool	9.09%
Percentage of Perfecta to Total Pool	6.53%
Percentage of \$50.00 Wagers to Total Pool	
Percentage of \$10.00 Wagers to Total Pool	
Percentage of \$5.00 Wagers to Total Pool	14.08%
Percentage of \$2.00 Wagers to Total Pool	
Percentage of Total Breaks to Total Pool	

Pool	Amount	\$50.00) Wagers	\$10.00) Wagers	\$5.00	Wagers	\$2.00	Wagers
Classification	Wagered	Number	Amount	Number	Amount	Number	Amount	Number	Amount
Daily Double	\$ 799,648.00	-	\$ -	5,563	\$ 55,630.00	-	\$ -	372,009	\$ 744,018.00
Perfecta	574,660.00	-	-	4,179	41,790.00	-	- •	266,435	532,870.00
Win	3,964,668.00	5,757	287,850.00	141,119	1,411,190.00	143,072	715,360.00	775,134	1,550,268.00
Place	1,982,943.00	2,038	101,900.00	56,014	560,140.00	67,689	338,445.00	491,229	982,458.00
Show	1,473,720.00	1,175	58,750.00	31,723	317,230.00	36,858	184,290.00	456,725	913,450.00
TOTAL	\$8,795,639.00	8,970	\$448,500.00	238,598	\$2,385,980.00	247,619	\$1,238,095.00	2,361,532	\$4,723,064.00

Closed January 17, 24, 31; February 7, 14, 21, 28; March 7, 1966. Totals for Board of Regents Day, January 25; University of Tampa Academic Day, February 4; University of Tampa Athletic Day, February 11; Charity Days, January 11 and 18, not included above.

GULFSTREAM PARK RACING ASSOCIATION, INC.

Horse Track - Hallandale

40 Racing Days - March 4 to April 20, 1966, Incl. - 40 Performances

	Pari-Mutuel Handle	69.00	Total Paid Attendance.	445,858
	Average Daily Handle 1,358,9	59.22	Average Daily Paid Attendance	11,146
	Average Wager per Capita	21.92		
	(Based on Taxable Admissions)		TOTAL REVENUE FROM P-M HANDLE	
			7% of P-M Handle\$ 3.	805,085.83
	STATE REVENUE			
	3% of P-M Handle (Counties)\$ 1,630,7	51.07	Distributed to Public from P-M Handle (83.90%) \$45.	605,442.85
	5% of P-M Handle (Old Age Assistance) 2,717,9		Distributed to Public from Track for Minus Pool	15,746.35
	50% of Breaks (Old Age Assistance) 299,5			
	Admission Tax (Counties)		Total Distributed to Public	621,189.20
	\$ 4,798,2	01.74	Percentage of Daily Double to Total Pool	9.09%
en	Occupational Licenses (Counties)	64.75	Percentage of Perfecta to Total Pool	4.77%
1		50.00	Percentage of \$100.00 Wagers to Total Pool	12.63%
		69.00	Percentage of \$50.00 Wagers to Total Pool	14.42%
		Contraction of the second	Percentage of \$10.00 Wagers to Total Pool	25.94%
	Total State Revenue	85.49	Percentage of \$5.00 Wagers to Total Pool	14.76%
			Percentage of \$2.00 Wagers to Total Pool	32.26%
			Percentage of Total Breaks to Total Pool.	1.10%

Pool Amount			\$50.00	Wagers	\$10.00	Wagers	\$5.00	Wagers	\$2.00 Wagers		
Wagered	Number	Amount	Number	Amount	Number	Amount	Number	Amount	Number	Amount	
\$ 4,943,231.00	-	\$ -	-	\$ -	116,290	\$ 1,162,900.00	110,965	\$ 554,825.00	1,612,753	\$ 3,225,506.00	
2,590,396.00	-	-	-	-	117,540	1,175,400.00	-	-	707,498	1,414,996.00	
29,366,228.00	48,397	4,839,700.00	101,379	5,068,950.00	845,650	8,456,500.00	844,916	4,224,580.00	3,388,249	6,776,498.00	
10,359,774.00	11,988	1,198,800.00	32,607	1,630,350.00	218,126	2,181,260.00	384,176	1,920,880.00	1,714,242	3,428,484.00	
7,098,740.00	8,254	825,400.00	22,769	1,138,450.00	112,190	1,121,900.00	264,918	1,324,590.00	1,344,200	2,688,400.00	
\$54,358,369.00	68,639	\$6,863,900.00	156,755	\$7,837,750.00	1,409,796	\$14,097,960.00	1,604,975	\$8,024,875.00	8,766,942	\$17,533,884.00	
	Wagered \$ 4,943,231.00 2,590,396.00 29,366,228.00 10,359,774.00	Wagered Number \$ 4,943,231.00 - 2,590,396.00 - 29,366,228.00 48,397 10,359,774.00 11,968 7,098,740.00 8,254	Wagered Number Amount \$ 4,943,231.00 - \$ - 2,590,396.00 - - 29,366,228.00 48,397 4,839,700.00 10,359,774.00 11,988 1,198,800.00 7,098,740.00 8,254 825,400.00	Wagered Number Amount Number \$ 4,943,231.00 - \$ -	Wagered Number Amount Number Amount 4,943,231.00 -	Wagered Number Amount Number Amount Number 4,943,231.00 - - - 116,290 2,590,396.00 - - - 117,540 29,366,228.00 48,397 4,839,700.00 101,379 5,068,950.00 845,650 10,359,774.00 11,988 1,198,800.00 32,607 1,630,350.00 218,126 7,098,740.00 8,254 825,400.00 22,769 1,138,450.00 112,190	Wagered Number Amount Number Amount Number Amount 4,943,231.00 - \$ - \$ - 116,290 \$ 1,162,900.00 2,590,396.00 - - - 117,540 1,175,400.00 29,366,228.00 48,397 4,839,700.00 101,379 5,068,950.00 845,650 8,456,500.00 10,359,774.00 11,988 1,198,800.00 32,607 1,630,350.00 218,126 2,181,260.00 7,098,740.00 8,254 825,400.00 22,769 1,138,450.00 112,190 1,121,900.00	Wagered Number Amount Number Amount Number Amount Number 4,943,231.00 - \$ - \$ 116,290 \$ 1,162,900.00 110,965 2,590,396.00 - - - 117,540 1,175,400.00 - 29,366,228.00 48,397 4,839,700.00 101,379 5,068,950.00 845,650 8,456,500.00 844,916 10,359,774.00 11,988 1,198,800.00 32,607 1,630,350.00 218,126 2,181,260.00 384,176 7,098,740.00 8,254 825,400.00 22,769 1,138,450.00 112,190 1,121,900.00 264,918	Wagered Number Amount Number Amount Number Amount Number Amount 4,943,231.00 - - - 116,290 \$ 1,162,900.00 110,965 \$ 554,825.00 2,590,396.00 - - - 117,540 1,175,400.00 - - 29,366,228.00 48,397 4,839,700.00 101,379 5,068,950.00 845,650 8,456,500.00 844,916 4,224,580.00 10,359,774.00 11,988 1,198,800.00 32,607 1,630,350.00 218,126 2,181,260.00 384,176 1,920,880.00 7,098,740.00 8,254 825,400.00 22,769 1,138,450.00 112,190 1,121,900.00 264,918 1,324,590.00	WageredNumberAmountNumberAmountNumberAmountNumberAmountNumber\$ 4,943,231.00-\$\$ 116,290\$ 1,162,900.00110,965\$ 554,825.001,612,7532,590,396.00117,5401,175,400.00707,49829,366,228.0048,3974,839,700.00101,3795,068,950.00845,6508,456,500.00844,9164,224,580.003,388,24910,359,774.0011,9881,198,800.0032,6071,630,350.00218,1262,181,260.00384,1761,920,880.001,11,1,1,1,2,40.007,098,740.008,254825,400.0022,7691,138,450.00112,1901,121,900.00264,9181,324,590.001,344,200	

Closed April 8, 1966. Totals for Board of Regents Days, April 22 (for Hialeah) and 25; Charity Days, April 21 and 26 (for Hialeah), and 23 and 27, not included above.

HIALEAH RACE COURSE, INC.

Horse Track - Hialeah

40 Racing Days - January 17 to March 3, 1966, Incl. - 40 Performances

Pari-Mutuel Handle	Total Paid Atte
Average Daily Handle	Average Daily
Average Wager per Capita	
(Based on Taxable Admissions)	то
	7% of P-M Hand

STATE REVENUE

	3% of P-M Handle (Counties)					à.	.\$	2,333,998.74
	5% of P-M Handle (Old Age Assistance)	١.						3,889,997.90
	50% of Breaks (Old Age Assistance)					i.		453,347.95
	Admission Tax (Counties)							199,858.29
52							\$	6,877,202.88
-	Occupational Licenses (Counties)							9,153.00
	Assumed Names (Counties)							1,700.00
	Color Registrations (Counties)							221.00
	Total State Revenue	1	•		•		.\$	6,888,276.88

	3,604
Average Daily Paid Attendance	5,090
TOTAL REVENUE FROM P-M HANDLE	
7% of P-M Handle \$ 5,445,99	7.06
Distributed to Public from P-M Handle (83.83%) \$65,223,26	
Distributed to Public from Track for Minus Pool 40,11	0.80
Total Distributed to Public	9.40
	.14%
	.05%
	.20%
Percentage of \$10.00 Wagers to Total Pool 25	.13%
Percentage of \$5.00 Wagers to Total Pool 13	.96%
	.66%
Percentage of Total Breaks to Total Pool	.17%

Pool	Amount	\$100.0	00 Wagers	\$50.0	0 Wagers	\$10.00	0 Wagers	\$5.00	Wagers	\$2.00	Wagers
Classification	Wagered	Number	Amount	Number	Amount	Number	Amount	Number	Amount	Number	Amount
Daily Double	\$ 7,108,675.00		\$ -	-	\$ -	188,973	\$ 1,889,730.00	197,969	\$ 989,845.00	2,114,550	\$ 4,229,100.00
Win	45,121,128.00	64,828	6,482,800.00	207,579	10,378,950.00	1,280,498	12,804,980.00	1,153,584	5,767,920.00	4,843,239	9,686,478.00
Place	16,090,543.00	18,677	1,867,700.00	66,424	3,321,200.00	321,930	3,219,300.00	481,885	2,409,425.00	2,636,459	5,272,918.00
Show	9,479,612.00	10,253	1,025,300.00	40,311	2,015,550.00	163,484	1,634,840.00	338,916	1,694,580.00	1,554,671	3,109,342.00
TOTAL	\$77,799,958.00	93,758	\$9,375,800.00	314,314	\$15,715,700.00	1,954,885	\$19,548,850.00	2,172,354	\$10,861,770.00	11,148,919	\$22,297,838.00

TROPICAL PARK, INC.

Horse Track - Coral Gables

40 Racing Days - December 1, 1965 to January 15, 1966, Incl. - 40 Performances

	Pari-Mutuel Handle	'Total Paid Attendance
	Average Daily Handle	Average Daily Paid Attendance.
	Average Wager per Capita	
	(Based on Taxable Admissions)	TOTAL REVENUE
		7% of P-M Handle
	STATE REVENUE	
	3% of P-M Handle (Counties)\$ 1,111,242.90	Distributed to Public from P-M
	5% of P-M Handle (Old Age Assistance) 1,852,071.50	Distributed to Public from Trac
	50% of Breaks (Old Age Assistance) 204,091.23	
	Admission Tax (Counties)	Total Distributed to Public
	\$ 3,252,813.18	Percentage of Daily Double to T
	Occupational Licenses (Counties)	Percentage of Optional Twin Do
2		rescensible of optional 1 will bo

3% of P-M Handle (Counties)				•		.\$	1,111,242.90
5% of P-M Handle (Old Age Assistance).							1,852,071.50
50% of Breaks (Old Age Assistance)							204,091.23
Admission Tax (Counties)	•	÷		•	*	ù.	85,407.55

	Total State Revenue	ť	•	•			•		,	ł	•	•	•	.\$	3,300,842.93
ω	Assumed Names (Counties) Color Registrations (Counties)	•	•	•	;	•	•	•	•	•	•	•	•	•	9,400.00 1,174.00
53	Occupational Licenses (Counties)										•				3,252,813.18 37,455.75

Average Daily Paid Attendance	6,922
TOTAL REVENUE FROM P-M HANDLE	
7% of P-M Handle\$ 2,59	2,900.10
Distributed to Public from P-M Handle (83.90%)\$31,07	7,033.20
Distributed to Public from Track for Minus Pool	541.40
Total Distributed to Public	7,574.60
Percentage of Daily Double to Total Pool	8.57%
Percentage of Optional Twin Double to Total Pool	6.30%
Percentage of Perfecta to Total Pool	3.99%
Percentage of \$100.00 Wagers to Total Pool	5.15%
Percentage of \$50.00 Wagers to Total Pool	23.18%
Percentage of \$10.00 Wagers to Total Pool	26.62%
Percentage of \$5.00 Wagers to Total Pool	12.84%
Percentage of \$2.00 Wagers to Total Pool	32.22%
Percentage of Total Breaks to Total Pool	1.10%

. . . .

.

276,883

Pool	Amount	\$100.00	Wagers	\$50.00	Wagers	\$10.00	Wagers	\$5.00	Wagers	\$2.00	Wagers
Classification	Wagered	Number	Amount	Number	Amount	Number	Amount	Number	Amount	Number	Amount
Daily Double \$	3,174,914.00		\$ -	4,657	\$ 232,850.00	92,777	\$ 927,770.00	-	\$ -	1,007,147	\$ 2,014,294.00
Optional Twin Double	2,334,080.00	-	-	-	-	80,727	807,270.00		-	763,405	1,526,810.00
Perfecta	1,478,138.00	-	-	-	-	57,528	575,280.00	-	—	451,429	902,858.00
Win	19,454,216.00	14,379	1,437,900.00	113,101	5,655,050.00	541,504	5,415,040.00	546,838	2,734,190.00	2,106,018	4,212,036.00
Place	6,434,881.00	3,028	302,800.00	32,881	1,644,050.00	141,945	1,419,450.00	237,615	1,188,075.00	940,253	1,880,506.00
Show	4,165,201.00	1,655	165,500.00	21,053	1,052,650.00	71,471	714,710.00	166,591	832,955.00	699,693	1,399,386.00
TOTAL	37,041,430.00	19,062	\$1,906,200.00	171,692	\$8,584,600.00	985,952	\$9,859,520.00	951,044	\$4,755,220.00	5,967,945	\$11,935,890.00

Totals Regents Day, November 30; Miami-Dade Junior College Days, November 26 (for Hialeah) and 29; Charity Days, November not included above.

