# 39<sup>th</sup>

## **Annual Report**

of the

DIVISION OF PARI-MUTUEL WAGERING DEPARTMENT OF BUSINESS REGULATION

to the

## HONORABLE CLAUDE R. KIRK Governor of Florida


## FOR THE FISCAL YEAR ENDING June 30, 1970




ALFRED S. AUSTIN, Chairman FRED J. ACKEL, DDS, Secretary J. B. SMITH, Member JAMES W. TAYLOR, Member L. B. WALKER, Member

F351.76s W131 3904

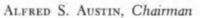
FLORIDA STATE LIBRARY





Members of the DIVISION OF PARI-MUTUEL WAGERING DEPARTMENT OF BUSINESS REGULATION







FRED J. ACKEL, DDS, Secretary




Ј. В. Ѕмітн



JAMES W. TAYLOR



L. B. WALKER



# 39<sup>th</sup>

## **Annual Report**

## of the

## DIVISION OF PARI-MUTUEL WAGERING DEPARTMENT OF BUSINESS REGULATION

to the

HONORABLE CLAUDE R. KIRK Governor of Florida

FOR THE FISCAL YEAR ENDING June 30, 1970



ALFRED S. AUSTIN, Chairman FRED J. ACKEL, DDS, Secretary J. B. SMITH, Member JAMES W. TAYLOR, Member L. B. WALKER, Member

## TABLE OF CONTENTS

÷

COMMENTARY	3	thru	16
PAID ATTENDANCE, P/M HANDLE, STATE REVENUE Season 1931-32 thru 1969-70 (Exhibit A)		17	
STATEMENT OF RECEIPTS AND EXPENDITURES (Exhibit B)	18	thru	21
SUMMARY OF RACING REVENUES (Exhibit C)		Inser	t
SCHOLARSHIP FUND DAY RECEIPTS (Exhibit D)		22	
EDUCATIONAL SURVEY TRUST FUND RECEIPTS (Exhibit D)		22	
ESCHEAT PARI-MUTUEL TICKETS RECEIPTS (Exhibit E)		23	
ADDITIONAL DAYS GRANTED FOR CHARITABLE PURPOSES (Exhibit F)		24-25	
RACING REVENUE COLLECTED BY GEOGRAPHIC LOCATIONS (Exhibit G)		26	
LIST OF OFFICERS AND DIRECTORS OF ASSOCIATIONS (Exhibit H)	27	thru	33
ASSOCIATION STATISTICAL SUMMARIES:			
Dog Tracks	34	thru	50
Jai Alai Frontons	51	thru	56
Harness Tracks		57	
Horse Tracks	58	thru	63

# Thirty-ninth Annual Report

to the

## GOVERNOR OF FLORIDA

from

## DIVISION OF PARI-MUTUEL WAGERING DEPARTMENT OF BUSINESS REGULATION

JULY 1, 1969 THROUGH JUNE 30, 1970

July 1, 1970

His Excellency Claude R. Kirk Governor of Florida Tallahassee, Florida

Dear Sir:

In compliance with the requirements of Chapter 550.02, subsection 2, Florida Statutes, the Division of Pari-Mutuel Wagering (Florida State Racing Commission) submits this, its Thirty-Ninth Annual Report for the period beginning July 1, 1969, and ending with the close of business on June 30, 1970.

During the year in review, the membership of the Racing Commission consisted of the following named persons:

First District	:	Alfred S. Austin, Tampa
Second District	:	James W. Taylor, Jacksonville
Third District	;	L. B. Walker, Panama City
Fourth District	:	Fred J. Ackel, DDS, Ft. Lauderdale
Fifth District	•	L. D. Plante, Oviedo July 1 through May 30, 1970
		I B C-H OI I

J. B. Smith, Orlando June 30, 1970 to present.

During the year in review, L. B. Walker served as Chairman until October 24, at which time he was succeeded by Alfred S. Austin, who served in this office through the remainder of the fiscal year. L. D. Plante served as the Commission Secretary until his resignation, and he was succeeded in this capacity by Dr. Fred J. Ackel on June 5. The Commission was represented in its legal affairs by Judson A. Samuels of Hollywood until October and by Shelby Highsmith of Miami for the remainder of the fiscal year. The Commission held thirteen formal meetings on the following dates and at the indicated locations during this year:

July 2, 1969	Miami
August 14, 1969	Miami
September 12, 1969	Miami
October 24, 1969	Miami
November 10, 1969	Miami
December 5, 1969	Miami
January 9, 1970	Tampa
January 23, 1970	Miami
March 6, 1970	Miami
April 2, 1970	Tampa
April 13, 1970	Miami
May 14 & 15, 1970	Miami
June 5, 1970	Miami

#### PERMIT HOLDERS

There are thirty-one valid permits to conduct pari-mutuel wagering in the varied fields of thoroughbred, harness horse, quarter horse, greyhound racing and jai-alai frontons operating under the jurisdiction of the Division of Pari-Mutuel Wagering.

During the year in review, pari-mutuel activities were conducted by thirty of these permit holders under annual licenses issued by the Racing Commission. Seventeen permit holders operated greyhound tracks, six operated jai-alai frontons, six operated thoroughbred horse tracks and one conducted a harness meeting. Detailed statistical analyses of each of these operations are included as Exhibits to this report.

A new permit was authorized by the 1969 Legislature for the operation of summer thoroughbred racing in Dade County. The Racing Commission granted this permit to the Miami Beach Jockey Club, Inc., at its July 2, 1969 meeting. This track opened for business May 6, 1970, using leased facilities at Tropical Park. The permit held by Seminole Park & Fairgrounds, Inc., a night horse track in Casselberry which last operated in 1967, was reactivated on April 20, 1970.

The one inactive permit is issued to Bayard Raceways, Inc., which holds the right to conduct racing at the Ponce de Leon Raceway, Bayard, Florida, and which has been dormant for the past ten years. This permit holder has applied for and received operating dates for the fall of 1970.

#### ADMINISTRATION

George D. Johnson, Jr., Division Director, administered the many and varied activities of the Racing Commission. He was ably assisted by Dr. P. H. Dougherty, Laboratory Manager; Tom C. Parker, Chief Investigator; and Tom G. Ozmer, Jr., Administrative Assistant.

The records of all racing activities in the State are maintained and controlled at the Division Office located in the State Office Building, 1350 N. W. 12th Avenue, Room 510, Miami, Florida. Since this report contains but a small fraction of these records, any additional information will be gladly furnished upon request.

The 1969-70 fiscal year saw the end of an era and the beginning of a new one, as the 1969 Legislature reorganized the executive branch of State government. In this reorganizational structure the Racing Commission was kept as a board, but placed into the Department of Business Regulation and made a Division thereof. The Racing Commission continues to exercise its powers, duties and functions as in the past, subject to the review and approval of the Department.

ł

The complete review of all rules and regulations promulgated by this body begun three years ago was completed during 1970 with the revision of the jai-alai and quarter horse rule books. The continuation of training seminars for our track and fronton State employees effected a closer working relationship with our Miami office personnel, such training sessions being held at Tampa in October, at Miami in December, and the third at Tallahassee in April. All were well attended and we found them to be of great benefit.

For the past three years a feasibility study has been conducted by our accounting staff to determine the practical aspects of using electronic calculators in lieu of auditor personnel at the tracks and frontons to see if, by the use of such mechanical devices, this work could be done with more efficiency and at less cost. After reviewing this study your Commission concluded that the use of electronic calculators would save the taxpayers of the State of Florida in excess of \$100,000. annually, and directed the staff to secure twenty such machines. We are pleased to report that twelve of these calculators were in operation by the close of the fiscal year and the balance will be placed into the field with the opening of the winter operations.

#### INVESTIGATION BUREAU

In order to better protect the public the Racing Commission maintains an investigation bureau whose duty is to enforce the laws of Florida and the rules and regulations of racing as enacted by the Commission. This bureau works closely with the local law enforcement agencies and the associations' own security forces to effectively promote and correlate the investigation of all illegal activities at the race tracks and frontons in the State.

This Bureau also concerns itself with the enforcement of Florida Statute 550.27, commonly called the "85% law", which requires that at least this percentage of the employees at each track or fronton be bona fide Florida residents and that such a percentage of the weekly payroll be paid to them. This law assures local residents of a fair opportunity for employment at the pari-mutuel establishments.

During the past fiscal year this bureau, together with the security departments of tracks and frontons, was instrumental in the ejection of three hundred and twenty-nine undesirables from the grounds of the various associations.

Florida Statutes require that all persons employed in the industry be licensed, fingerprinted and photographed. The Investigation Bureau is responsible for the supervision of this activity and, through the use of data processing equipment, maintains a complete up-to-date record on each person. During the past season 24,488 occupational licenses were issued, an increase of 14%. Of this number 8,298 persons required new fingerprints and photographs. This increases the total to 52,523 persons whose prints are on file with this agency.

#### LABORATORY

The Commission Laboratory, the oldest of its kind in the United States, enjoys a top reputation among the racing laboratories of the world. Its function is the detection of micro quantities of drugs in the saliva and urine of racing animals which might affect their performance. Such samples are taken by licensed veterinarians who are employed by the Division. During the year in review a record 25,521 samples were received, with a total of 31,549 analyses being performed on them. The cost per analysis was \$2.67. Of these samples only twenty-one (eleven greyhound, nine horse, one harness) were identified as chemically positive, and appropriate investigative action was taken.

In addition to its analytical purposes, the laboratory also maintains an active and continuous research program of new drugs. It also conducts evaluations of new analytical methods of metabolite excretion studies. As a result of these studies during the past year the Racing Commission amended its medication rule to permit the use of hemostats and steroids at thoroughbred tracks.

During the past racing season the method of collecting urine samples at the thoroughbred tracks was changed by having our personnel use the receiving barns as detention areas. A rule amendment was passed requiring each track to construct and have ready for the 1971 season, a separate detention barn for the Division's exclusive use in collecting such urine samples.

#### SCOPE OF RACING

The upward trend of recent years continued with State tax revenues derived from the pari-mutuel industry breaking all records, and there is every indication that such growth will continue. Revenues increased 10.97%, attendance 8.3%, and the pari-mutuel wagering increased in excess of 13%. Each of the 67 Counties of the State benefited by receiving a record \$412,000. of which \$295,000. was apportioned under the old racing laws and \$117,000. came from the additional taxes levied by the 1955 Legislature. The steady rise in the sums received by each County over the past five years is shown below:

1970 -	\$412,000
1969 -	370,000
1968 -	319,000
1967 -	295,000
1966 -	290,000

Although the sum of \$53,217,433.77 was collected by the Racing Commission during the fiscal year, only 2.09% was expended in controlling, directing and supervising the operation of the entire industry. Further economies in our agency's operations were reflected in returning to the Counties the sum of \$62,534.35 from our budgetary appropriations for further distribution.

In addition, the General Revenue Fund received in excess of 21 million dollars from pari-mutuel operations. This money was used to support the varied functions of our State government. Other beneficiaries of pari-mutuel revenues were the State's school system and many charitable organizations. The various exhibits included in this report show these disbursements in detail.

#### DIVISION OF PARI-MUTUEL WAGERING

A recapitulation of the pari-mutuel handle, attendance and tax revenue amounts, along with the percentages of increase and/or decrease for each licensee is as follows:

### **COMPARATIVE DATA**

JULY 1, 1969 THRU JUNE 30, 1970

Horse Tracks	Days	Paid Attendance	Pari-Mutuel Handle	Revenue To State
Florida Downs & Turf Club, Inc. 1968-1969 1969-1970	50 50	$ \begin{array}{r}121,822\\120,371\\-1.451\\-1.19\%\end{array} $	\$ 9,247,733 9,251,436 + 3,703 + .04%	\$ 286,037.68 272,840.06 
Gulfstream Park Racing Association, Inc. 1968-1969 1969-1970	40 40	443,478	\$ 61,203,487 60,665,432 538,055 87%	\$ 5,343,539.54 5,234,726.52 
Hialeah Race Course, Inc. 1968-1969 1969-1970	40 40	594,153 551,972 - 42,181 - 7.09%	\$ 82,682,903 80,490,345 - 2,192,558 - 2,65%	\$ 7,224,568.17 6,921,423.12 
Miami Beach Jockey Club, Inc. 1968-1969( 1969-1970	DID NO			
Seminole Park & Fairgrounds, Inc. 1968-1969 1969-1970		OT OPERATE 54,562	\$ 3,408,490	\$ 150,921.80
Tropical Park, Inc. 1968-1969 1969-1970	40 40	280,033 267,880 - 12,153 - 4,33%	\$ 42,669,865 44,338,163 + 1,668,298 + 3.90%	\$ 3,723,793.22 3,827,722.02 + 103,928.80 + 2.79%
TOTAL HORSE TRACKS		31800 · · · ·		
1968-1969 1969-1970		$^{1,439,486}_{1,541,647}_{+ 102,161}_{+ 7.09\%}$	\$195,803,988 210,463,107 + 14,659,119 + 7.48%	\$16,577,938.61 17,105,791.68 + 527,853.07 + 3.18%
HARNESS TRACKS				
Tourist Attractions, Inc. 1968-1969 1969-1970	77 90 + 13	$\begin{array}{r} 207,651\\ 278,667\\ + 71,016\\ + 34.19\%\end{array}$	\$ 12,427,482 15,758,889 + 3,331,407 + 26.80%	\$ 980,882.63 1,244,154.56 + 263,271.93 + 26.84%
TOTAL HARNESS 1969-1970 1969-1970	77 90 + 13	$\begin{array}{r} 207,651\\ 278,667\\ + 71,016\\ + 34.19\%\end{array}$	\$ 12,427,482 15,758,889 + 3,331,407 + 26.80%	\$ 980,882.63 1,244,154.56 + 263,271.93 + 26.84%

7

	Days	Paid Attendance	Pari-Mutuel Handle	Revenue To State
AI-ALAI FRONTONS				
Florida Jai-Alai, Inc. (Orla	ndo)			
1968-1969 1969-1970	105 105	204,603 228,555	\$ 7,382,738 9,307,200	\$ 401,081.19 503,483.93
	107	+ 23,952	+ 1,924,462	+ 102,402.74
		+ 11.70%	+ 26.06%	+ 25.53%
The Fronton, Inc. (West I	Palm Bea	ach)		
1968-1969 1969-1970	105 105	217,584 252,542	\$ 6,799,721 9,343,292	\$ 376,960.28 511,078.04
	107	+ 34.958	$+\frac{2,543,571}{2,543,571}$	+ 134.117.76
		+ 16.06%	+ 37.40%	+ 35.57%
Gandy Operating Co., Inc.				
1968-1969 1969-1970	105 105	196,051 295,492	\$ 6,259,959 10,256,399	\$ 344,339.39
17071770	105	$+ \frac{299,492}{99,441}$	+ 3,996,440	$+ \frac{559,044.10}{214,704.77}$
		+ 50.72%	+ 63.84%	+ 62.35%
Miami Jai-Alai, Inc.				5
1968-1969 1969-1970	105 105	608,807	\$ 22,860,813	\$ 1,265,072.0
1707-17/0	105	$+ \frac{707,957}{99,150}$	$+\frac{29,935,430}{7,074,617}$	$+ \frac{1,633,679.9}{368,607.9}$
		+ 16.28%	+ 30.94%	+ 368,607.9 + 29.13%
Monro Operating Co., Inc.	(Dania)			
1968-1969	105	442,400	\$ 14,633,484	\$ 837,962.1
1969-1970	105	$+\frac{476,552}{34,152}$	16,708,541	947,769.9
		+ 7.71%	+ 2,075,057 + 14.18%	+ 109,807.7 + 13.10%
Volusia Jai-Alai, Inc. (Day	ona Bea		2.4	
1968-1969	130	260,159	\$ 9,307,899	\$ 505,321.4
1969-1970	- 3	285,601	11,289,128	608,519.6
	- ,	+ 25,442 + 9,77%	+ 1,981,229 + 21.28%	+ 103,198.1 + 20.42%
Total — Jai-Alai Fronto	NS			
1968-1969	655	1,929,604	\$ 67,244,614	\$ 3,730,136.5
1969-1970	658	2,246,699	86,839,990	4,763,575.5
-	- 3	+ 317,095 + 16.43%	+ 19,595,376 + 29.14%	+ 1,032,839.00
GREYHOUND TRACKS		1 10.13 /0	T 29.17%	+ 27.68%
Associated Outdoor Clubs,		1000		
1968-1969 1969-1970	$     101 \\     101 $	478,059	\$ 26,416,347	\$ 1,891,428.7
1707-1770	101	$+\frac{583,450}{105,391}$	$+\frac{32,679,555}{6,263,208}$	$+\frac{2,368,971.60}{477,542.89}$
		+ 22.04%	+ 23.70%	+ 25.24%
Biscayne Kennel Club, Inc.				
1968-1969 1969-1970	156 100	1,031,425		
	OPERA	673,154 TING DATES	48,006,474 6 FISCAL 1969	3,561,794.58 9-1970)
Bonita-Ft. Myers Corporation				
1968-1969	97	178,940	\$ 8,117,841	\$ 518,565.3
1969-1970	101	200,665	10,155,078	662,414.04
n	- 4	+ 21,725 + 12.14%	+ 2,037,237 + 25.09%	+ 143,848.60 + 27.73%
Daytona Beach Kennel Clu	b, Inc.		=7.0770	41.13%
1968-1969	101	356,497	\$ 18,497,550	\$ 1,297,330.1
1969-1970	102	$+\frac{373,439}{16,942}$	$+\frac{21,690,355}{3,192,805}$	1,532,127.82
-	1	+ 4.75%	+ 17.26%	+ 234,797.67 + 18.09%
		8		1010/ /0

t

Da		Paid Attendance	1	Pari-Mutuel Handle		Revenue To State
	-		-	nanate	_	State
Investment Corporation of South 1968-1969 101	FIODO	550,367	S	32,516,828	\$	2,403,630.86
1969-1970		656,899	+	44,062,265		3,258,074.67
	+	106,532 19.35%	+	11,545,437 35.50%	++	854,443.81 35.54%
Jacksonville Kennel Club, Inc.						
1968-1969		217,174	\$	12,119,416	\$	822,625.39
1969-1970 102		284,104 66,930	+-	14,827,509 2,708,093	+-	1,022,376.08
т 1	+	30.81%	+	22,34%	÷	24.28%
Jefferson County Kennel Club, I		117 767	c	6 451 404	\$	290 007 64
1968-1969 103 1969-1970 103		117,763 125,873	Þ	6,451,404 7,028,134	7	389,992.64 436,200.50
	+	8,110	+	576,730	+	46,207.86
	÷	6.88%	÷	8.93%	+	11.84%
Keys Racing Association, Ltd. 1968-1969 89		42,622	\$	1,728,068	\$	39,150.88
1969-1970	í	41,682	P	1,971,391	Ą	54,598.80
+ 2	-	940	+	243,323	+	15,447.92
	-	2.20%	+	14.08%	+	39.45%
Miami Beach Kennel Club, Inc. 1968-1969 99	0	521,211	\$	30 198 506	S	2,223,812.18
1969-1970 52	2	297.845		18,333,580		1.347.254.98
(CHANGE IN OPE	RATIP	NG DATES	5-r	15CAL 1909	-19/1	))
Orange Park Kennel Club, Inc. 1968-1969 10	3	178,177	S	9,901,751	\$	653,738.63
1969-1970 100	0	207,932		11,811,195	_	800,579.35
- 1	3 +	29,755 16.69%	++	1,909,444 19.28%	++	146,840.72 22.46%
Palm Beach Kennel Clubs, Inc.						
1968-1969 10		491,205		24,459,368		1,763,856.25
1969-1970 109	_	494,548	1 -	27,776,598	1 -	2,008,349.67
τ.	+	.68%	+	13.56%	Ŧ	13.86%
Pensacola Greyhound Racing, Inc						
1968-1969 100 1969-1970 100		203,713 202,753	\$	10,405,753 11,333,871	\$	680,193.22 747,541.88
-		960	+ -	928,118	+-	67,348.66
	-	.47%	÷	8.91%	÷	9.90%
St. Petersburg Kennel Club, Inc. 1968-1969 10		707,062	c	36,330,636	¢	2,663,689.30
1968-1969 10 1969-1970 10		713,860	÷	39,445,157	ş	2,888,392.87
_ 2		6,798	+	3,114,521	+	224,703.57
Sanford-Orlando Kennel Club, In	+	.96%	+	8.57%	+	8.43%
1968-1969 105	5	299,096	\$	18,382,990	\$	1,270,377.20
1969-1970 10	-	304,171		19,576,550		1,355,301.92
	++	5,075 1.69%	++	1,193,560 6.49%	++	84,924.72 6.68%
Sarasota Kennel Club, Inc.		201.200		10 (00 045		
1968-1969 104 1969-1970 101		364,366 383,733	>	19,696,843 22,561,361	\$	1,373,566.54 1,584,356.49
_ 3		19,367	+	2,864,518	+ 7	210,789.95
	+	5.31%	+	14.54%	+	15.34%
		0				

9

Days	A	Paid ttendance			ri-Mutuel Handle		Revenue To State
Washington County Kennel Club, 1968-1969 102 1969-1970 100	Inc.	115,461 125,752			4,557,069 5,288,753	\$	254,649.28 312,344.66
— 2	++	10,291 8.91%	++		731,684 16.05%	++	57,695.38 22.65%
West Flagler Associates, Ltd. 1968-1969 49 1969-1970 101 (CHANGE IN OPER/	ATIN	482,751 999,089 IG DATES		6	9,462,217 2,635,026 SCAL 196		2,192,432.60 4,652,574.33
<u>Total — Doc Tracks</u> <u>1968-1969</u> 1,721 <u>1969-1970</u> <u>1,670</u> 51		6,335,889 6,668,949 333,060	+	39	4,558,893 9,182,852 4,623,959		25,302,208.07 28,593,254.30 3,291,046.23
TOTAL - ALL TRACKS AND FRONT	+ ons	5.26%	÷		12.58%	÷	13.00%
1968-1969 2,623 1969-1970 2,678 + 55		9,912,630 0,735,962 823,332 8.30%	++	71	0,034,977 2,244,838 2,209,861 13,04%		46,591,765.81 51,706,776.12 5,115,010.31 10.97%

This Report Does Not Include The Horse And Harness Purse Fund Breakage Or Charity And Scholarship Day Amounts.

#### ABANDONED PARI-MUTUEL TICKETS

Pursuant to Chapter 550.164, Florida Statutes, it was declared by the legislature that all abandoned pari-mutuel tickets over one year old should escheat to the State for deposit to the Principal of the State School Fund. These funds are used for the support and maintenance of our public schools. Eleven general audits were conducted during the fiscal year verifying the total of \$590,891.25 received by the Division from this source. Exhibit "E" of this report shows in detail the amounts remitted by the individual associations.

Yearly receipts dating from 1957, when the Racing Commission first began collecting these funds, are itemized below:

1957 - \$ 3,992.20	1964 — \$	292,193.60	
10 50 204 440 30		320,530.50	
1959 - 240,545.15	1966 —	425,130.20	
1960 - 311,045.10	1967 —	381,857.30	
1961 - 403,903.95	1968 —	448,161.00	
1962 - 273,272.60	1969 —	513,254.45	
1963 — 265,045.70	1970 —	590,891.25	
	Total - \$4	,674,272.30	

#### SCHOLARSHIP FUND

Pursuant to Chapter 550.08, Florida Statutes, the Legislature authorized the various tracks and frontons to operate additional days of racing for the express purpose of creating and producing State Scholarships for qualified applicants. These funds are the net proceeds derived from these extra days of racing. This Scholarship Fund is administered by the State Board of Regents for Institutions of Higher Learning. A total of \$495,387.58 was deposited to this fund during the past fiscal year. Exhibit "D" of this report shows the amounts raised by the industry.

Since their inception twenty-one years ago these extra days have raised over seven million dollars for our State supported colleges.

1951 — 1952 — 1953 — 1954 — 1955 — 1956 — 1957 — 1958 —	165,830.00 247,260.75 239,147.74 232,907.36 280,506.70 279,227.97 299,070.54 349,514.06 366,481.60 293,901.79	1962 —	364,819.43 316,021.21 408,652.45 393,641.10 399,898.11 474,937.22 462,441.03 419,499.49 541,389.12 447,133.37 495,387.58
		19/0	497,201.20

Total - \$7,477,668.62

#### CHARITY DAYS

Since 1952, Florida Statutes have permitted the race tracks and frontons to operate additional days of racing, wherein the profits would go to recog-nized charities and institutions of higher learning not already participating in a Scholarship Day. These funds are in addition to the other racing revenues detailed in this report by various exhibits. Twenty-eight tracks and frontons participated during the year and conducted extra performances in which a record total of \$1,974,652.56 was raised for approved charitable organizations and schools.

The amounts raised for all charitable organizations since these extra performances were first authorized are as follows:

1953 - \$134,216.40	1962 — \$	494,893.18
1954 - 181,607.07	1963 —	512,177.25
1955 - 269,525.13	1964	617,425.39
1956 - 283,994.60	1965 —	708,474.16
1957 - 334,210.00	1966 —	1,374,485.40
1958 - 376,874.59	1967 —	1,447,868.98
1959 - 444,614.06	1968 —	1,837,697.14
1960 - 524.332.10	1969 —	1,787,869.36
1961 — 520,089.94	1970 —	1,974,652.56
3	Total - \$1	3,825,007.31

#### LEGISLATION

The 1970 session of the Florida State Legislature considered an extra-ordinary number of bills which would have affected the pari-mutuel industry. There were 51 separate bills introduced on 40 topics, with only three (3) finally being enacted:

- (1) Chapter 70-226, Laws of Florida, 1970 amended Sections 550.08, 550.081, 550.26 and 550.33. This act in substance amended Chapter 69-50, Laws of Florida, which was passed by the 1969 Legislature and which authorized the Racing Commission to issue permits and regulate quarter horse racing. This chapter clarified defeate for the 1960 Act. defects found in the 1969 Act.
- (2) Chapter 73-10, Laws of Florida, 1970 amended Section 550.37(4), Florida Statutes, to allow the harness tracks licensed under this chapter to conclude their meets on or before June 1 of each year.
- (3) Chapter 70-447, Laws of Florida, 1970 amended Chapter 551, Florida Statutes by adding Section 17. Under this act the Racing Commission may extend by 24 months the time in which the holder of a ratified permit for jai-alai may construct its fronton.

#### LITIGATION

During the fiscal year ending June 30, 1970, the Division of Pari-Mutuel Wagering and the Florida Racing Commission were parties to litigation as follows:

#### LITIGATION CONCLUDED, INITIATED OR PENDING

1. Hialeah Race Course, Inc. and Tropical Park, Inc., Appellants, vs Gulfstream Park Racing Association, Inc., a Florida Corporation, and Florida State Racing Commission, et al, Appellees, Supreme Court of Florida #39353.

An exhaustive report was made of the background of this case in the 1969 Annual Report to the Governor. On December 19, 1969, the Circuit Court rendered final judgment declaring Section 550.081 (3) Florida Statutes, to be unconstitutional. Subsequently, Hialeah Race Course entered its appeal to the Supreme Court of Florida. The Florida State Racing Commission remained a nominal party. Briefs have been filed by the respective parties and this matter is set for agrument before the Supreme Court during the month of December 1970.

#### W. L. McKnight dba Webster Outdoor Advertising Company vs Florida State Racing Commission, et al, District Court of Appeals, Third District, Case #70-248.

Subsequent to the 1969 Annual Report to the Governor, the Third District Court of Appeals dismissed the plaintiff's appeal on technical grounds. Thereafter, the plaintiff cured the defect by obtaining an appropriate order from the Circuit Court and, again, filed its notice of appeal to the Third District Court of Appeal. Briefs were submitted by the plaintiff and the Florida State Racing Commission and argument was made before the District Court. On May 20, 1970, the Third District Court of Appeal affirmed the order of the Circuit Court, dismissing the action as to the Florida State Racing Commission. Accordingly, this case has been concluded in favor of the Commission and the file has been closed.

#### 3. State of Florida, ex rel., Kenton Wells vs Florida State Racing Commission, et al, Circuit Court, Second Judicial Circuit, Leon County.

On July 18, 1969, Kenton Wells, a citizen and resident of Dade County, Florida, filed a petition for Alternative Writ of Mandamus testing the constitutionality of Sections 550.40 through 550.47, Florida Statutes (South Florida summer thoroughbred racing act). The petition sought to require the Racing Commission to revoke the permit granted under the act. The Circuit Court held that the permit was invalid because no referendum was required by the Commission and issued a Peremptory Writ of Mandamus requiring the Racing Commission to revoke the permit previously granted.

The Racing Commission and the Miami Beach Jockey Club, Inc. appealed the decision to the First District Court of Appeal. After briefs and argument the District Court on October 14 reversed the decision of the Circuit Court and instructed the Circuit Court to enter an order declaring the permit in question valid.

#### 4. James Black vs South Florida Enterprises, Inc., et al, Defendants.

This was an action against South Florida Enterprises and the Florida State Racing Commission for injunctive and declaratory relief. The plaintiff sought a mandatory order requiring Bonita-Fort Myers Corporation (Naples-Fort Myers Kennel Club) to allow the plaintiff to race his dogs and requiring the Racing Commission to insure that the plaintiff not be denied racing privileges at said kennel club. Various motions were filed and without protracted litigation the plaintiff entered a voluntary dismissal on November 6, 1969.

#### 5. State of Florida, ex rel Investment Corporation of South Florida vs Board of Business Regulation of the State of Florida, et al, Supreme Court of Florida, Case #36090.

In August 1969, the Racing Commission adopted the concept of 52 days of competitive racing and 52 days of non-competitive racing for the four (4) South Florida dog tracks. On September 12, 1969, the final dates for the respective tracks under this plan were approved. Pursuant to the provisions of the Reorganization Act of 1969, West Flagler and Biscayne appealed the decision of the Racing Commission to the Board of Business Regulation.

In October of 1969, the Board of Business Regulation reversed the ruling of the Racing Commission and set new dates for the respective tracks. On October 27, 1969, the Racing Commission was served with an Alternative Writ of Mandamus from the Supreme Court of Florida at the behest of Investment Corporation of South Florida.

Thereafter, briefs were filed and arguments were presented to the Supreme Court. On Novmber 3, 1969, the Supreme Court of Florida issued its Peremptory Writ of Mandamus, setting aside the decision of the Board of Business Regulation and reinstating the decision of the Racing Commission.

 Alfred Mones vs Division of Pari-Mutuel Wagering, et al, United States District Court, Southern District of Florida, #70-105 Civ. T.C.

Pursuant to the provisions of Florida Statute Section 849.24(3) Alfred Mones was denied reinstatement as a patron by the Racing Commission on the basis that Mr. Mones was a convicted bookmaker. Thereafter, on January 22, 1970, Mr. Mones filed an action in the United States District Court in Miami seeking to have the Statute declared unconstitutional. Named as parties defendant (in addition to the Racing Commission and its members) were Gulfstream, Hialeah and Tropical Park.

After appropriate pleadings and pre-trial stipulation this matter was submitted to the District Court for decision on memorandums of law submitted by the various parties. It is anticipated that a decision will be forthcoming from the District Court in the near future.

#### H. C. Vandervoort, Jr. vs Department of Business Regulation and the Division of Pari-Mutuel Wagering, Circuit Court, Eleventh Judicial Circuit, Dade County, Florida, #70-3543.

On December 5, 1969, the Racing Commission amended the Jockey Fees Rule, increasing the minimum fees payable to jockeys. On January 27, 1970, Mr. Vandervoort, individually, and as President of the Florida Division of the Horsemen's Benevolent and Protective Association, filed a complaint in the Circuit Court seeking a declaration that said rule is unconstitutional. Appropriate pleadings were filed, the issues were joined, and upon stipulation of counsel the matter was submitted to the Circuit Court for decision upon the memorandums of law of counsel for the respective parties. This matter is presently pending.

#### 8. Miami Beach Jockey Club, Inc. vs Division of Pari-Mutuel Wagering, et al, Supreme Court of Florida, Case #39722.

In January 1970 the Racing Commission approved Saturday matinees for West Flagler summer racing. On January 30, the Miami Beach Jockey Club appealed to the Board of Business Regulation, complaining that the Racing Commission's decision placed greyhound racing in direct competition with afternoon thoroughbred racing in the South Florida area. The Board of Business Regulation affirmed the decision of the Racing Commission. On May 20, the Racing Commission was served with a Petition for Writ of Certiorari to the Supreme Court of Florida. West Flagler and the Board of Business Regulation were joined as respondents. Following appropriate pleadings the Supreme Court of Florida transferred this case to the Third District Court of Appeal where it is presently pending.

#### 9. Robert Martin vs Division of Pari-Mutuel Wagering, et al, Department of Business Regulation, Board of Business Regulation.

Mr. Robert Martin, a jockey, applied to the Racing Commission seeking a waiver of the felony rule in order that he could be licensed. On January 23, 1970, the Racing Commission denied Mr. Martin's application. On January 30, Mr. Martin filed his Notice of Appeal to the Board of Business Regulation. As of June 30, this matter was pending before the Board.

#### 10. Daniel E. Taylor vs Department of Business Regulation and Division of Pari-Mutuel Wagering, Circuit Court, Eleventh Judicial Circuit, Dade County, Florida, #70-3096.

Daniel E. Taylor, licensed horse owner, was the owner of a horse, "Doug Oswald", which was disqualified by the Stewards at Tropical Park, after having been found to have run with medication in its system. The decision of the Stewards, pursuant to the regulation of the Commission, redistributed the purse. Mr. Taylor appealed the Stewards' decision to the Racing Commission. The Commission affirmed the Stewards' decision and Mr. Taylor, thereafter on February 20, 1970, filed suit in the Circuit Court seeking a declaration of unconstitutionality of the rule requiring purse redistribution in such cases. This case is presently pending.

#### 11. State of Florida, ex rel., Tropical Park, Inc. vs Division of Pari-Mutuel Wagering, et al, Circuit Court, Eleventh Judicial Circuit, Dade County, Florida.

On April 6, 1970, Richard E. Gerstein (State Attorney of the Eleventh Judicial Circuit) filed a complaint with the Division of Pari-Mutuel Wagering pursuant to the provisions of Section 104.27 (10), Florida Statutes, citing election law violations on the part of Hialeah, Tropical Park and Gulfstream Park Race Tracks.

The Racing Commission met on April 13, 1970, in special session to conduct an investigation of the allegations contained in Mr. Gerstein's complaint. At the outset of the meeting the Division and Commissioners were served with a Rule NISI In Prohibition enjoining the Division and the Commissioners from proceeding further with the investigation. Thereafter, on April 28, 1970, Mr. Gerstein filed with the Commission his Notice of Withdrawal of Complaint.

#### William Katz vs Florida State Racing Commission, Circuit Court, 11th Judicial Circuit of Florida, Case #70-9828.

William Katz, greyhound owner-trainer, was cited before the Racing Commission on June 5, 1970 for a rules violation. Prior to the hearing Mr. Katz filed a complaint in the Circuit Court seeking a temporary injunction against the Racing Commission and a declaratory judgment of the unconstitutionality of the rule involved. By appropriate pleadings the issues were joined and this matter is presently pending disposition by the Circuit Court.

13. Biscayne Kennel Club, Inc. vs Division of Pari-Mutuel Wagering, et al, Department of Business Regulation, Board of Business Regulation, #70-9R and 70-15R. On May 15, 1970, the Racing Commission approved and set dates for the 1970-1971 greyhound racing season for the four South Florida dog racing tracks. The Commission again adopted the concept of 52 days of competitive racing and 52 days of non-competitive racing. On June 10, 1970, Biscayne Kennel Club filed its appeal before the Board of Business Regulation. Thereafter, on June 15, 1970, West Flagler filed its joinder in Biscayne's appeal. As of June 30, this matter was pending before the Board of Business Regulation.

#### 14. Harry Albert Brown vs Division of Pari-Mutuel Wagering, et al, Department of Business Regulation, Board of Business Regulation, #70-13R.

Mr. Brown, dog-trainer, was found guilty of a rule violation by the judges at Miami Beach Kennel Club. Mr. Brown appealed the judges' decision to the Racing Commission and in conjunction therewith obtained a Stay Order from the Circuit Court, Dade County, Florida. The Racing Commission affirmed the judges' decision and on June 10, 1970, Mr. Brown served his Notice of Appeal to the Board of Business Regulation. As of June 30, this matter was pending before the Board.

#### 15. Frederick William Lippi vs Division of Pari-Mutuel Wagering, et al, Department of Business Regulation, Board of Business Regulation.

Mr. Lippi applied to the Racing Commission seeking a waiver of the felony rule in order that he could be licensed as a horse owner. The Commission denied Mr. Lippi's application. On June 11, 1970, Mr. Lippi filed his Notice of Appeal with the Board of Business Regulation seeking a reversal of the Commission's denial of his application. As of June 30, this matter was pending before the Board.

In addition to the foregoing, the Commission, during the past fiscal year, sat in quasi-judicial session on nine (9) occasions and considered 153 individual cases.

#### NATIONAL COORDINATION

Members of the Florida State Racing Commission are members of the National Association of State Racing Commissioners, an organization made up of Commissioners from all of the various States having legalized pari-mutuel activities. Through the exchange of information and ideas, the National Association is of great benefit to each member of the Association. Under a reciprocity agreement, each state recognizes rulings made by any other state racing board.

The 1970 Convention was held in Miami during March, with Florida being the host state. We were honored by the election of L. B. Walker to the office of First Vice President of this organization. Those attending in addition to Mr. Walker were Chairman Alfred S. Austin; L. D. Plante, Commission Secretary; and George D. Johnson, Jr., Director.

The Association of Official Racing Chemists also held their convention in Miami, in conjunction with the National Association of State Racing Commissioners. Florida was represented by its Laboratory Manager, Dr. P. H. Dougherty, who was elevated to Fellowship status during the convention.

#### FLORIDA BREEDING

This fiscal year has seen a continued expansion of the thoroughbred breeding industry in Florida and more laurels for Florida-bred runners in the major stakes competition throughout the country. It was but a short twenty years ago that the first Florida-bred horse won a stakes race in major competition in New York. In comparison, for the first four months of the New York 1970 season, out of 45 stakes contested for, twelve of them were won by Florida-breds. This is the finest evidence to show the impact that the Florida breeding industry has had on the national scene. Further evidence that Florida is definitely established as one of the Nation's top market places for thoroughbreds is the report of the Florida Breeders' Sales Company that their auctions conducted during the months of October in Ocala and February at Hialeah grossed over seven million dollars. This continued increase established anew the value of the breeding industry to our State's economic picture.

#### CONCLUSION

We, the members of the Florida State Racing Commission, express to you our appreciation for the trust and confidence which you have placed in us. We assure you that we will always protect the interest of the public, members of the various phases of the racing industry, and the State of Florida, by seeing to it that racing is conducted in only the highest possible manner.

#### Respectfully,

ALFRED S. AUSTIN, Chairman FRED J. ACKEL, DDS, Secretary J. B. SMITH, Member JAMES W. TAYLOR, Member L. B. WALKER, Member EXHIBIT "A"

#### DIVISION OF PARI-MUTUEL WAGERING PAID ATTENDANCE, PARI-MUTUEL HANDLE, STATE REVENUE

Season 1931-32 Thru Season 1969-70

State

Revenue Number as a Per Cent Total of Racing Pari-Mutuel Total Total Paid of Handle Days Handle State Revenue Attendance Season 1931-1932 462 1,157,161 17,365,424.00 4.24% \$ 737,300.70 \$ 3.99 1932-1933 550 1,281,017 19,146,938.00 763,877.09 609 1,591,024 27,549,567.00 3.89 1,072,364.22 1933-1934 36,577,493.00 3.83 1934-1935 775 2,024,636 1,401,176.87 1935-1936 906 38,826,132.00 3.70 1,436,957.07 1,854,292 1,750,957.07 1,838,338.53 1,969,740.68 2,000,758.63 2,302,834.13 2,436,374.09 4,392,861.86 1,966,097,70 2,330,964 2,401,367 2,373,271 2,517,436 2,695,464 2,195,080 1,029 1936-1937 50,121,647.00 3.67 54,047,114.00 55,272,416.00 64,388,377.00 68,280,202.00 1937-1938 1,053 3.64 1,025 1,057 3.62 1938-1939 3.58 1939-1940 3.57 6.91 1940-1941 902 1941-1942 972 63,601,585.00 26,658,646.00 1942-1943 734 854,256 4.00 1,066,087.70 1,066,087.70 6,824,272.72 2,007,853.08 15,554,033.94 14,680,730.51 13,542,407.27 13,222,461.84 13,101,521.89 14,997,486.10 18,090,497.77 19,734,513.61 20,026.021.78 982 109,561,969.00 35,171,557.00 1943-1944 2,458,933 6.23 5.71 1944-1945 333 945,341 55,171,557.00 211,571,289.00 194,710,333.00 180,647,561.00 178,8171,736.00 178,842,858.00 204,385,597.00 248,728,380.00 248,728,380.00 7.35 7.54 7.50 7.42 7.33 1945-1946 4,448,084 4,444,543 4,344,479 4,641,038 4,539,742 4,643,293 1946-1947 1947-1948 1948-1949 1949-1950 7.34 1950-1951 5,279,674 5,732,369 5,812,577 1951-1952 \_\_\_\_ 1,432 7.27 7.24 272,696,059.00 276,681,999.00 1952-1953 \_ 1,549 1953-1954 7.24 20,026,021.78 \_\_\_\_ 1,722 1,731 1,879 1,907 2,012 2,055 2,180 2,216 2,273 2,276 2,335 2,318 2,318 2,498 2,596 2,537 2,678 284,044,131.00 310,681,432.00 5,809,467 1954-1955 \_ 1,731 7.22 20,521,462.81 5,915,941 6,035,932 1955-1956 7.78 24,180,833.82 24,180,833.82 24,969,496.52 24,306,949.76 25,157,459.81 26,609,331.64 26,163,297.64 27,420,986.32 28,392,064.52 21,502,452 322,948,073.00 315,546,506.00 329,141,335.00 347,947,488.00 344,173,946.00 363,082,896.00 374,508,480,00 1956-1957 1957-1958 7.73 5,626,152 5,966,709 6,209,688 6,328,535 6,735,583 1958-1959 7.64 1959-1960 7.65 1960-1961 7.60 1961-1962 7.55 6,919,691 1962-1963 374,598,480.00 7.58 6,919,691 7,878,991 8,537,248 8,969,589 9,020,232 9,459,239 9,912,630 10,735,962 31,503,458.39 418,056,340.00 1963-1964 7.54 1964-1965 1965-1966 1966-1967 1967-1968 462,298,032.00 500,471,936.00 34,984,262.18 7.57 37,967,202.18 37,667,499.22 38,408,241.36 41,980,547.50 46,743,699.90 51,882,798.39 7.53 515,430,636.00 563,772,040.00 630,034,977.00 712,244,838.00 7.45 7.45 7.42 7.28 1968-1969 1969-1970 2,678 190,627,630 TOTALS \_\_\_60.423 \$9,407,477,965.00 7.27% \$684,092,861.86 Distribution of State Revenue: To Counties . \$335,351,535.31 318,223,453.16 12,744,314.13 To State General Fund \_ To State General Fund - Service Charges -16,000,375.90 Operating Expenses Commission Cash Accounts and Taxes in Transit as of June 30, 1970 ..... 1,773,183.36 Total \$684,092,861.86

\*These Figures do not include Board of Regents Scholarship, Escheat Ticket, Educational Survey or Horse and Harness Racing Promotion Trust Fund Receipts.

#### Ехнівіт "В"

#### DIVISION OF PARI-MUTUEL WAGERING

#### STATEMENT OF RECEIPTS AND EXPENDITURES

JULY 1, 1969 TO JUNE 30, 1970 INCLUSIVE

#### RECEIPTS

#### SOURCE OPERATING TRUST FUND: Admission Taxes: Greyhound Tracks \_\_\_\_\_\$ 732,009.96 Iai-Alai Frontons 301.998.67 Horse Tracks \_\_\_\_\_ 483,354.16 58,222.10 Harness Track \$ 1,575,584.89 TOTAL \_\_\_\_\_ Commissions on Pari-Mutuel Handle: Greyhound Tracks 3/17 of Net Commission \_\_\_\_\_\$11,207,476.71 Jai-Alai Frontons 3% ...... 2,605,199.70 Horse Tracks 3% and Flat Rate \_\_\_\_\_ 5,825,068.20 Harness Track 3% \_\_\_\_\_ 472,766.67 TOTAL \_\_\_\_\_ \$20,110,511.28 Licenses, Registrations and Miscellaneous: Occupational Licenses ......\$ 149,594.90 Stable and Kennel Name 18,400.00 Registrations Miscellaneous Receipts ..... 8.027.37 TOTAL \_\_\_\_\_ \$ 176,022.27 ADDITIONAL TRUST FUND: Commissions on Pari-Mutuel Handle: Greyhounds Tracks 2/17 of Net Commission ......\$ 7,465,491.14 Greyhound Tracks 25% of Breakage ..... 429,148.97 Harness Track 2% \_\_\_\_\_ 315,177.78

TOTAL DIVISION FUNDS RECEIPTS ....

TOTAL .....

\$30,071,936.33

\$ 8,209,817.89

18

#### GENERAL REVENUE FUND:

Commissions on Pari-Mutuel Handle: Greyhound Tracks 2/17 of Net Commission and Flat Rate \_\_\_\_\_ \$ 7,471,651.14 ------Greyhound Tracks 75% of Breakage \_\_\_\_\_ 1.287.476.38 Jai-Alai Frontons 2% \_\_\_\_\_ 1,736,799.80 Jai-Alai Frontons 50% of Breakage ..... 119,577.41 Horse Tracks 41/2% and Flat Rate \_\_\_\_\_ 9,049,439.68 Horse Tracks Breakage \_\_\_\_\_ 1,747,929.64 Harness Track 2% \_\_\_\_\_ 315,177.78 Harness Track 50% of Breakage \_\_\_\_\_ 82,810.23 TOTAL GENERAL REVENUE RECEIPTS 21,810,862.06 TOTAL DIVISION AND GENERAL REVENUE RECEIPTS \_\_\_\_\_\_\$51,882,798.39 OTHER TRUST FUNDS: Racing Scholarship Fund -Board of Regents (Exhibit "D") \_\_\_\_\_\$ 495,387.58 Educational Survey Fund -Board of Regents (Exhibit "D") 105,462.95 Principal State School Fund -Escheat Tickets (Exhibit "E") \_\_\_\_\_ 590,891.25 Florida Horse Racing Promotion Fund 60,083.79 Florida Harness Horse Racing Promotion Fund -Department of Agriculture 82,809.81 TOTAL TRUST FUNDS 1,334,635.38 TOTAL RACING SOURCE RECEIPTS \$53,217,433,77 Balance on Hand July 1, 1969 as follows: Division Tax Funds -......\$ 762,230.42 Cash Accounts Remittances in Transit from Tracks/Frontons 647,290.83 \$ 1,409,521.25 Less: 4% Service Charges to General Revenue Payable \_\_\_\_ 320,104.80 1,089,416.45

> TOTAL AVAILABLE AND TO BE ACCOUNTED FOR ....

\$54,306,850.22

#### EXPENDITURES

#### APPLICATION

ADMINISTRATIVE SALARIES:		
Commissioners\$	13,737.40	
Commission Attorney	4,153.80	
General Office	130,284.50	
Laboratory	56,213.91	\$ 204,389.61
	19	

#### TRACK SUPERVISION SALARIES:

Track/Fronton Chief Auditors\$	67,303.56		
Greyhound Racing Associations	385,712.28		
Jai-Alai Frontons	105,234.08		
Horse Racing Associations	118,706.85		
Harness Track Association	38,108.04	715,064.81	
Retirement and Social Security Matching Amounts		21,241.13	
TOTAL SALARY EXPENSE			940,695.55

#### TRAVELING EXPENSES:

Commissioners\$	5,766.92+	
Commission Attorney	428.74	
Employees and Others	22,404.74	
TOTAL TRAVEL EXPENSE		28,600.40

#### MISCELLANEOUS LABORATORY EXPENSES:

Chemicals and Supplies\$	10,092.05	
Freight, Express and Cartage	752.69	
Laundry Service	302.47	
Postage	1,999.92	
Printing	363.00	
Rental	8,280.00	
Repairs to Equipment	454.52	
Research and Miscellaneous Services	319.10	
Stationery, Office Supplies and Miscellaneous Fees	1,323.55	
Telephone	193.92	\$ 24,081.22

#### MISCELLANEOUS ADMINISTRATIVE SERVICES:

Association Dues\$	1,500.00
Court Reporters	6,141.71
Credit Information	7.30
Fees and Miscellaneous Services	379.70
Freight, Express and Cartage	122.35
Insurance and Bond Premiums	9,309.55
Judge's Fees	
Occupational Licenses	6,122.00
Legal and Other Services	8,370.64
Other Contractual Services	1,787.35
Other Materials & Supplies	1,130.12
Photographic Materials	688.36
Postage	3,998.18
Printing	6,055.84
Rental - Miami Office and	
Meeting Rooms	11,589.50
Rental of Equipment	677.10
Repairs & Maintenance of Equipment	4,168.44
or exturbation	20

TOTAL ACCOUNTED FOR		\$54,306,850.22
Less: 1969-70 Trade Accounts and 4% Service Charges Payable		
	\$ 1,773,183.36	
Fla. Horse Racing Promotion Trust Fund—Cash Acct. 49,775.11		
Division Tax Funds — Cash Accounts\$ 782,890.35		
Balance on Hand — June 30, 1970 as follows:		
GRAND TOTAL EXPENDITURES		\$52,890,782.90
Refunds of Occupational Licenses and Fees		
Less Prenaid Postage	29,354.42	51 776 674 31
To Various 1968-69 Trade Accounts Payable		
To Replacement Trust Fund - Expenses		
To Board of Business Regulation		
To Dept. of Agriculture from Harness Track's 50% of Breakage		
To Principal of State School Fund from Escheated Tickets	590,891.25	
To Board of Regents for Educational Survey Trust Fund	105,462.95	
Racing Scholarship Trust Fund	495,387.58	
To General Revenue Fund To Board of Regents for	21,044,327.99	
Additional 4% Distribution to General Revenue		
Regular 4% Distribution to General Revenue		
Additional Distribution to Counties		
Regular Distribution to Counties		
DISTRIBUTION OF FUNDS AFTER COST OF		
TOTAL EXPENDED BY COMMISSION FOR IT	'S OPERATIONS	
TOTAL CAPITAL OUTLAY		
Office Furniture and Equipment		
Laboratory		
CAPITAL OUTLAY:		
TOTAL MISCELLANEOUS EXPENSES		\$ 101,979.92
State Personnel Council	804.00	in a strange strange strange
Telephone and Telegraph 10,169.92 Transfers to	\$ //,094.70	

## Ехнівіт "D"

## DIVISION OF PARI-MUTUEL WAGERING

## FROM EXTRA DAYS OF RACING FOR BOARD OF REGENTS — SCHOLARSHIP FUND

Associated Outdoor Clubs, Inc.	23,766.29
Biscayne Kennel Club, Inc.	
Bonita-Ft. Myers Corporation	3,536.38
Daytona Beach Kennel Club, Inc.	11,769.45
Florida Downs, Inc	5,273.55
Florida Jai-Alai, Inc.	4,282.19
Fronton, Inc.	6,204.50
Gandy Operating Co., Inc.	5,691.04
Gulfstream Park Racing Assn., Inc.	707.50
Hialeah Race Course, Inc. (at Tropical Park)	68,094.98
Investment Corporation of South Florida, Inc.	43,374.24
Jacksonville Kennel Club, Inc.	
Jefferson County Kennel Club, Inc.	5,396.54
Miami Jai-Alai, Inc.	37,517.44
Monro Operating Company, Inc.	18,439.04
Orange Park Kennel Club, Inc.	8,375.74
Palm Beach Kennel Club, Inc.	19,405.50
Pensacola Greyhound Racing, Inc.	4,583.59
St. Petersburg Kennel Club, Inc.	20,242.71
Sanford-Orlando Kennel Club, Inc,	11,623.24
Sarasota Kennel Club, Inc.	9,467.57
Tourist Attractions, Inc.	
Tropical Park, Inc.	65,673.77
Volusia Jai-Alai, Inc.	4,000.00
Washington County Kennel Club, Inc.	
West Flagler Associates, Ltd.	
TOTAL RECEIPTS DEPOSITED TO SCHOLARSHIP FUND	

#### FROM EXTRA DAYS OF RACING FOR

### **BOARD OF REGENTS - EDUCATIONAL SURVEY TRUST FUND**

(Dade State University)

Hialeah Race Course\$	40,098.23
Miami Jai-Alai, Inc.	13,488.99
Tropical Park, Inc.	51,875.73
TOTAL RECEIPTS DEPOSITED TO EDUCATIONAL SURVEY FUND.	105,462.95



Ехнівіт "С" FISCAL YEAR 1969 - 1970 SUMMARY OF RACING REVENUES

												Tre	ust Fund Reven	ues		Track/Fronto	n Revenues		
SOURCES OF RACING REVENUE	No. Days P Racing	No. erform- ances Held	Paid Attendance	Pari-Mutuel Handle	Tax on Attendance	Net Commission & Sliding Scale on P/M Handle 3/17	Net Commision & Sliding Scale on P/M Handle 2/17	2/17 of Net Commission on P/M Handle	Breakage 25%	Breakage 75%	Total State Tax Revenue	Racing Promotion Trust Fund			Dog Track Allowance up to \$170 Per Race	Net Track Commission & Sliding Scale 10/17	Fronton Breakage	Total Track Revenue from P/M Handle	Distributed to Public from P/M Handle
REYHOUND RACING ASSOCIATIONS	_																		
Associated Outdoor Clubs, Inc.	101	1.50	503 450		e (2.000.42		e (10 FF1 10	C10 FEL 10	* 35 300 04	E 105 036 23	e 7 360 071 66				\$ 297,840.00	\$ 3.092,755.50		\$ 3,390,595.50	\$ 26,982,796.2
Biscavne Kennel Club. Inc.	101 100	150 117	673,154	*	\$ 62,808.43		\$ 618,551.10 932,389.48	\$ 618,551.10		166.035.37	\$ 2,368,971.66 3,561,794.58				235,790.00	4.661.947.40		4,897,737.40	39,623,993.3
Bonita-Ft. Myers Corporation				48,006,474.00	77,051.30	1,398,584.22		932,389.48 171,141.56	55,344.73 10,580.97	31,744.78	662,414.04				271,660.00	855,707.80		1,127,367.80	8,386,388.9
Davtona Beach Kennel Club. Inc	101 102	136	200,665 373,439	10,155,078.00 21,690,355.00	21,092.83 41,952.15	256,712.34 602,110.65	171,141.56 401,407.10	401,407.10	21,312.16	63,938.66	1,532,127.82				275,400.00	2,007,035.50		2,282,435.50	17,917,743.8
Investment Corporation of So. Florida	102	113	656,899	44,062,265.00	75,456.10	1,281,547.95	854,365.30	854,365.30	48.084.62	144,255.40	3,258,074.67				228,480.00	4,271,826.50		4,500,306.50	36,379,339.9
Jacksonville Kennel Club, Inc.	101	120	284,104	14,827,509.00		402,165.27	268,110.18	268,110.18	13,894.59	41,685.46	1,022,376.08				241,740.00	1,340,550.90		1,582,290.90	12,251,252.4
Jefferson County Kennel Club, Inc.	102	120			28,410.40						436,200.50				245,820.00	558,213.40		804,033.40	5,801,071.6
Keys Racing Association, Ltd.	91	91	125,873 41,682	7,028,134.00 1,971,391.00	13,171.58 4,265.94	167,464.02 19,705.95	111,642.68 13,137.30	111,642.68 7,177.30	8,069.62 2,577.84	24,209.92 7,734.47	54,598.80				46,920.00	248,195.92		295,115.92	1,625,942.2
Miami Beach Kennel Club, Inc	52	60	297,845	18,333,580.00	33,662.06	528,647.40	352,431.60	352,431.60	20,020.45	60,061.87	1,347,254.98				121,040.00	1,762,158.00		1,883,198.00	15,136,789.0
Orange Park Kennel Club, Inc.	100	117	207,932	11,811,195.00	20,693.20	312,725.85	208,483.90	208,483.90	12,547.67	37,644.83	800,579.35				235,790.00	1,042,419.50		1,278,209.50	9,753,099.3
Palm Beach Kennel Club, Inc.	105	124	494,548							85,660.72	2,008,349.67				249,560.00	2,630,859.80		2,880,419.80	22,940,362.6
Pensacola Greyhound Racing, Inc.	105	155	202,753	27,776,598.00	52,534.09	789,257.94	526,171.96	526,171.96 191,116.26	28,553.00	40,384.16					298,860.00	958,791.16		1,257,651.16	9,353,268.1
St. Petersburg Kennel Club, Inc.	105	135	713.860	11,333,871.00	24,590.17	286,794.39	191,196.26	754,763.14	13,460.64 41,810.64	125,433.88	747,541.88 2,888,392.87				298,880.00	3,773,815.70		4,064,005.70	32,572,235.7
Sanford-Orlando Kennel Club, Inc.	101	155		39,445,157.00	79,477.36	1,132,144.71	754,763.14								307,530.00	1,776,755.00		2,084,285.00	16,169,941.7
Santord-Orlando Kennel Club, Inc.	105		304,171	19,576,550.00	32,978.62	533,026.50	355,351.00 416,007.22	355,351.00 416,007.22	19,648.09	58,946.71	1,355,301.92 1,584,356.49				299,370.00	2,080,036.10		2,379,406.10	18,638,270.7
Washington County Kennel Club, Inc	100	154	383,733 125,752	22,561,361.00 5,288,753.00	40,672.32 12,921.70	624,010.83 115,591.26	77,060.84	76,940.84	21,914.15 7,457.06	65,744.75 22,372.96	312,344.66				239,224.85	390,270.22		629,495.07	4,359,834.9
West Flagler Associates, Ltd.	101	142	999,089	62,635,026.00	110,271.70	1,829,160.78	1,219,440.52	1,219,440.52	68,564.68	205,696.12	4,652,574.33				282,710.00	6,097,202.60		6,379,912.60	51,712,810.7
TOTAL GREYHOUND TRACKS	1,670					\$11,207,476.71	\$ 7,471,651.14								\$4,167,924.85			\$41,716,465.85	\$329,605,141.8
AI-ALAI FRONTONS						3% Comm.	2% Comm.	1.		50%						12% Comm.	50%		
Florida Jai-Alai, Inc.	105	155	228,555	\$ 9,307,200.00	\$ 25,093.79		5 186,144.00			\$ 13,030.14	\$ 503,483.93					5 1,116,864.00	\$ 13,029.46	\$ 1,129,893.46	\$ 7,698,916.4
Fronton, Inc.	105	125	252,542	9,343,292.00	30,431.41	280,298.76	186,865.84			13,482.03	511,078.04					1,121,195.04	13,477.79	1,134,672.83	7,727,972.5
Gandy Operating Co., Inc.	105	132	295,492	10,256,399.00	32,345.51	307,691.97	205,127.98			13,878,70	559,044.16					1,230,767.88	13,877.97	1,244,645.85	8,485,054.5
Miami Jai-Alai, Inc.	105	105	707,957	29,935,430.00	100,913.31	898,062.90	598,708.60			35,995.12	1,633,679.93					3,592,251.60	35,994.65	3,628,246.25	24,774,417.1
Monro Operating Co., Inc.	105	105	476,552	16,708,541.00	83,673.49	501,256.23	334,170.82			28,669.38	947,769.92					2,005,024.92	28,660.03	2,033,684.95	13,810,759.6
Volusia Jai-Alai, Inc.	133	187	285,601	11,289,128.00	29,541.16	338,673.84	225,782.56			14,522.04	608,519.60					1,354,695.36	14,518.92	1,369,214.28	9,340,935.2
TOTAL JAI-ALAI FRONTONS	658	809	2,246,699	\$ 86,839,990.00	\$ 301,998.67	\$ 2,605,199.70	\$ 1,736,799.80			\$ 119,577.41	\$ 4,763,575.58					\$10,420,798.80	\$119,558.82	\$10,540,357.62	\$ 71,838,055.4
ARNESS RACING ASSOCIATIONS						3% Comm.	2% Comm.	2% Comm.		50%			50%			10% Comm.		C 1 F7F 000 00	\$ 12,914,257.8
Tourist Attractions, Inc	90	90	278,667	\$ 15,758,889.00	\$ 58,222.10		÷ 212311110	\$ 315,177.78		\$ 82,810.23	\$ 1,244,154.56	_	\$82,809.81	1		\$ 1,575,888.90		\$ 1,5/5,666.90	\$ 12,717,237.0
ORSE RACING ASSOCIATIONS						3% Comm. & Flat Rate	5% & 415% & Flat Rate			50% & 100%		50%		4% Comm. or 100% Breakage		414% Comm. & Flat Rate			
Florida Downs, Inc	50	50	120,371	5 9,251,436.00	\$ 22,840.06		\$ 62,500.00			\$	\$ 272,840.06			\$ 106,380.84		\$ 1,230,229.76		\$ 1,230,229.76	
Gulfstream Park Racing Assn., Inc	40	40	433,051	60,665,432.00	145,077.63	1,819,962.96	2,729,944.55			539,741 38	5,234,726.52	100		2,426,617.28		2,729,944.33		2,729,944.33	50,419,221.5
Hialeah Race Course, Inc	40	40	551,972	80,490,345.00	189,342.05	2,414,710.35	3,622,065.62			695,305.10	6,921,423.12			3,219,613.80		3,622,065.43		3,622,065.43	66,916,584.7
Miami Beach Jockey Club, Inc	36	36	113,811	12,309,241.00	22,612.27		615,462.05			60,083.84		60,083.79				1,354,016.51		1,354,016.51	10,219,594.8
Seminole Park & Fairgrounds, Inc	54	54	54,562	3,408,490.00	10,289.60	72,750.00	24,250.00			43,632.20	150,921.80	00,007.177				448,358.40		448,358.40	2,819,499.4
Tropical Park, Inc	40	40	267,880	44,338,163.00	93,192.55	1,330,144.89	1,995,217.46			409,167.12	3,827,722.02			1,773,526.52		1,995,217.21		1,995,217.21	36,834,889.8
TOTAL HORSE TRACKS	260	260	1,541,647	\$210,463,107.00		\$ 5,825,068.20	\$ 9,049,439.68			\$1,747,929.64	\$17,105,791.68	\$60,083.79		\$7,526,138.44		\$11,379,831.64		\$11,379,831.64	\$174,874,615.6
TOTAL ALL TRACKS AND FRONTONS	0003234					\$20,110,511.28													

In addition to Grand Total Receipts See Exhibits "D" and "E" for other funds collected.

OTHER INCOME Occupational Licenses \$ Stable/Kennel Name Registrations Miscellaneous \_\_\$ 149,594.90 \_\_ 18,400.00 \_\_ 8,027.37 \$ 176,022.27 \$51,882,798.39 TOTAL OTHER INCOME. GRAND TOTAL RECEIPTS.

## Ехнівіт "С"

FISCAL YEAR 1969 - 1970 SUMMARY OF RACING REVENUES

						1	SUM	MARY OI	RACIN	G REVER	UES						
						-						Tr	ust Fund Rever	aues		Track/Front	on Reven
SOURCES OF RACING REVENUE	No. Days I Racing	No. Perform- ances Held	Paid Attendance	Pari-Mutuel Handle	Tax on Attendance	Net Commission & Sliding Scale on P/M Handle 3/17	Net Commision & Sliding Scale on P/M Handle 2/17	2/17 of Net Commission on P/M Handle	Breakage 25%	Breakage 75%	Total State Tax Revenue	Racing Promotion Trust Fund	Fla. Harness Horse Bacing Promotion Trust Fund — Breakage	Tracks Purse Pools	Dog Track Allowance up to \$170 Per Bace	Net Track o Commission & Sliding Scale 10/17	Fron Break
GREYHOUND RACING ASSOCIATIONS	;																-
Associated Outdoor Clubs, Inc.	101	150	583,450	\$ 32,679,555.00	\$ 62,808.43	\$ 927,826.65	\$ 618,551.10	\$ 618,551.10	\$ 35,308.06	\$ 105,926.32	\$ 2,368,971.66						
Biscayne Kennel Club, Inc	100	117	673,154	48,006,474.00	77,051.30	1,398,584.22	932,389.48	932,389.48	55,344.73	166,035.37	3,561,794.58				235,790.00	4,661,947.40	
Bonita-Ft. Myers Corporation	101	136	200,665	10,155,078.00	21,092.83	256,712.34	171,141.56	171,141.56	10,580.97	31,744.78	662,414.04				271,660.00	855,707.80	
Daytona Beach Kennel Club, Inc	102	138	373,439	21,690,355.00	41,952.15	602,110.65	401,407.10	401,407.10	21,312.16	63,938.66	1,532,127.82				275,400.00	2,007,035.50	
Investment Corporation of So. Florida	101	113	656,899	44,062,265.00	75,456.10	1,281,547.95	854,365.30	854,365.30	48,084.62	144,255.40	3,258,074.67				228,480.00	4,271,826.50	
Jacksonville Kennel Club, Inc		120	284,104	14,827,509.00	28,410.40	402,165.27	268,110.18	268,110.18	13,894.59	41,685.46	1,022,376.08				241,740.00	1,340,550.90	
Jefferson County Kennel Club, Inc.	102	122	125,873	7,028,134.00	13,171.58	167,464.02	111,642.68	111,642.68	8,069.62	24,209.92	436,200.50				245,820.00	558,213.40	
Keys Racing Association, Ltd.	91	91	41,682	1,971,391.00	4,265.94	19,705.95	13,137.30	7,177.30	2,577.84	7,734.47	54,598.80				46,920.00	248,195.92	
Miami Beach Kennel Club, Inc		60	297,845	18,333,580.00	33,662.06	528,647.40	352,431.60	352,431.60	20,020.45	60,061.87	1,347,254.98				121,040.00	1,762,158.00	
Orange Park Kennel Club, Inc	100	117	207,932	11,811,195.00	20,693.20	312,725.85	208,483.90	208,483.90	12,547.67	37,644.83	800,579.35				235,790.00	1,042,419.50	
Palm Beach Kennel Club, Inc	105	124	494,548	27,776,598.00	52,534.09	789,257.94	526,171.96	526,171.96	28,553.00	85,660.72	2,008,349.67				249,560.00	2,630,859.80	
Pensacola Greyhound Racing, Inc	105	155	202,753	11,333,871.00	24,590.17	286,794.39	191,196.26	191,116.26	13,460.64	40,384.16	747,541.88				298,860.00	958,791.16	
St. Petersburg Kennel Club, Inc	101	146	713,860	39,445,157.00	79,477.36	1,132,144.71	754,763.14	754,763.14	41,810.64	125,433.88	2,888,392.87				290,190.00	3,773,815.70	
Sanford-Orlando Kennel Club, Inc.		155	304,171	19,576,550.00	32,978.62	533,026.50	355,351.00	355,351.00	19,648.09	58,946.71	1,355,301.92				307,530.00	1,776,755.00	
Sarasota Kennel Club, Inc.	101	154	383,733	22,561,361.00	40,672.32	624,010.83	416,007.22	416,007.22	21,914.15	65,744.75	1,584,356.49				299,370.00	2,080,036.10	
Washington County Kennel Club, Inc	100	121	125,752			115,591.26	77,060.84	76,940.84	7,457.06	22,372.96	312,344.66				239,224.85	390,270.22	
West Flagler Associates, Ltd.	100	142	999,089	5,288,753.00 62,635,026.00	12,921.70 110,271.71	1,829,160.78	1,219,440.52	1,219,440.52	68,564.68	205,696.12	4,652,574.33				282,710.00	6,097,202.60	
TOTAL GREYHOUND TRACKS	1,670	222301	and the second sec	\$399,182,852.00		\$11,207,476.71		\$7,465,491.14									-
	-,,,,,,	2,101	0,000,717	477791029072.00	• • • • • • • • • • • • • • • • • • • •			4.1102,172111	+1-1-1-1-1-1		4-0,777,-7177				+1,107,721107		
IAI-ALAI FRONTONS	105					3% Comm.	2% Comm.			50%						12% Comm.	
Florida Jai-Alai, Inc		155	228,555				\$ 186,144.00			\$ 13,030.14						\$ 1,116,864.00	
Fronton, Inc.	105	125	252,542	9,343,292.00	30,431.41	280,298.76	186,865.84			13,482.03	511,078.04					1,121,195.04	13,47
Gandy Operating Co., Inc		132	295,492	10,256,399.00	32,345.51	307,691.97	205,127.98			13,878.70	559,044.16					1,230,767.88	13,87
Miami Jai-Alai, Inc		105	707,957	29,935,430.00	100,913.31	898,062.90	598,708.60			35,995.12	1,633,679.93					3,592,251.60	35,99
Monro Operating Co., Inc	105	105	476,552	16,708,541.00	83,673.49	501,256.23	334,170.82	×		28,669.38	947,769.92					2,005,024.92	28,66
Volusia Jai-Alai, Inc.	133	187	285,601	11,289,128.00	29,541.16	338,673.84	225,782.56			14,522.04	608,519.60					1,354,695.36	_
TOTAL JAI-ALAI FRONTONS	658	809	2,246,699	\$ 86,839,990.00	\$ 301,998.67	\$ 2,605,199.70	\$ 1,736,799.80			\$ 119,577.41	\$ 4,763,575.58					\$10,420,798.80	\$119,55
HARNESS RACING ASSOCIATIONS Tourist Attractions, Inc.	90	90	278,667	\$ 15,758,889.00	\$ 58,222.10	<b>3% Comm.</b> \$ 472,766.67	<b>2% Comm</b> . \$ 315,177.78	<b>2% Comm.</b> \$ 315,177.78		<b>50%</b> \$ 82,810.23	\$ 1,244,154.56		<b>50%</b> \$82,809.81			10% Comm. \$ 1,575,888.90	
HORSE RACING ASSOCIATIONS						3% Comm. & Flat Bate	5% & 415% . Flat Rate	6		50% & 100%		50%		4% Comm. or 100% Breakag		4½% Comm. & Flat Rate	
Florida Downs, Inc	50	50	120 371	\$ 9,251,436.00	\$ 27.840.06	\$ 187,500.00	\$ 62,500.00			\$	\$ 272,840.06			\$ 106,380.84		\$ 1,230,229.76	
Gulfstream Park Racing Assn., Inc	40	40	433,051			1,819,962.96	2,729,944.55			539,741 38		*		2,426,617.28		2,729,944.33	
Hialeah Race Course, Inc.	40	40	551,972				3,622,065.62				6,921,423.12			3,219,613.80		3,622,065.43	
Miami Beach Jockey Club, Inc.	36	36	113,811	80,490,345.00 12,309,241.00	189,342.05 22,612.27	2,414,710.35				695,305.10 60,083.84		60,083.79		3,219,013.00		1,354,016.51	
Seminole Park & Fairgrounds, Inc	50					77 750 00	615,462.05									448,358.40	
Tropical Park, Inc.	54 40	54 40	54,562	3,408,490.00	10,289.60	72,750.00	24,250.00			43,632.20	150,921.80			1 772 536 53		1,995,217.21	
TOTAL HORSE TRACKS	260	260	267,880	44,338,163.00 \$210,463,107.00	93,192.55	The second second second	1,995,217.46			409,167.12	3,827,722.02 \$17,105,791.68			1,773,526.52		\$11,379,831.64	-
TOTAL ALL TRACKS AND FRONTONS	2,678	3,320	10,735,962	\$712,244,838.00	\$1,575,584.89	\$20,110,511.28	\$18,573,068.40	\$7,780,668.92	\$429,148.97	\$3,237,793.66	\$51,706,776.12	\$60,083.79	\$82,809.81	\$7,526,138.44	\$4,167,924.85	\$60,925,060.34	\$119,55
								OTHER	INCOME	-							

In addition to Grand Total Receipts See Exhibits "D" and "E" for other funds collected.

OTHER INCOME Occupational LicensesS Stable/Kennel Name Registrations Miscellaneous	149,594.90 18,400.00 8,027.37
TOTAL OTHER INCOME	176,022.27
GRAND TOTAL RECEIPTS	51,882,798.39

## EXHIBIT "C" FISCAL YEAR 1969 - 1970 SUMMARY OF RACING REVENUES

							Not Committee					Tru	st Fund Reven	ues		Track/Fronto	n Revenues		
CES OF BACING REVENUE	No. Days F Racing	No. Perform- ances Held	Paid Attendance	Pari-Mutuel Handle	Tax on Attendance	Net Commission & Sliding Scale on P/M Handle 3/17	Net Commision & Sliding Scale on P/M Handle 2/17	2/17 of Net Commission on P/M Handle	Breakage 25%	Breakage 75%	Total State Tax Revenue	Racing Promotion Trust Fund	Fla. Harness Horse Racing Promotion Trust Fund — Breakage		Dog Track Allowance up to \$170 Per Race	Net Track Commission & Sliding Scale 10/17	Fronton Breakage	Total Track Revenue from P/M Handle	Distributed to Public from P/M Handle
OUND RACING ASSOCIATIONS																1	1		a ac ona 500 al
ated Outdoor Clubs, Inc	101	150	583,450	\$ 32,679,555.00	\$ 62,808.43	\$ 927,826.65	\$ 618,551.10	\$ 618,551.10	\$ 35,308.06	\$ 105,926.32	\$ 2,368,971.66					\$ 3,092,755.50			\$ 26,982,796.2
ne Kennel Club, Inc	100	117	673,154	48,006,474.00	77,051.30		932,389.48	932,389.48	55,344.73	166,035.37	3,561,794.58				235,790.00	4,661,947.40		4,897,737.40	39,623,993.32
-Ft. Myers Corporation	101	136	200,665	10,155,078.00	21,092.83	256,712.34	171,141.56	171,141.56	10,580.97	31,744.78	662,414.04				271,660.00	855,707.80		1,127,367.80	8,386,388.99
a Beach Kennel Club, Inc	102	138	373,439	21,690,355.00	41,952.15	602,110.65	401,407.10	401,407.10	21,312.16	63,938.66	1,532,127.82				275,400.00	2,007,035.50		2,282,435.50	17,917,743.8 36,379,339.9
nent Corporation of So. Florida	101	113	656,899	44,062,265.00	75,456.10	1,281,547.95	854,365.30	854,365.30	48,084.62	144,255.40	3,258,074.67				228,480.00	4,271,826.50		4,500,306.50	
wille Kennel Club, Inc	102	120	284,104	14,827,509.00	28,410.40	402,165.27	268,110.18	268,110.18	13,894.59	41,685.46	1,022,376.08				241,740.00	1,340,550.90		1,582,290.90	12,251,252.4
on County Kennel Club, Inc	102	122	125,873	7,028,134.00	13,171.58	167,464.02	111,642.68	111,642.68	8,069.62	24,209.92	436,200.50				245,820.00	558,213.40		804,033.40	5,801,071.6
Racing Association, Ltd	91	91	41,682	1,971,391.00	4,265.94	19,705.95	13,137.30	7,177.30	2,577.84	7,734.47	54,598.80				46,920.00	248,195.92		295,115.92	1,625,942.22
Beach Kennel Club, Inc	52	60	297,845	18,333,580.00	33,662.06	528,647.40	352,431.60	352,431.60	20,020.45	60,061.87	1,347,254.98				121,040.00	1,762,158.00		1,883,198.00	15,136,789.0
e Park Kennel Club, Inc	100	117	207,932	11,811,195.00	20,693.20	312,725.85	208,483.90	208,483.90	12,547.67	37,644.83	800,579.35				235,790.00	1,042,419.50		1,278,209.50	9,753,099.3
Beach Kennel Club, Inc	105	124	494,548	27,776,598.00	52,534.09	789,257.94	526,171.96	526,171.96	28,553.00	85,660.72	2,008,349.67				249,560.00	2,630,859.80		2,880,419.80	22,940,362.62 9,353,268.13
ola Greyhound Racing, Inc	105	155	202,753	11,333,871.00	24,590.17	286,794.39	191,196.26	191,116.26	13,460.64	40,384.16	747,541.88				298,860.00	958,791.16		1,257,651.16	32,572,235.79
tersburg Kennel Club, Inc	101	,146	713,860	39,445,157.00	79,477.36	1,132,144.71	754,763.14	754,763.14	41,810.64	125,433.88	2,888,392.87				290,190.00	3,773,815.70		4,064,005.70	16,169,941.70
d-Orlando Kennel Club, Inc	105	155	304,171	19,576,550.00	32,978.62	533,026.50	355,351.00	355,351.00	19,648.09	58,946.71	1,355,301.92				307,530.00	1,776,755.00		2,084,285.00	
a Kennel Club, Inc.	101	154	383,733	22,561,361.00	40,672.32	624,010.83	416,007.22	416,007.22	21,914.15	65,744.75	1,584,356.49				299,370.00	2,080,036.10		2,379,406.10	18,638,270.7
ngton County Kennel Club, Inc	100	121	125,752	5,288,753.00	12,921.70	115,591.26	77,060.84	76,940.84	7,457.06	22,372.96	312,344.66				239,224.85	390,270.22		629,495.07	4,359,834.97
Flagler Associates, Ltd	101	142	999,089	62,635,026.00	110,271.71	1,829,160.78	1,219,440.52	1,219,440.52	68,564.68	205,696.12	4,652,574.33				282,710.00	6,097,202.60		6,379,912.60	51,712,810.7
AL GREYHOUND TRACKS	1,670	2,161	6,668,949	\$399,182,852.00	\$ 732,009.96	\$11,207,476.71	\$ 7,471,651.14	\$7,465,491.14	\$429,148.97	\$1,287,476.38	\$28,593,254.30				\$4,167,924.85	\$37,548,541.00		\$41,716,465.85	\$529,005,141.0
I FRONTONS	105					3% Comm.	2% Comm.			50%						12% Comm.	50%	¢ 1 120 007 46	¢ 7 608 016 4
a Jai-Alai, Inc	105	155		\$ 9,307,200.00	\$ 25,093.79		\$ 186,144.00			\$ 13,030.14								\$ 1,129,893.46	7,727,972.5
m, Inc.	105	125	252,542	9,343,292.00	30,431.41	280,298.76	186,865.84			13,482.03	511,078.04					1,121,195.04	13,477.79	1,134,672.83	8,485,054.5
Operating Co., Inc.	105	132	295,492	10,256,399.00	32,345.51	307,691.97	205,127.98			13,878.70	559,044.16					1,230,767.88	13,877.97	1,244,645.85	24,774,417.10
Jai-Alai, Inc.	105	105	707,957	29,935,430.00	100,913.31	898,062.90	598,708.60			35,995.12	1,633,679.93					3,592,251.60	35,994.65	3,628,246.25 2,033,684.95	13,810,759.6
a Jai-Alai, Inc.	105	105	476,552	16,708,541.00	83,673.49	501,256.23	334,170.82			28,669.38	947,769.92					2,005,024.92	28,660.03	1,369,214.28	9,340,935.2
	133	187	285,601	11,289,128.00	29,541.16	338,673.84	225,782.56			14,522.04	608,519.60					1,354,695.36	14,518.92		
al Jai-Alai Frontons	658	809	2,246,699	\$ 86,839,990.00	\$ 301,998.67	\$ 2,605,199.70	\$ 1,736,799.80			\$ 119,577.41	\$ 4,763,575.58					\$10,420,798.80	\$119,558.82	\$10,540,357.62	\$ /1,050,055.4
SS RACING ASSOCIATIONS t Attractions, Inc	90	90	278,667	\$ 15,758,889.00	\$ 58,222.10	<b>3% Comm.</b> \$ 472,766.67	<b>2% Comm.</b> \$ 315,177.78	<b>2% Comm.</b> \$ 315,177.78		<b>50%</b> \$ 82,810.23	\$ 1,244,154.56		<b>50%</b> \$82,809.81			10% Comm. \$ 1,575,888.90		\$ 1,575,888.90	\$ 12,914,257.8
RACING ASSOCIATIONS						3% Comm. & Flat Rate	5% & 432% & Flat Rate			50% & 100%		50%		4% Comm. or		434% Comm. & Flat Rate			
Downs, Inc.	50	50	120,371	\$ 9,251,436.00	\$ 22,840.06		\$ 62,500.00			¢ 00% & 100%	\$ 272,840.06			100% Breakage \$ 106,380.84		\$ 1,230,229.76		\$ 1,230,229.76	\$ 7,664,825.40
ream Park Racing Assn., Inc.	40	40	433,051	60,665,432.00	145,077.63		2,729,944.55			539,741 38	5,234,726.52	-		2,426,617.28		2,729,944.33		2,729,944.33	
h Race Course, Inc	40	40	551,972	80,490,345.00	189,342.05		3,622,065.62			695,305.10	6,921,423.12			3,219,613.80		3,622,065.43		3,622,065.43	
Beach Jockey Club, Inc.	36	36	113,811	12,309,241.00	22,612.27		615,462.05			60,083.84		60,083.79		7,827,027.00		1,354,016.51		1,354,016.51	
ple Park & Fairgrounds, Inc	54	54	54,562	3,408,490.00	10,289.60	72,750.00	24,250.00			43,632.20	150,921.80	001003117				448,358.40		448,358.40	2,819,499.4
al Park, Inc	40	40	267,880	44,338,163.00	93,192.55		1,995,217.46			409,167.12	3,827,722.02	1.		1,773,526.52		1,995,217.21		1,995,217.21	36,834,889.80
AL HORSE TRACKS	260	260		\$210,463,107.00						\$1,747,929.64		\$60.083.79	-	\$7,526,138.44		\$11,379,831.64		\$11,379,831.64	\$174,874,615.6
AL ALL TRACKS AND FRONTONS								\$7 780 669 07	\$470 149 07						\$4 167 074 95		\$110 558 97	a first of the second from the second	
The second start I not I that I was seen	4,070	,,,,,,,,,,,,,,,,,,,,,,,,,,,,,,,,,,,,,,,	10,733,702	\$712,211,030.00	\$1,777,707.09	\$20,110,511.28	\$10,5/5,000.40	\$1,100,000.92	\$129,110.97	\$3,431,193.00	\$71,/00,//0.12	\$00,005.79	202,009.01	\$1,520,150.44	\$7,107,927.03	\$00,923,000.34	\$117,770.04	407,212,717.01	47079878907010

In addition to Crand Total Receipts See Exhibits "D" and "E" for other funds collected. OTHER INCOME Occupational Licenses \$ 149,594.90 Stable/Kennel Name Registrations 18,400.00 Miscellaneous 8,027.37 TOTAL OTHER INCOME \$ 176,022.27 GRAND TOTAL RECEIPTS \$51,882,798.39

SOURCES OF RACING REVENUE	No. Days Racing	No. Perform- ances Held	Paid Attendance	Pari-Mutuel Handle	1	Tax on Attendance
CREYHOUND RACING ASSOCIATIONS					_	
Associated Outdoor Clubs, Inc	0.272	150	583,450	\$ 32,679,555.00	\$	62,808.43
Biscayne Kennel Club, Inc.	100	117	673,154	48,006,474.00	+	77,051.30
Bonita-Ft. Myers Corporation	101	136	200,665	10,155,078.00		21,092.83
Daytona Beach Kennel Club, Inc.	102	138	373,439	21,690,355.00		41,952.15
Investment Corporation of So. Florida	101	113	656,899	44.062.265.00		75,456.10
Jacksonville Kennel Club, Inc.	101	120	284,104	14,827,509.00		28,410.40
Jefferson County Kennel Club, Inc.	102	120	125,873	7,028,134.00		13,171.58
Keys Racing Association, Ltd	91	91	41,682	1,971,391.00		4,265.94
Miami Beach Kennel Club, Inc	52	60	297,845	18,333,580.00		33,662.06
	100	117	297,845	11,811,195.00		20,693.20
Orange Park Kennel Club, Inc	100	124				52,534.09
Palm Beach Kennel Club, Inc.	2.2404		494,548	27,776,598.00		
Pensacola Greyhound Racing, Inc	105	155	202,753	11,333,871.00		24,590.17
St. Petersburg Kennel Club, Inc.	101	146	713,860	39,445,157.00		79,477.36
Sanford-Orlando Kennel Club, Inc.	105	155	304,171	19,576,550.00		32,978.62
Sarasota Kennel Club, Inc.	101	154	383,733	22,561,361.00		40,672.32
Washington County Kennel Club, Inc	100	121	125,752	5,288,753.00		12,921.70
West Flagler Associates, Ltd.	101	142	999,089	62,635,026.00		110,271.71
TOTAL GREYHOUND TRACKS	1,670	2,161	6,668,949	\$399,182,852.00	\$	732,009.96
IAI-ALAI FRONTONS						
Florida Jai-Alai, Inc	105	155	228,555	\$ 9,307,200.00	\$	25,093.79
Fronton, Inc.	105	125	252,542	9,343,292.00		30,431.41
Gandy Operating Co., Inc.	105	132	295,492	10,256,399.00		32,345.51
Miami Jai-Alai, Inc	105	105	707,957	29,935,430.00		100,913.31
Monro Operating Co., Inc.	105	105	476,552	16,708,541.00		83,673.49
Volusia Jai-Alai, Inc	133	187	285,601	11,289,128.00		29,541.16
TOTAL JAI-ALAI FRONTONS	658	809	2,246,699	\$ 86,839,990.00	\$	301,998.67
HARNESS RACING ASSOCIATIONS Tourist Attractions, Inc.	90	90	278,667	\$ 15,758,889.00	\$	58,222.10
HORSE RACING ASSOCIATIONS						
Florida Downs, Inc.	50	50	120,371	\$ 9,251,436.00	\$	22,840.06
Gulfstream Park Racing Assn., Inc.	40	40	433.051	60,665,432.00	4	145,077.63
Hialeah Race Course, Inc.	40	40	551,972	80,490,345.00		189,342.05
Miami Beach Jockey Club, Inc	36	36	113.811	12,309,241.00		22,612.27
Seminole Park & Fairgrounds, Inc	54	54	54,562	3,408,490.00		10,289.60
Tropical Park, Inc	40	40	267,880	44,338,163.00		93,192.55
TOTAL HORSE TRACES	260	260	1,541,647	\$210,463,107.00	s	483,354.16

In addition to Grand Total Receipts See Exhibits "D" and "E" for other funds collected. L

## Ехнівіт "Е"

## DIVISION OF PARI-MUTUEL WAGERING

## FROM ESCHEATED PARI-MUTUEL TICKETS FOR PRINCIPAL OF STATE SCHOOL FUND

	From 1967-68 Season	From 1968-69 Season	Grand Total
Associated Outdoor Clubs, Inc.	\$	\$ 24,168.40	ş ·
Biscayne Kennel Club, Inc.		31,958.40	0
Bonita-Ft. Myers Corporation		13,052.00	
Daytona Beach Kennel Club, Inc	23,758.50		
Florida Downs, Inc.	319.90	11,027.35	
Florida Jai-Alai, Inc.		7,881.70	
Fronton, Inc		9,350.90	
Gandy Operating Co., Inc		8,260.90	
Gulfstream Park Racing Assn., Inc.		44,567.85	
Hialeah Race Course, Inc.		67,487.00	
Investment Corp. of So. Fla., Inc		29,684.90	
Jacksonville Kennel Club, Inc.		10,457.10	
Jefferson County Kennel Club, Inc.	5,239.20		
Keys Racing Association, Ltd.	_	2,916.30	
Miami Beach Kennel Club, Inc		23,103.60	
Miami Jai-Alai, Inc		32,110.90	
Monro Operating Co., Inc.		26,437.30	
Orange Park Kennel Club, Inc.		8,158.10	
Palm Beach Kennel Club, Inc.	_	28,976.10	
Pensacola Greyhound Racing, Inc.	16,996.00		
St. Petersburg Kennel Club, Inc.		34,683.90	
Sanford-Orlando Kennel Club, Inc		17,959.90	
Sarasota Kennel Club, Inc	19,108.40		
Tourist Attractions, Inc		14,218.60	
Tropical Park, Inc.		37,856.45	
Volusia Jai-Alai, Inc	8,147.50		
Washington County Kennel Club, Inc	7,278.20		
West Flagler Associates, Ltd	25,725.90		
TOTAL RECEIPTS DEPOSITED TO SCHOOL FUND	\$106,573.60	\$484,317.65	\$590,891.25

## EXHIBIT "F"

4.

## DIVISION OF PARI-MUTUEL WAGERING

## SUMMARY OF ADDITIONAL DAYS OF RACING HELD FOR CHARITABLE PURPOSES DURING FISCAL PERIOD

	Date	Statutory Authority	Beneficiary	Paid Attendanc	
Associated Outdoor Clubs, Inc.	9-9-69 9-16-69 9-23-69	550.03 873-1963 550.08	Various Charities U. of Tampa (Academic Fund) Board of Regents	3,666 3,348 3,430	\$ 190,680 174,023 182,734
Biscayne Kennel Club, Inc.	1-6-70 1-13-70 1-20-70 1-27-70	550.03 550.03 550.08 65-1049	Various Charities Various Charities Board of Regents Miami-Dade-Junior College	3,885 4,303 4,447 4,356	292,724 334,758 326,348 304,330
Bonita-Fort Myers Corp.	1-6-70 1-8-70 4-2-70	550.03 550.08 550.03	Various Charities Board of Regents Various Charities	986 779 1,420	63,019 44,865 67,013
Daytona Beach Kennel Club, Inc.	9-2-69 9-10-69 9-17-69	550.08 550.03 550.03	Board of Regents Various Charities Various Charities	1,910 1,274 1,361	104,655 92,343 95,761
Florida Downs & Turf Club, Inc.	2-13-70 2-20-70 2-27-70 3-6-70 3-13-70 3-20-70	67-620 873-1963 550.03 550.03 28499 550.08	Arts Council of Tampa U. of Tampa (Academic Fund) Various Charities Various Charities U. of Tampa (Athletic Fund) Board of Regents	797 834 768 722 720 759	185,169 182,353 164,717 169,629 139,852 128,286
Florida Jai-Alai, Inc.	12-17-69 12-18-69 12-31-69	550.03 550.08 550.03	Florida Sheltered Workshop Board of Regents Sheriffs Boys Ranch and Harry-A		44,818 41,269
	1-7-70	68-60	Crippled Children's Hospital Seminole Junior College	1,607 900	48,992 36,201
The Fronton, Inc.	1-13-70 1-14-70 1-20-70 1-21-70	550.03 550.03 550.08 67-540	Various Charities Various Charities Board of Regents Palm Beach Jr. College, Florida Atlantic University	1,347 1,175 1,433	49,441 43,868 55,523
			and Marymount College	1,388	52,499
Gandy Operating Co., Inc.	4-14-70 4-20-70 4-21-70 4-23-70 4-28-70	873-1963 550.03 550.03 550.08 28499	U. of Tampa (Academic Fund) Various Charities Board of Regents U. of Tampa (Athletic Fund)	1,524 1,719 1,540 1,516 1,560	61,791 73,865 61,776 59,366 61,019
Gulfstream Park Racing Assoc., Inc	4-20-70 4-21-70 4-22-70	550.03 550.08 550.03	Various Charities Board of Regents Various Charities	7,661 8,391 11,938	1,043,256 1,188,277 1,685,897
Investment Corp. of So. Florida	12-24-69 12-25-69	550.03 550.03	Nova University United Fund and	5,853	400,035
	12-31-69	550.08	University of Miami Board of Regents	7,220 5,244	456,925 328,893
Jacksonville Kennel Club, Inc.	2-3-70 2-17-70	550.03 550.08	Various Charities Board of Regents	1,447 1,711	80,917 85,612
Jefferson County Kennel Club, Inc.	8-25-69 8-26-69 8-27-69	550.03 550.08 550.03	Various Charities Board of Regents Various Charities	960 881 824	46,966 51,056 42,664
Keys Racing Assoc., Ltd.	12-30-69 1-6-70 1-13-70	57.854 550.03 550.08	United Fund Florida Keys Jr. College Board of Regents	574 401 352	18,390 18,002 14,808
Miami Beach Jockey Club, Inc.	6-4-70 6-11-70 6-18-70 6-25-70	550.41 550.41 550.41 550.41	Board of Regents Board of Regents Board of Regents Board of Regents	2,610 4,669 6,680 8,511	253,375 214,310 226,531 186,357
Miami Jai-Alai, Inc.	1-6-70 1-8-70	550.03 67-540	University of Miami University of Miami and	4,915	202,984
		07-210	Dade State University	4,598	198,061

Miami Jai-Alai, Inc.	1-13-70 1-15-70 3-3-70 3-10-70	550.03 65-1049 550.08 67-658	University of Miami Miami-Dade Junior College Board of Regents Barry College and Continuing Education Center	5,114 5,206 5,065 5,228	218,914 219,450 254,125 218,821
Monro Operating Co., Inc.	12-16-69 12-17-69 12-18-69	550.08 550.03 550.03	Board of Regents Various Charities Various Charities	3,307 3,255 3,012	127,139 120,059 111,112
Orange Park Kennel Club, Inc.	12-16-69 12-18-69	550.08 550.03	Board of Regents Various Charities	1,177 1,248	75,185 78,016
Palm Beach Kennel Club Corp.	1-13-70 1-15-70	550.08 67-5 <del>4</del> 0	Board of Regents Florida Atlantic University, Palm Beach Jr. College and Marymount College	3,694 3,696	171,622
	1-20-70 1-22-70	550.03 550.03	Various Charities Various Charities	3,400 3,440	181,142 196;669
Pensacola Greyhound Racing, Inc.	5-5-70 5-12-70 5-19-70	550.03 550.08 550.03	Various Charities Board of Regents Various Charities	1,165 1,076 1,144	65,211 64,845 67,282
St. Petersburg Kennel Club, Inc.	1-8-70 1-13-70 1-15-70	550.08 550.03 550.03	Board of Regents United Fund St. Petersburg Jr. College and Florida Presbyterian College	2,903 3,628 4,180	189,639 210,851 251,051
Sanford-Orlando Kennel Club, Inc.	12-16-69 1-6-70 1-22-70 3-26-70	550.08 68-60 550.03 550.03	Board of Regents Seminole Junior College Sentinal Star Charities Various Charities	1,522 1,371 1,253 2,299	100,853 94,368 97,935 137,710
Sarasota Kennel Club, Inc.	5-12-70 5-19-70 5-26-70	550.03 550.08 550.03	Various Charities Board of Regents Manatee Junior College and	2,282 2,311 2,317	125,312 131,409 138,413
Tourist Attractions, Inc.	1-7-70 1-8-70 1-14-70	550.03 550.03 550.08	New College of Sarasota Various Charities Various Charities Board of Regents	1,230 1,257 2,119	107,552 97,600 149,372
Tropical Park, Inc.	11-15-69 11-17-69*	550.03 67-658	Various Charities Barry College and	13,348	1,385,344
	11-19-69* 11-20-69* 11-21-69*	67-540 550.08 65-1049	Continuing Education Center U. of Miami and Dade State Univ. Board of Regents Dade County Board of	5,698	798,082 874,153 770,094
	11-22-69* 11-24-69	550.03 65-1049	Public Instruction Various Charities Dade County Board of	5,136 9,476	754,319 1,206,008
	11-25-69 11-26-69	550.08 67-658	Public Instruction Board of Regents Barry College and	5,340 4,988	784,451 781,494
	11-27-69* 11-28-69 11-29-69	550.03 67-540 550.03	Continuing Education Center Various Charities U. of Miami and Dade State Univ. Various Charities	5,401 9,106 6,956 9,625	841,461 1,124,981 953,838 1,313,200
Volusia Jai-Alai, Inc.		550.03 550.08 550.03	Various Charities Board of Regents Various Charities	1,162 1,253 1,260	48,426 57,282 49,567
Washington County Kennel Club, Inc.		550.08 550.03 550.03	Board of Regents Bay County Junior Deputies Gulf Coast Junior College and	591 578	23,636 24,362
	5-20-70	550.03	Okaloosa Walton Junior College Gulf Coast Junior College and Okaloosa Walton Junior College		25,213 29,524
West Flagler	8-19-69	550.03	Various Charities	6,826	409,087
Associates, Ltd.	8-21-69 8-26-69 8-28-69	550.03 550.08 65-1049	Various Charities Board of Regents Dade County Board of	7,060 6,212	<b>419,566</b> 382,170
			Public Instruction	6,369	409,594

Note: These figures not included in the various statistical exhibits presented elsewhere in this report.

\*Denotes day held for Hialeah Race Course

## Ехнівіт "G"

# DIVISION OF PARI-MUTUEL WAGERING RACING REVENUE COLLECTED BY GEOGRAPHIC LOCATION

BROWARD COUNTY		
Gulfstream Park Racing Assoc., Inc\$5,240,8 Investment Corp. of South Florida	00.77 83.92 57.42 90.81 \$10,718,032.92	20.66%
CLAY COUNTY Orange Park Kennel Club, Inc	801,920.85	1.54
DADE COUNTY Gen. Office—Misc. Receipts & Licenses_\$ 8,8 Biscayne Kennel Club, Inc 3,564,5 Hialeah Race Course, Inc 6,935,2 Miami Beach Kennel Club, Inc 1,348,3 Miami Beach Jockey Club, Inc 702,1 Miami Jai-Alai, Inc 1,636,3 Tropical Park, Inc 3,877,6 West Flagler Associates, Ltd 4,658,6	00/5	43.81
DUVAL COUNTY Jacksonville Kennel Club, Inc	1,022,817.33	1.97
ESCAMBIA COUNTY Pensacola Greyhound Racing, Inc	751,211.63	1.45
HILLSBOROUGH COUNTY Associated Outdoor Clubs, Inc	32.66 58.06 03.16 3,216,793.88	6.20
JEFFERSON COUNTY Jefferson County Kennel Club, Inc	438,354.75	.84
LEE COUNTY Bonita-Ft. Myers Corporation	663,934.04	1.28
MONROE COUNTY Keys Racing Assoc., Ltd	55,495.55	.11
PALM BEACH COUNTY The Fronton, Inc	65.29 03.94 2,524,169.23	4.87
PINELLAS COUNTY St. Petersburg Kennel Club, Inc	2,890,774.37	5.57
SARASOTA COUNTY Sarasota Kennel Club, Inc.	1,588,265.49	3.06
SEMINOLE COUNTY Florida Jai-Alai, Inc	29.93 32.92 61.55 2,018,724.40	3.89
VOLUSIA COUNTY Daytona Beach Kennel Club, Inc. \$1,535,9 Volusia Jai-Alai, Inc. 609,9		4.14
WASHINGTON COUNTY Washington County Kennel Club, Inc		.61
TOTAL FISCAL YEAR RECEIPTS	\$51,882,798.39	

Note: These figures do not include any Scholarship/Charity Day, or Breakage Trust Fund Amounts.

#### Ехнівіт "Н"

#### **OFFICERS AND DIRECTORS OF PERMIT HOLDERS**

#### Horse Tracks

### FLORIDA DOWNS AND TURF CLUB, INC. P. O. Box "E", Oldsmar, Florida 33557

#### Officers

WILLIAM H. MAY, President

BYRNE LITSCHGI, Secretary

President KENNETH C. PLATTNER, Vice-President Treasurer & Asst. Secretary MARIAN WOOFTER, Assistant Secretary VIRGINIA DUKE, Assistant Treasurer

Directors

WILLIAM H. MAY

MORTON L. ANNIS

BYRNE LITSCHGI

GULFSTREAM PARK RACING ASSOCIATION, INC. Hallandale, Florida 33009

#### Officers

JAMES DONN, JR., President FRANK J. PEPPER, JR., Vice-President ARTHUR I. APPLETON, Vice-President JACK BLAIR, Assistant Treasurer

Directors

ARTHUR I.	APPLETON
DAVED A.	CANEL
JAMES DON	N
JAMES DON	IN, IR.

M. E. CUNNINGHAM Fred C. Flipse Harry L. Freyn Maurice A. Hutcheson HARRISON EITELJORG FRANK J. PEPPER, JR. JACK BLAIR

HIALEAH RACE COURSE, INC. P. O. Box 158, Hialeah, Florida 33011

Officers

EUGENE MORI, President W. H. DONOVAN, Vice-President WILLIAM C. FISHER, Treasurer WILLIAM C. LANTAFF, Secretary

Directors

W. H. DONOVAN FRANK M. FOLSON THEODORE S. GARY Fred W. Hooper William C. Lantaff Charles P. Lykes Eugene E. Mori Eugene Mori Daniel F. Rice P. A. B. Widener

MIAMI BEACH JOCKEY CLUB, INC. 10122 N.W 7th Avenue, Miami, Florida 33150

Officers

WILLIAM L. MCKNIGHT, Chairman of Board

STEPHEN A. CALDER, President & Treasurer GARLAND M. BUDD, Secretary

Vice-President GARLAND M. BUDD, Secretary

Directors

GARLAND M. BUDD

STEPHEN A. CALDER WILLIAM L. MCKNIGHT STEFAN H. ZACHAR

STEPHAN H. ZACHAR,

#### TROPICAL PARK, INC. P. O. Box 7007, Miami, Florida 33155

Officers

SAUL SILBERMAN, President-Treasurer IRENE P. INGLE, Vice-President-Secretary

Directors

SAUL SILBERMAN IRENE P. INGLE

STANLEY JAMES SILBERMAN LILLIAN R. SILBERMAN

SEMINOLE PARK & FAIRGROUNDS, INC. P. O. Box 67, Casselberry, Florida 32707

Officers

LEWIS E. KELLER, Chairman of the Board ROBERT G. LEAVITT, Vice-President C. GARY SMITH, President RANDOLPH Y. MATHENY, Secretary JAMES DEVLIN, Treasurer

Directors

AMES DEVLIN LEWIS E. KELLER

Robert G. Leavitt John H. Leib RANDOLPH Y. MATHENY

C. GARY SMITH DR. DONALD WADE

Harness Track

#### TOURIST ATTRACTIONS, INC.

1800 S. W. 3 Street, Pompano Beach, Florida 33060

#### Officers

FREDERIC L. VAN LENNEP, President WILLIAM P. VAN BUREN, Treasurer MARY ANN TREES, Secretary WOODFORD LAWLIS, Vice-President

Directors

FREDERICK L. VAN LENNEP A. J. MUSSELMAN, JR.

PERRINE PALMER, JR. MARION E. SIBLEY

#### **Greyhound Tracks**

#### ASSOCIATED OUT-DOOR CLUBS, INC. P. O. Box 8096, Tampa, Florida 33604

#### Officers

WILLIAM H. JOHNSTON, SR., Chairman of the Board JOHN H. HATER, President JAMES PATTON, Vice-President R. J. HART, Secretary ROBERT E. HATER, Assistant Secretary HARRY J. HATTER, Treasurer

C. W. BIDWILL, JR., Assistant Treasurer

#### Directors

C. W. BIDWILL, JR. R. J. HART, SR.

JOHN H. HATER ROBERT E. HATER HARRY J. HATER, JR.

W. H. JOHNSTON, SR. JAMES PATTON

#### BISCAYNE KENNEL CLUB, INC. 817 Dade Federal Building, Miami, Florida 33131

#### Officers

JAMES C. KNIGHT, President CHARLES E. JORDON, Treasurer ELLEN K. WHITESIDE, Vice-President and Secretary CHARLES N. LEIGH, Vice-President

Directors

NANCY ADAMS JACK O. CLEVELAND CHARLES E. JORDON

CHARLES N. LEIGH

JAMES C. KNIGHT ROBERT M. MCDANALD ELLEN W. SPITZER ELLEN K. WHITESIDE

BONITA - FT. MYERS CORPORATION P. O. Box 250, Bonita Springs, Florida 33923

#### Officers

GEORGE E. ALLEN, President JOHN WALTMAN, Vice-President ROBERT F. TAYLOR, Secretary

Directors

GEORGE E. ALLEN

ROBERT F. TAYLOR

JOHN WALTMAN

DAYTONA BEACH KENNEL CLUB, INC. P. O. Box 2360, Daytona Beach, Florida 32015

Officers

JOHN G. MASONI, President and Treasurer MARVIN J. LARONCE, Secretary IOSEPH C. LOMBARDO, Vice-President F. D. LITTLEFIELD, Asst.-Secretary CARL J. LOMBARDO, 2nd Vice-President MOISE STEEG, JR., 3rd Vice-President J. M. JACOBS, Asst. Treasurer

#### Directors

JOHN G. MASONI CARL J. LOMBARDO JOSEPH C. LOMBARDO

JEREMY M. JACOBS MARVIN J. LARONGE

INVESTMENT CORPORATION OF SOUTH FLORIDA P. O. Box 2007, Hollywood, Florida 33022

#### Officers

MARION E. SIBLEY, President PERRINE PALMER, Asst. President and Asst. Treasurer THOMAS M. LYNCH, III, Vice-President KATHERINE B. SHERIDAN, Secretary

#### Directors

FREDERIC L. VAN LENNEP

MARION E. SIBLEY

PERRINE PALMER

### JACKSONVILLE KENNEL CLUB, INC. P. O. Box 1895 Jacksonville, Florida 32201

#### Officers

JAMES J. PATTON, President R. J. HART, SR., Secretary-Treasurer JOHN A. RUSH, Asst. Secretary-Treasurer

#### Directors

W. H. JOHNSTON, SR. JAMES J. PATTON DONALD W. HOWELL R. J. HART, Sr. Carl T. Hoffman W. H. Johnston, Jr. JOHN J. PATTON C. W. BIDWILL JOHN A. RUSH, SR.

#### JEFFERSON COUNTY KENNEL CLUB, INC. P. O. Box 400, Monticello, Florida 32344

#### Officers

STEVE ANDRIS, President and General Manager M. HOWARD WILLIAMS, Vice-President STUART SIMPSON, Second Vice-President ANDY ANDRIS, Secretary-Treasurer

#### Directors

ANDY ANDRIS STEVE ANDRIS FRED E. DEEB STUART SIMPSON W. C. HAWKINS M. HOWARD WILLIAMS

#### KEYS RACING ASSOCIATION, LTD. P. O. Box 2451, Key West, Florida 33040

#### General Partner

PENSACOLA GREYHOUND RACING, INC.

#### Limited Partners

GEORGE COURY

GEORGE KASTENBAUM

JOSEPH E. CARNEY, SR.

Officers

JOSEPH E. CARNEY, JR., President JAMES H. LOOK, Vice-President KENNETH FULGHUM, JR., Secretary DR. THOMAS F. CARNEY, Treasurer

Directors

DR. THOMAS F. CARNEY KENNETH FULGHUM, JR. JOSHUA J. SEGAL JOSEPH E. CARNEY, JR. JAMES H. LOOK

#### MIAMI BEACH KENNEL CLUB, INC.

33 South Collins Avenue, Miami Beach, Florida 33139

#### Officers

WILLIAM H. JOHNSTON, SR., Chairman of the Board JAMES PATTON, President FRANK R. ANDERSON, Vice-President CARL T. HOFFMAN, Asst. Secretary C. W. BIDWILL, JR., Treasurer WILLIAM H. JOHNSTON, JR., Secretary

#### Directors

30

William E. Gardner Wm. H. Johnston, Sr.	JAMES PATTON CARL T. HOFFMAN WILLIAM H. JOHNSTON, JR.	C. W. BIDWILL, JR. FRANK R. ANDERSON
--	---	---

#### ORANGE PARK KENNEL CLUB, INC. P. O. Box 1895, Jacksonville, Florida 32201

Officers

JAMES J. PATTON, President D. W. HOWELL, Secretary

JOHN A. RUSH, Vice-President WM. H. JOHNSTON, JR., Treasurer

Directors

D. W. HOWELL WM. H. JOHNSTON, JR. C. W. BIDWILL

# WM. H. JOHNSTON, SR. JAMES J. PATTON CARL T. HOFFMAN

JOHN J. PATTON JOHN A. RUSH R. J. HART, SR.

#### PALM BEACH KENNEL CLUB, INC. P. O. Box 790, West Palm Beach, Florida 33402

#### Officers

OHN E. BOGGIANO, President CHARLES J. LOMBARDO, Asst. Secretary ANGELO J. CASSARO, 1st Vice-Pres. & Sec. ANGELO J. CASSARO, 1st Vice-Pres. & Sec. JOHN G. MASONI, Treasurer JOSEPH C. LOMBARDO, 2nd Vice-Pres. CARL J. LOMBARDO, Asst. Treasurer

#### Directors

John E. Boggiano Joseph C. Lombardo

ANGELO CASSARO PHILLIP D. O'CONNELL

NORMA BOGGIANO **JOHN G. MASONI** 

PENSACOLA GREYHOUND RACING, INC. P.O. Box 803, Pensacola, Florida 32502

Officers

JOSEPH E. CARNEY, JR., President JAMES H. LOOK, Vice-President

DR. THOMAS F. CARNEY, Treasurer KENNETH FULGHUM, JR., Secretary

Directors

OSEPH E. CARNEY, JR. DR. THOMAS F. CARNEY

JAMES H. LOOK

KENNETH FULGHUM, JR. JOSHUA J. SEGAL

SANFORD-ORLANDO KENNEL CLUB, INC. Longwood, Florida 32750

Officers

MRS. KATHERINE M. NICHOLS, President JACK LEDOUX, Secretary MISS MARY M. KELLY, Vice-President and Treasurer MISS CATHERINE M. KELLY, Asst. Secretary

Directors

MRS. KATHERINE M. NICHOLS JERRY COLLINS MISS MARY M. KELLY

> SARASOTA KENNEL CLUB INC. 5400 Bradenton Road, Sarasota, Florida 33579

> > Officers

GUS V. WIDEN, President JACK G. COLLINS, Vice-President **JERRY COLLINS, Secretary-Treasurer** 

Directors

GUS V. WIDEN ELON C. ROBISON

LOLA COLLINS

JERRY COLLINS JACK G. COLLINS

#### ST. PETERSBURG KENNEL CLUB, INC. 10490 Gandy Boulevard, St. Petersburg, Florida 33702

#### Officers

OTTO L. WEAVER, President MRS. JOHN E. BROOKS, Vice-President A. D. WEAVER, Secretary-Treasurer

#### Directors

GLENN E. LOUGHRIDGE

JOYCE W. BROOKS PAUL A. LAUGHNER A. D. WEAVER OTTO L. WEAVER

#### WASHINGTON COUNTY KENNEL CLUB, INC. Ebro, Florida 32437

#### Officers

LUTHER F. HESS, President PAUL DERVAES, Vice-President and Treasurer SIDNEY SUMMERS, Secretary

Directors

LUTHER F. HESS PAUL DERVAES JOHN H. HATER SIDNEY SUMMERS DOROTHY STEVENS HARRY J. HATER, JR.

WEST FLAGLER ASSOCIATES, LTD. P. O. Box 35-460, Miami, Florida 33135

General Partners

ISADORE HECHT

FLORENCE HECHT SIDNEY LEFCOURT

DAVID HECHT

#### Jai - Alai

#### FLORIDA JAI-ALAI, INC. P. O. Box 107, Fern Park, Florida 32730

Officers

STEPHEN A. CALDER, President-Treasurer JOHN W. INDELLI, Vice-President R. B. WALL, JR., Secretary

#### Directors

STEPHEN A. CALDER RICHARD STABELL R. B. Wall, Jr. John A. Burton, IV ANDREW CARRAWAY JOHN W. INDELLI

THE FRONTON, INC.

1415 West 45 Street, West Palm Beach, Florida 33407

#### Officers

ARTHUR W. SILVESTER, President JAMES L. KIRKLAND, Secretary WILLIAM A. LORD, Vice-President-Treasurer

> Directors ARTHUR W. SILVESTER

AMES L. KIRKLAND

WILLIAM A. LORD

### GANDY OPERATING COMPANY, INC. P. O. Box 13485, Tampa, Florida 33609

#### Officers

FRANK J. KRAEMER, President BERNARD CHAUNCEY, Vice-President and Treasurer ROBERT T. KRAEMER, Secretary

#### Directors

FRANK J. KRAEMER Bernard Chauncey THOMAS C. KRAEMER BERNARD I. BINDER SAUL LEOPOLD Alexander S. Gordon Samuel Morris

### MIAMI JAI-ALAI, INC. 3500 N. W. 37 Avenue, Miami, Florida 33142

#### Officers

L. STANLEY BERENSON, President BENJAMIN A. TRUSTMAN, Secretary and Treasurer SAMUEL PINANSKI, Chairman of the Board and Vice-President

#### Directors

SAMUEL PINANSKI WILLIAM C. WORLEY L. STANLEY BERENSON REUBEN B. GRYZMISH BENJAMIN A. TRUSTMAN LOUIS S. WEINBERG

> MONRO OPERATING COMPANY, INC. P. O. Box 96, Dania, Florida 33004

#### Officers

CLARE M. MCANDREWS, President LEE M. WORLEY, Secretary E. E. BRACKEBUSH, Asst. Secretary

Directors

Clare M. McAndrews Wm. R. Dawes

# LEE M. WORLEY

H. L. MANUSHAW E. E. BRACKEBUSH

VOLUSIA JAI-ALAI, INC. P. O. Box 1468, Daytona Beach, Florida 30215

#### Officers

VANCE SCHWARTZ, President JERRY JACOBS, Secretary LAWRENCE JACOBS, Vice-President MAX JACOBS, Treasurer

VANCE SCHWARTZ

LAWRENCE JACOBS JERRY JACOBS 33

Directors

MAX JACOBS

### ASSOCIATED OUTDOOR CLUBS, INC.

### Dog Track - Tampa

101 Racing Days - Sept. 5, 1969 to Jan. 3, 1970, Incl. - 150 Performances

Pari-Mutuel Handle	\$32,679,555.00
Average Performance	217,863.70
Average Wager per Capita	56.01
(Based on Taxable Admissions)	
Total Paid Attendance	583,450
Average Paid Attendance per Performance	3,889
Net Commission = 17% of P-M Handle less \$170.00	
Track Allowance per Race	

### STATE REVENUE

3/17 of Net Commission (Counties)	927,826.65
2/17 of Net Commission (Old Age Assistance)	618,551.10
2/17 of Net Commission (Counties)	618,551.10
25% of Breaks (Counties)	35,308.06
75% of Breaks (Old Age Assistance)	105,926.32
Admission Tax (Counties)	62,808.43
\$	2,368,971.66
Occupational Licenses (Counties)	2,911.00
Kennel Names (Counties)	50.00
Total State Revenue	2,371,932.66

### TRACK REVENUE

1,752 Races @ \$170.00 Allowance per Race\$	297,840.00
10/17 of Net Commission	3,092,755.50
Total Track Revenue (10.37%)	3,390,595.50

#### MISCELLANEOUS

Distributed to Public from P-M Handle (82.56%)	\$26,982,796.27
Distributed to Public from Track for Minus Pool	560.63
Total Distributed to Public	\$26,983,356.90

Closed December 24, 1969 (evening)

## BISCAYNE KENNEL CLUB, INC.

### Dog Track - Miami

 52 Racing Days — Sept. 3, 1969 to Nov. 1, 1969, Incl. —
 69 Performances

 48 Racing Days — Jan. 2, 1970 to Mar. 3, 1970, Incl. —
 48 Performances

 100
 117

Pari-Mutuel Handle	\$48,006,474.00
Average Performance	410,311.74
Average Wager per Capita	71.31
(Based on Taxable Admissions)	
Total Paid Attendance	673,154
Average Paid Attendance per Performance	5,753
Net Commission = $17\%$ of P-M Handle less \$170.00	24122
Track Allowance ber Race	

### STATE REVENUE

3/17 of Net Commission (Counties)\$	1,398,584.22
2/17 of Net Commission (Old Age Assistance)	932,389.48
2/17 of Net Commission (Counties)	932,389.48
25% of Breaks (Counties)	55,344.73
75% of Breaks (Old Age Assistance)	166,035.37
Admission Tax (Counties)	77,051.30
\$	3,561,794.58
Occupational Licenses (Counties)	2,706.00
Kennel Names (Counties)	50.00
Total State Revenue	3,564,550.58

#### TRACK REVENUE

1,387 Races @ \$170.00 Allowance per Race	235,790.00
10/17 of Net Commission	4,661,947.40
Total Track Revenue (10.20%)	4,897,737.40

Distributed to Public from P-M Handle (82.53%)	\$39,623,993.32
Distributed to Public from Track for Minus Pool	134.88
Total Distributed to Public	\$39,624,128.20

## BONITA-FT. MYERS CORPORATION

### Dog Track - Bonita Springs

101 Racing Days - Dec. 26, 1969 to April 25, 1970, Incl. - 136 Performances

Pari-Mutuel Handle	\$10,155,078.00
Average Performance	74,669.69
Average Wager per Capita	50.60
(Based on Taxable Admissions)	
Total Paid Attendance	200,665
Average Paid Attendance per Performance	1,475
Net Commission = 17% of P-M Handle less \$170.00	
Track Allowance per Race	

## STATE REVENUE

3/17 of Net Commission (Counties)\$	256,712.34
2/17 of Net Commission (Old Age Assistance)	171,141.56
2/17 of Net Commission (Counties)	171,141.56
25% of Breaks (Counties)	10,580.97
75% of Breaks (Old Age Assistance)	31,744.78
Admission Tax (Counties)	21,092.83
\$	662,414.04
Occupational Licenses (Counties)	1,520.00
Total State Revenue	663,934.04

### TRACK REVENUE

1.598 Races @ \$170.00 Allowance per Race\$	271,660.00
10/17 of Net Commission	855,707.80
Total Track Revenue (11.10%)	1,127,367.80

Distributed to Public from P-M Handle (82.58%)\$	8,386,388.99
Distributed to Public from Track for Minus Pool	49.01
Total Distributed to Public	8,386,438.00

### DAYTONA BEACH KENNEL CLUB, INC.

### Dog Track - Daytona Beach

76 Racing Days — July 1, 1969 to Sept. 27, 1969, Incl. — 103 Performances 26 Racing Days — June 1, 1970 to June 30, 1970, Incl. — 35 Performances 102 138

Pari-Mutuel Handle	\$21,690,355.00
Average Performance	157,176.48
Average Wager per Capita	58.08
(Based on Taxable Admissions)	
Total Paid Attendance	373,439
Average Paid Attendance per Performance	2,706
Net Commission = 17% of P-M Handle less \$170.00	
Track Allowance ber Race	

### STATE REVENUE

3/17 of Net Commission (Counties)\$	602,110.65
2/17 of Net Commission (Old Age Assistance)	401,407.10
2/17 of Net Commission (Counties)	401,407.10
25% of Breaks (Counties)	21,312.16
75% of Breaks (Old Age Assistance)	63,938.66
Admission Tax (Counties)	41,952.15
\$	1,532,127.82
Occupational Licenses (Counties)	3,513.50
Kennel Names (Counties)	300.00
Total State Revenue	1,535,941.32

### TRACK REVENUE

1,620 Races @ \$170.00 Allowance per Race\$	275,400.00
10/17 of Net Commission	2,007,035.50
Total Track Revenue (10.52%)\$	2,282,435.50

Distributed to Public from P-M Handle (82.60%)	\$17,917,743.83
Distributed to Public from Track for Minus Pool	- 5.57
Total Distributed to Public	\$17,917,749.40

# INVESTMENT CORPORATION OF SOUTH FLORIDA, INC.

# Dog Track - Hollywood

101 Racing Days - Nov. 3, 1969 to March 3, 1970, Incl. - 113 Performances

Pari-Mutuel Handle	\$44,062,265.00
Average Performance	389,931.54
Average Wager per Capita	. 67.07
(Based on Taxable Admissions)	
Total Paid Attendance	656,899
Average Paid Attendance per Performance	5,813
Net Commission = 17% of P-M Handle less \$170.00	
Track Allowance ber Race	

### STATE REVENUE

3/17 of Net Commission (Counties)\$	1,281,547.95
2/17 of Net Commission (Old Age Assistance)	854,365.30
2/17 of Net Commission (Counties)	854,365.30
25% of Breaks (Counties)	48,084.62
75% of Breaks (Old Age Assitance)	144,255.40
Admission Tax (Counties)	75,456.10
5	3,258,074.67
Occupational Licenses (Counties)	3,409.25
Kennel Names (Counties)	200.00
Total State Revenue	3,261,683.92

### TRACK REVENUE

1,344 Races @ \$170.00 Allowance per Race\$	228,480.00
10/17 of Net Commission	4,271,826.50
Total Track Revenue (10.21%)	4,500,306.50

Distributed to Public from P-M Handle (82.56%)	\$36,379,339.93
Distributed to Public from Track for Minus Pool	160.07
Total Distributed to Public	\$36,379,500.00

### JACKSONVILLE KENNEL CLUB, INC.

### Dog Track - Jacksonville

102 Racing Days - Jan. 30, 1970 to May 30, 1970, Incl. - 120 Performances

Pari-Mutuel Handle	\$14,827,509.00
Average Performance	123,562.57
Average Wager per Capita	52.19
(Based on Taxable Admissions)	
Total Paid Attendance	284,104
Average Paid Attendance per Performance	2,367
Net Commission = 17% of P-M Handle less \$170.00	
Track Allowance Per Race	

### STATE REVENUE

3/17 of Net Commission (Counties)\$	402,165.27
2/17 of Net Commission (Old Age Assistance)	268,110.18
2/17 of Net Commission (Counties)	268,110.18
25% of Breaks (Counties)	13,894.59
75% of Breaks (Old Age Assistance)	41,685.46
Admission Tax (Counties)	28,410.40
\$	1,022,376.08
Occupational Licenses (Counties)	441.25
Total State Revenue	1,022,817.33

### TRACK REVENUE

1,422 Races @ \$170.00 Allowance per Race\$	241,740.00
10/17 of Net Commission	1,340,550.90
Total Track Revenue (10.67%)	1,582,290.90

Distributed to Public from P-M Handle (82.62%)	\$12,251,252.42
Distributed to Public from Track for Minus Pool	108.08
Total Distributed to Public	\$12,251,360.50

# JEFFERSON COUNTY KENNEL CLUB, INC.

# Dog Track - Monticello

47	Racing	Days - July 1, 1969 to Aug. 23, 1969, Incl	56	Performances
27	Racing	Days - Aug. 28, 1969 to Sept. 27, 1969, Incl	33	Performances
28	Racing	Days - May 29, 1970 to June 30, 1970, Incl	33	Performances
102			122	

Pari-Mutuel Handle	\$7,028,134.00
Average Performance	57,607.65
Average Wager per Capita	55.83
(Based on Taxable Admissions)	
Total Paid Attendance	125,873
Average Paid Attendance per Performance	1,031
Net Commission = 17% of P-M Handle less \$170.00	
Track Allowance Per Race	

### STATE REVENUE

3/17 of Net Commission (Counties)\$	167,464.02
2/17 of Net Commission (Old Age Assistance)	111,642.68
2/17 of Net Commission (Counties)	111,642.68
25% of Breaks (Counties)	8,069.62
75% of Breaks (Old Age Assistance)	24,209.92
Admission Tax (Counties)	13,171.58
\$	436,200.50
Occupational Licenses (Counties)	2,104.25
Kennel Names (Counties)	50.00
Total State Revenue	438,354.75

### TRACK REVENUE

	245,820.00
10/17 of Net Commission	558,213.40
Total Track Revenue (11.44%)\$	804,033.40

Distributed to Public from P-M Handle (82.54%)	\$5,801,071.68
Distributed to Public from Track for Minus Pool	120.52
Total Distributed to Public	\$5,801,192.20

# KEYS RACING ASSOCIATION, LTD.

### Dog Track - Key West

91 Racing Days - Dec. 26, 1969 to April 15, 1970, Incl. - 91 Performances

Pari-Mutuel Handle	\$1.9	71,391.00
Average Performance		21,663.63
Average Wager per Capita		47.29
(Based on Taxable Admissions)		
Total Paid Attendance		41,682
Average Paid Attendance per Performance	é.	458
Net Commission = 17% of P-M Handle less \$170.00		
Track Allowance Per Race		

### STATE REVENUE

3/17 of Net Commission (Counties)\$	19,705.95
2/17 of Net Commission (Old Age Assistance)	13,137.30
2/17 of Net Commission (Counties)	7,177.30
25% of Breaks (Counties)	2,577.84
75% of Breaks (Old Age Assistance)	7,734.47
Admission Tax (Counties)	4,265.94
\$	54,598.80
Occupational Licenses (Counties)	796.75
Kennel Names (Counties)	100.00
Total State Revenue	55,495.55

### TRACK REVENUE

276 Races @ \$170.00 Allowance per Race\$	46,920.00
10/17 of Net Commission\$	248,195.92
Total Track Revenue (14.96%)	295,115.92

#### MISCELLANEOUS

Distributed to Public from P-M Handle (82.47%)	\$1,625,942.22
Distributed to Public from Track for Minus Pool	
Total Distributed to Public	\$1,625,949.90

Closed January 14, 1970

### MIAMI BEACH KENNEL CLUB, INC.

# Dog Track - Miami Beach

52 Racing Days - March 4, 1970 to May 2, 1970, Incl. - 60 Performances

Pari-Mutuel Handle	\$18,333,580.00
Average Performance	305,559.66
Average Wager per Capita	61.55
(Based on Taxable Admissions)	
Total Paid Attendance	297,845
Average Paid Attendance per Performance	
Net Commission = 17% of P-M Handle less \$170.00	
Track Allowance Per Race	

### STATE REVENUE

3/17 of Net Commission (Counties)\$	528,647.40
2/17 of Net Commission (Old Age Assistance)	352,431.60
2/17 of Net Commission (Counties)	352,431.60
25% of Breaks (Counties)	20,020.45
75% of Breaks (Old Age Assistance)	60,061.87
Admission Tax (Counties)	33,662.06
\$	1,347,254.98
Occupational Licenses (Counties)	1,047.00
Total State Revenue	1,348,301.98

### TRACK REVENUE

712 Races @ \$170.00 Allowance per Race\$	121,040.00
10/17 of Net Commission	1,762,158.00
Total Track Revenue (10.27%)	1,883,198.00

Distributed to Public from P-M Handle (82.56%)	\$15,136,789.08
Distributed to Public from Track for Minus Pool	10.12
Total Distributed to Public	\$15,136,799.20

# ORANGE PARK KENNEL CLUB, INC.

### Dog Track - Orange Park

100 Racing Days - Sept. 29, 1969 to Jan. 27, 1970, Incl. - 117 Performances

Pari-Mutuel Handle	\$11,811,195.00
Average Performance	100,950.38
Average Wager per Capita	. 56.80
(Based on Taxable Admissions)	
Total Paid Allowance	207,932
Average Paid Attendance per Performance	1,777
Net Commission = 17% of P-M Handle less \$170.00	
Track Allowance Per Race	

### STATE REVENUE

3/17 of Net Commission (Counties) \$	312,725.85
2/17 of Net Commission (Old Age Assistance)	208,483.90
2/17 of Net Commission (Counties)	208,483.90
25% of Breaks (Counties)	12,547.67
75% of Breaks (Old Age Assistance)	37,644.83
Admission Tax (Counties)	20,693.20
\$	800,579.35
Occupational Licenses (Counties)	1,341.50
Total State Revenue	801,920.85

### TRACK REVENUE

1,387 Races @ \$170.00 Allowance per Race\$	235,790.00
10/17 of Net Commission	1,042,419.50
Total Track Revenue (10.82%)	1,278,209.50

#### MISCELLANEOUS

Distributed to Public from P-M Handle (82.57%)\$	9,753,099.35
Distributed to Public from Track for Minus Pool	32.35
Total Distributed to Public\$	9,753,131.70

Closed December 23, 24, 1969

### PALM BEACH KENNEL CLUB, INC.

### Dog Track - West Palm Beach

105 Racing Days - Jan. 9, 1970 to May 16, 1970, Incl. - 124 Performances

Pari-Mutuel Handle	27,776,598.00
Average Performance	224,004.82
Average Wager per Capita	56.16
(Based on Taxable Admissions)	
Total Paid Attendance	494,548
Average Paid Attendance per Performance	3,988
Net Commission = 17% of P-M Handle less \$170.00	
Track Allowance Per Race	

#### STATE REVENUE

3/17 of Net Commission (Counties)	5 789,257.94
2/17 of Net Commission (Old Age Assistance)	526,171.96
2/17 of Net Commission (Counties)	526,171.96
25% of Breaks (Counties)	28,553.00
75% of Breaks (Old Age Assistance)	85,660.72
Admission Tax (Counties)	52,534.09
5	2,008,349.67
Occupational Licenses (Counties)	3,454.27
Total State Revenue	5 2,011,803.94

#### TRACK REVENUE

1,468 Races @ \$170.00 Allowance per Race\$	249,560.00
10/17 of Net Commission	2,630,859.80
Total Track Revenue (10.36%)	2,880,419.80

#### MISCELLANEOUS

Distributed to Public from P-M Handle (82.58%)	\$22,940,362.62
Distributed to Public from Track for Minus Pool	436.18
Total Distributed to Public	\$22,940,798.80

Closed March 27, 1970

### PENSACOLA GREYHOUND RACING, INC.

### Dog Track - Pensacola

 50 Racing Days — July 1, 1969 to Sept. 8, 1969, Incl. — 75 Performances

 16 Racing Days — Sept. 9, 1969 to Sept. 30, 1969, Incl. — 23 Performances

 39 Racing Days — May 1, 1970 to June 30, 1970, Incl. — 57 Performances

 105

Pari-Mutuel Handle	\$11,333,871.00
Average Performance	73,121.74
Average Wager per Capita	55.89
(Based on Taxable Admissions)	
Total Paid Attendance	202,753
Average Paid Attendance per Performance	1,308
Net Commission = 17% of P-M Handle less \$170.00	
Track Allowance Per Race	

#### STATE REVENUE

3/17 of Net Commission (Counties)\$	286,794.39
2/17 of Net Commission (Old Age Assistance)	191,196.26
2/17 of Net Commission (Counties)	191,116.26
25% of Breaks (Counties)	13,460.64
75% of Breaks (Old Age Assistance)	40,384.16
Admission Tax (Counties)	24,590.17
\$	747,541.88
Occupational Licenses (Counties)	3,519.75
Kennel Names (Counties)	150.00
Total State Revenue	751,211.63

#### TRACK REVENUE

1,758 Races @ \$170.00 Allowance per Race \$	298,860.00
10/17 of Net Commission	958,791.16
Total Track Revenue (11.09%)	1,257,651.16

#### MISCELLANEOUS

Distributed to Public from P-M Handle (82.52%)	9,353,268.13
Distributed to Public from Track for Minus Pool	133.97
Total Distributed to Public	9,353,402.10

Closed May 26, 1970; June 3, 1970. All Thursdays except August 28, 1969.

### ST. PETERSBURG KENNEL CLUB, INC.

### Dog Track - St. Petersburg

101 Racing Days - January 5, 1970 to May 6, 1970, Incl. - 146 Performances

Pari-Mutuel Handle	\$39,445,157.00
Average Performance	270,172.30
Average Wager per Capita	55.25
(Based on Taxable Admissions)	
Total Paid Attendance	713,860
Average Paid Attendance per Performance	4,889
Net Commission = 17% of P-M Handle less \$170.00	
Track Allowance Per Race	

#### STATE REVENUE

3/17 of Net Commission (Counties)\$	1,132,144.71
2/17 of Net Commission (Old Age Assistance)	754,763.14
2/17 of Net Commission (Counties)	754,763.14
25% of Breaks (Counties)	41,810.64
75% of Breaks (Old Age Assistance)	125,433.88
Admission Tax (Counties)	79,477.36
\$	2,888,392.87
Occupational Licenses (Counties)	2,381.50
Total State Revenue	2,890,774.37

### TRACK REVENUE

1,707 Races @ \$170.00 Allowance per Race\$	290,190.00
10/17 of Net Commission	3,773,815.70
Total Track Revenue (10.30%)	4,064,005.70

#### MISCELLANEOUS

Distributed to Public from P-M Handle (82.57%)	\$32,572,235.79
Distributed to Public from Track for Minus Pool	
Total Distributed to Public	\$32,572,276.20

Closed March 27, 1970

### SANFORD - ORLANDO KENNEL CLUB, INC.

## Dog Track - Longwood

105 Racing Days - Dec. 12, 1969 to April 18, 1970 Incl. - 155 Performances

Pari-Mutuel Handle	\$19,576,550.00
Average Performance	126,300.32
Average Wager per Capita	64.36
(Based on Taxable Admissions)	
Total Paid Attendance	304,171
Average Paid Attendance per Performance	1,962
Net Commission = $17\%$ of P-M Handle less \$170.00	
Track Allowance per Race	

### STATE REVENUE

3/17 of Net Commission (Counties)\$	533,026.50
2/17 of Net Commission (Old Age Assistance)	355,351.00
2/17 of Net Commission (Counties)	355,351.00
25% of Breaks (Counties)	19,648.09
75% of Breaks (Old Age Assistance)	58,946.71
Admission Tax (Counties)	32,978.62
\$	1,355,301.92
Occupational Licenses (Counties)	2,131.00
Kennel Names (Counties)	200.00
Total State Revenue	1,357,632.92

### TRACK REVENUE

1,809 Races @ \$170.00 Allowance per Race\$	307,530.00
10/17 of Net Commission	1,776,755.00
Total Track Revenue (10.64%)	2,084,285.00

#### MISCELLANEOUS

Distributed to Public fr	rom P-M Handle (82.59%)	\$16,169,941.70
Distributed to Public fr	rom Track for Minus Pool	292.00
Total Distributed to Pul	blic	\$16,170,233.70

Closed December 24, 1969

# SARASOTA KENNEL CLUB, INC.

### Dog Track - Sarasota

57 Racing Days — July 1, 1969 to Sept. 4, 1969, Incl. — 87 Performances <u>44</u> Racing Days — May 7, 1970 to June 30, 1970, Incl. — 67 Performances <u>154</u>

Pari-Mutuel Handle	\$22,561,361.00
Average Performance	146,502.34
Average Wager per Capita	58.79
(Based on Taxable Admissions)	
Total Paid Attendance	383,733
Average Paid Attendance per Performance	2,491
Net Commission = 17% of P-M Handle less \$170.00	
Track Allowance ber Race	

#### STATE REVENUE

3/17 of Net Commission (Counties)\$	624,010.83
2/17 of Net Commission (Old Age Assistance)	416,007.22
2/17 of Net Commission (Counties)	416,007.22
25% of Breaks (Counties)	21,914.15
75% of Breaks (Old Age Assistance)	65,744.75
Admission Tax (Counties)	40,672.32
5	1,584,356.49
Occupational Licenses (Counties)	3,709.00
Kennel Names (Counties)	200.00
Total State Revenue	1,588,265.49

#### TRACK REVENUE

1,761 Races @ \$170.00 Allowance per Race\$	299,370.00
10/17 of Net Commission	2,080,036.10
Total Track Revenue (10.54%)	2,379,406.10

Distributed to Public from (P-M Handle (82.61%)	\$18,638,270.73
Distributed to Public from Track for Minus Pool	
Total Distributed to Public	\$18,638,384.90

### WASHINGTON COUNTY KENNEL CLUB, INC.

### Dog Track - Ebro

58 Racing Days — July 1, 1969 to Sept. 6, 1969, Incl. — 71 Performances 42 Racing Days — May 7, 1970 to June 30, 1970, Incl. — 50 Performances 100 121

Pari-Mutuel Handle	\$5,288,753.00
Average Performance	43,708.70
Average Wager per Capita	42.05
(Based on Taxable Admissions)	
Total Paid Attendance	125,752
Average Paid Atendance per Performance	1,039
Net Commission = 17% of P-M Handle less \$170.00	
Track Allowance per Race	

#### STATE REVENUE

3/17 of Net Commission (Counties)\$	115,591.26
2/17 of Net Commission (Old Age Assistance)	77,060.84
2/17 of Net Commission (Counties)	76,940.84
25% of Breaks (Counties)	7,457.06
75% of Breaks (Old Age Assistance)	22,372.96
Admission Tax (Counties)	12,921.70
\$	312,344.66
Occupational Licenses (Counties)	2,139.00
Kennel Names (Counties)	150.00
Total State Revenue\$	314,633.66

### TRACK REVENUE

10 Races @ Less Than \$170.00 Allowance\$	1,394.85
17 Races on Sliding Scale Rate	5,566.02
1,399 Races @ \$170.00 Allowance per Race	237,830.00
10/17 of Net Commission	384,704.20
Total Track Revenue (11.90%)	629,495.07

#### MISCELLANEOUS

Distributed to Public from P-M Handle (82.43%)	\$4,359,834.97
Distributed to Public from Track for Minus Pool	13.43
Total Distributed to Public	\$4,359,848.40

Closed June 2, 1970

### WEST FLAGLER ASSOCIATES, LTD.

### Dog Track — Miami

 51 Racing Days — July 1, 1969 to Sept. 2, 1969, Incl. — 71 Performances

 50 Racing Days — May 4, 1970 to June 30, 1970, Incl. — 71 Performances

 101

Pari-Mutuel Handle	\$62,635,026.00
Average Performance	441,091.73
Average Wager per Capita	◎ 62.69
(Based on Taxable Admissions)	
Total Paid Attendance	999,089
Average Paid Attendance per Performance	7,035
Net Commission = 17% of P-M Handle less \$170.00	)
Track Allowance per Race	

#### STATE REVENUE

3/17 of Net Commission (Counties)\$	1,829,160.78
2/17 of Net Commission (Old Age Assistance)	1,219,440.52
2/17 of Net Commission (Counties)	1,219,440.52
25% of Breaks (Counties)	68,564.68
75% of Breaks (Old Age Assistance) Admission Tax (Counties)	205,696.12 110,271.71
\$	4,652,574.33
Occupational Licenses (Counties)	5,874.25
Kennel Names (Counties)	250.00
Total State Revenue	4,658,698.58

#### TRACK REVENUE

1,663 Races @ \$170.00 Allowance per Race \$	282,710.00
10/17 of Net Commission	6,097,202.60
Total Track Revenue (10.18%)	6,379,912.60

Distributed to Public from P-M Handle (82.56%)	\$51,712,810.78
Distributed to Public from Track for Minus Pool	2,031.92
Total Distributed to Public	\$51,714,842.70

### FLORIDA JAI-ALAI, INC.

### Jai-Alai - Fern Park

Pari-Mutuel Handle	\$9	,307,200.00
Average Performance		60,046.45
Average Wager per Capita		40.72
(Based on Taxable Admissions)		
Total Paid Attendance		228,555
Average Paid Attendance per Performance		1,474
STATE REVENUE		
3% of P-M Handle (Counties)	\$	279,216.00
2% of P-M Handle (Old Age Assistance)		186,144.00
50% of Breaks (Old Age Assistance)		13,030.14
Admission Tax (Counties)		25,093.79
	\$	503,483.93
Occupational Licenses (Counties)		746.00
Total State Revenue		504,229.93

### FRONTON REVENUE

12% of P-M Handle	\$1,116,864.00
50% of Breaks	13,029.46
Total Fronton Revenue (12.13%)	\$1,129,893.46

#### MISCELLANEOUS

Total Distributed to Public from P-M Handle (82.72%) ......\$7,698,916.40

Closed December 2, 9, 15, 16, 22, 23, 24, 25, 29, 30, 1969

### THE FRONTON, INC.

### Jai-Alai - West Palm Beach

105 Playing Days-Nov. 14, 1969 to Mar. 21, 1970, Incl.-125 Performances

Pari-Mutuel Handle\$	9,343,292.00
Average Performance	74,746.33
Average Wager per Capita	36.99
(Based on Taxable Admissions)	
Total Paid Attendance	252,542
Average Paid Attendance per Performance	2,020

### STATE REVENUE

3% of P-M Handle (Counties)\$	280,298.76
2% of P-M Handle (Old Age Assistance)	186,865.84
50% of Breaks (Old Age Assistance)	13,482.03
Admission Tax (Counties)	30,431.41
\$	511,078.04
Occupational Licenses (Counties)	1,287.25
Total State Revenue\$	512,365.29

### FRONTON REVENUE

12% of P-M Handle	\$1,121,195.04
50% of Breaks	13,477.79
Total Fronton Revenue (12.14%)	\$1,134,672.83

#### MISCELLANEOUS

Distributed to Public from	P-M Handle (82.71%)	\$7,727,972.54
Distributed to Public from	Fronton for Minus Pool	
Total Distributed to Public		\$7,727,976.10

Closed December 24, 1969

# GANDY OPERATING CO., INC.

### Jai-Alai — Tampa

105 Playing Days - Dec. 26, 1969 to May 4, 1970 - 13	32 Performances
Pari-Mutuel Handle	\$10,256,399.00
Average Performance	77,699.99
Average Wager per Capita	34.70
(Based on Taxable Admissions)	
Total Paid Attendance	295,492
Average Paid Attendance per Performance	2,238
STATE REVENUE	
3% of P-M Handle (Counties)	\$ 307,691.97
2% of P-M Handle (Old Age Assistance)	205,127.98
50% of Breaks (Old Age Assistance)	13,878.70
Admission Tax (Counties)	
	\$ 559.044.16

Occupational Licenses (	(Counties)	1,159.00
Total State Revenue		\$ 560,203.16

### FRONTON REVENUE

12% of P-M Handle \$	1,230,767.88
50% of Breaks	13,877.97
Total Fronton Revenue (12.13%)	1,244,645.85

### MISCELLANEOUS

Total Distributed	to Public	from P-M Handle	: (82.72%)	\$ 8,485,054.50
-------------------	-----------	-----------------	------------	-----------------

Closed March 27, 1970

### MIAMI JAI-ALAI, INC.

### Jai-Alai — Miami

105 Playing Days - Dec. 25, 1969 to May 2, 1970, Incl. - 105 Performances

Pari-Mutuel Handle	29,935,430.00
Average Performance	285,099.33
Average Wager per Capita	42.28
(Based on Taxable Admissions)	
Total Paid Attendance	707,957
Average Paid Attendance per Performance	6,742

### STATE REVENUE

3% of P-M Handle (Counties)	898,062.90
2% of P-M Handle (Old Age Assistance)	598,708.60
50% of Breaks (Old Age Assistance)	35,995.12
Admission Tax (Counties)	100,913.31
\$	1,633,679.93
Occupational Licenses (Counties)	2,653.50
Total State Revenue	1,636,333.43

# FRONTON REVENUE

12% of P-M Handle\$	3,592,251.60
50% of Breaks	35,994.65
Total Fronton Revenue (12.12%)	3,628,246.25

### MISCELLANEOUS

Total Distributed to Public from P-M Handle (82.75%) \_\_\_\_\_\$24,774,417.10

# MONRO OPERATING COMPANY, INC.

.

# Jai-Alai — Dania

105 Playing Days-Dec. 11, 1969 to April 17, 1970, Incl.-105 Performances

Pari-Mutuel Handle \$	16,708,541.00
Average Performance	159,128.96
Average Wager per Capita	35.06
(Based on Taxable Admissions)	
Total Paid Attendance	476,552
Average Paid Attendance per Performance	4 538

### STATE REVENUE

501,256.23
334,170.82
28,669.38
83,673.49
947,769.92
2,187.50
949,957.42

### FRONTON REVENUE

12% of P-M Handle\$	2,005,024.92
50% of Breaks	28,660.03
Total Fronton Revenue (12.17%)	2,033,684.95

Distributed to Public from	P-M Handle (82.65%)	\$13,810,759.62
Distributed to Public from	Fronton for Minus Pool	
Total Distributed to Public		\$13,810,768.50

### VOLUSIA JAI-ALAI, INC.

### Jai-Alai - Daytona Beach

 54 Playing Days — July 1, 1969 to Sept. 1, 1969, Incl. — 74 Performances

 79 Playing Days — Mar. 27, 1970 to June 30, 1970, Incl. — 113 Performances

 133

Pari-Mutuel Handle\$1	1,289,128.00
Average Performance	60,369.66
Average Wager per Capita	39.52
(Based on Taxable Admissions)	
Total Paid Attendance	285,601
Average Paid Attendance per Performance	1,527

#### STATE REVENUE

3% of P-M Handle (Counties) \$	338,673.84
2% of P-M Handle (Old Age Assistance)	225,782.56
50% of Breaks (Old Age Assistance)	14,522.04
Admission Tax (Counties)	29,541.16
\$	608,519.60
Occupational Licenses (Counties)	1,476.25
Total State Revenue\$	609,995.85

#### FRONTON REVENUE

12% of P-M Handle\$	1,354,695.36
50% of Breaks	14,518.92
Total Fronton Revenue (12.12%)	1,369,214.28

Distributed to Public from P-M Handle (82.74%)\$	9,340,935.28
Distributed to Public from Fronton for Minus Pool	2.12
Total Distributed to Public\$	9,340,937.40

# TOURIST ATTRACTIONS, INC.

### Harness Track - Pompano Beach

90 Racing Days - Dec. 19, 1969 to April 11, 1970, Incl. - 90 Performances

Pari-Mutuel Handle	15,758,889.00
Average Performance	175,098.76
Average Wager per Capita	56.55
(Based on Taxable Admissions)	
Total Paid Attendance	278,667
Average Paid Attendance per Performance	3,096

### STATE REVENUE

3% of Net Commission (Counties)\$	472,766.67
2% of Net Commission (Old Age Assistance)	315,177.78
2% of Net Commission (Counties)	315,177.78
50% of Breaks (Old Age Assistance)	82,810.23
Admission Tax (Counties)	58,222.10
\$	1,244,154.56
Occupational Licenses (Counties)	19,536.25
Stable Names (Counties)	1,900.00
Total State Revenue	1,265,590.81

### TRACK REVENUE

10% of P-M Handle	10%	of P-M	Handle		\$	1,575,888.9	0
-------------------	-----	--------	--------	--	----	-------------	---

#### MISCELLANEOUS

Distributed to Public from P-M Handle (81.94%)	\$12	2,914,257.83
Distributed to Public from Track for Minus Pool		922.47
Total Distributed to Public	\$12	2,915,180.30
Florida Harness Promotion Trust Fund	\$	82,809.81

Closed December 22, 23, 24, 25, 1969; January 1, 1970

### FLORIDA DOWNS AND TURF CLUB, INC.

5

### Horse Track - Oldsmar

50 Racing Days - Jan. 9, 1970 to March 28, 1970, Incl. - 50 Performences

Pari-Mutuel Handle	\$9,251,436.00
Average Daily Handle	185,028.72
Average Wager per Capita	76.85
(Based on Taxable Admissions)	
Total Paid Attendance	120,371
Average Daily Paid Attendance	2,407

#### STATE REVENUE

3% of P-M Handle (Flat Rate of \$3,750.00 per Day) (Counties) \$	187,500.00
5% of P-M Handle (Flat Rate of \$1,250.00 per Day)	107,900.00
(Old Age Assistance)	62,500.00
Admission Tax (Counties)	22,840.06
\$	272,840.06
Occupational Licenses (Counties)	10,868.00
Stable Names (Counties)	950.00
Total State Revenue\$	284,658.06

### TRACK REVENUE

Track	Share	of	P-M	Handle	after	Flat	Rate	to	State	is	De-	
	ducted	d (	13.29	%)								\$1,230,229.76

#### MISCELLANEOUS

Distributed to Public from P-M Handle (82.85%) ......\$7,664,825.40

Closed Wednesdays; and March 27, 1970

### GULFSTREAM PARK RACING ASSOCIATION, INC.

### Horse Track - Hallandale

40 Racing Days - March 4, 1970 to April 18, 1970, Incl. - 40 Performances

Pari-Mutuel Handle	\$60,665,432.00
Average Daily Handle	1,516,635.80
Average Wager per Capita	140.08
(Based on Taxable Admissions)	
Total Paid Attendance	433,051
Average Daily Paid Attendance	10,826

### STATE REVENUE

3% of P-M Handle (Counties)\$	1,819,962.96
41/2% of P-M Handle (Old Age Assistance)	2,729,944.55
100% of Breaks (Old Age Assistance)	539,741.38
Admission Tax (Counties)	145,077.63
\$	5,234,726.52
Occupational Licenses (Counties)	5,374.25
Stable Names (Counties)	700.00
Total State Revenue	5,240,800.77

### TRACK REVENUE

41/2% of P-M Handle	\$	2,729,944.33
---------------------	----	--------------

4% of P-M Handle Distributed for Purses	\$ 2,426,617.28
Distributed to Public from P-M Handle (83.11%)	\$50,419,221.50

# HIALEAH RACE COURSE, INC.

### Horse Track - Hialeah

40 Racing Days-January 16, 1970 to March 3, 1970, Incl.-40 Performances

Pari-Mutuel Handle	\$80,490,345.00
Average Daily Handle	2,012,258.62
Average Wager per Capita	145.82
(Based on Taxable Admissions)	
Total Paid Attendance	551,972
Average Daily Paid Attendance	13,799

# STATE REVENUE

3% of P-M Handle (Counties)\$	2,414,710.35
41/2% of P-M Handle (Old Age Assistance)	3,622,065.62
100% of Breaks (Old Age Assistance)	695,305.10
Admission Tax (Counties)	189,342.05
\$	6,921,423.12
Occupational Licenses (Counties)	10,997.04
Stable Names (Counties)	2,850.00
Total State Revenue	6,935,270.16

### TRACK REVENUE

41/2% of P-M Handle	\$ 3,622,065.43
---------------------	-----------------

4% of P-M Handle Distributed	for Purses	\$ 3,219,613.80
Distributed to Public from P-M	Handle (83.13%)	\$66,916,584.70

# MIAMI BEACH JOCKEY CLUB, INC.

### Horse Track - Coral Gables

36 Racing Days - May 6, 1970 to June 29, 1970, Incl. - 36 Performances

Pari-Mutuel Handle	\$12,309,241.00
Average Daily Handle	341,923.36
Average Wager per Capita	108.15
(Based on Taxable Admissions)	
Total Paid Attendance	113,811
Average Daily Paid Attendance	3.161

### STATE REVENUE

5% of P-M Handle (Counties)\$	615,462.05
50% of Breaks (Old Age Assistance)	60,083.84
Admission Tax (Counties)	22,612.27
\$	698,158.16
Occupational Licenses (Counties)	3,292.59
Stable Names (Counties)	650.00
Total State Revenue	702,100.75

#### TRACK REVENUE

11% of P-M Handle	\$ 1,354,016.51
-------------------	-----------------

#### MISCELLANEOUS

Distributed to Public from P-M Handle (83.02%)	\$10	,219,594.81
Distributed to Public from Track for Minus Pool		196.44
Total Distributed to Public	\$10	,219,791.25
Fla. Horse Racing Promotion Trust Fund	\$	60,083.79

Closed All Tuesdays

### SEMINOLE PARK AND FAIRGROUNDS, INC.

### Horse Track - Casselberry

54 Racing Days - April 20, 1970 to June 27, 1970, Incl. - 54 Performances

Pari-Mutuel Handle	\$3,408,490.00
Average Daily Handle	63,120.18
Average Wager per Capita	62.47
(Based on Taxable Admissions)	
Total Paid Attendance	54,562
Average Daily Paid Attendance	1,010

### STATE REVENUE

Daily License Fee Based on P-M Handle (Counties)\$ Daily License Fee Based on P-M Handle	72,750.00
(Old Age Assistance)	24,250.00
100% of Breaks (Old Age Assistance)	43,632.20
Admission Tax (Counties)	10,289.60
\$	150,921.80
Occupational Licenses (Counties)	5,839.75
Stable Names (Counties)	100.00
Total State Revenue\$	156,861.55

### TRACK REVENUE

Track Share of P-M Ha	dle after License Fee	to State is	
Deducted (13.15%)	***************************************	\$	448,358.40

### MISCELLANEOUS

Distributed to Public from	P-M Handle (82.71%)	\$2,819,499.40
Distributed to Public from	Track for Minus Pool .	
Total Distributed to Public		\$2,819,501.00

Closed June 1, 15, 16, 22, 23, 25, 1970

# TROPICAL PARK, INC.

### Horse Track - Coral Gables

40 Racing Days - Dec. 1, 1969 to Jan. 15, 1970, Incl 40	Performances
Pari-Mutuel Handle \$	44,338,163.00
Average Daily Handle	1,108,454.07
Average Wager per Capita	165.51
(Based on Taxable Admissions)	
Total Paid Attendance	267,880
Average Daily Paid Attendance	6,697

### STATE REVENUE

3% of P-M Handle (Counties)\$	1,330,144.89
41/2% of P-M Handle (Old Age Assistance)	1,995,217.46
100% of Breaks (Old Age Assistance)	409,167.12
Admission Tax (Counties)	93,192.55
\$	3,827,722.02
Occupational Licenses (Counties)	40,369.25
Stable Names (Counties)	9,550.00
Total State Revenue	3,877,641.27
TRACK REVENUE	
41/2% of P-M Handle\$	1,995,217.21

# MISCELLANEOUS

4% of P-M Handle Distributed for Purse	es\$ 1,773,526.52
Distributed to Public from P-M Handle	(83.07%) \$36,834,889.80

Closed November 18, 1969

